

Credit Card Transaction Report

Card_Category

All

IncomeGroup

All

Gender

All

Week_Start_Date

All

Revenue

57M

Total Interest

7.98M

Transection
Amount

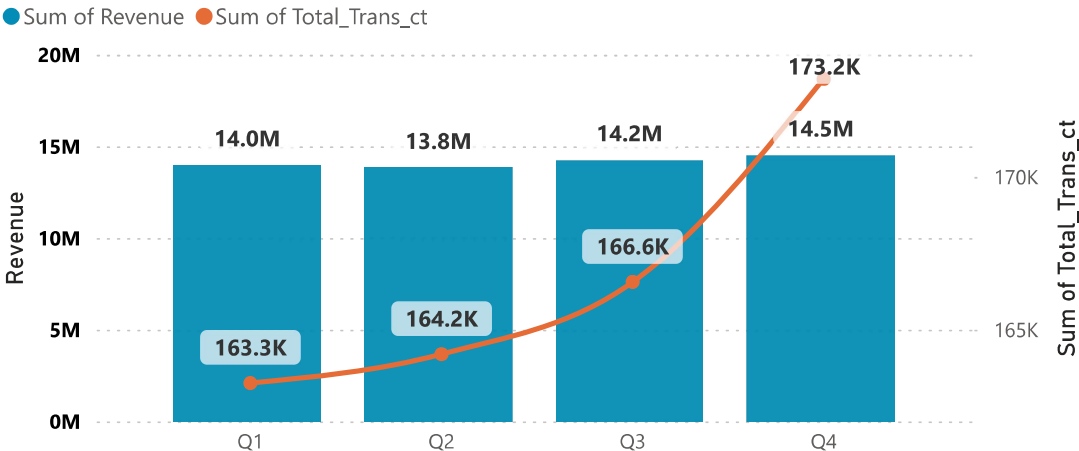
46M

Transection
Count

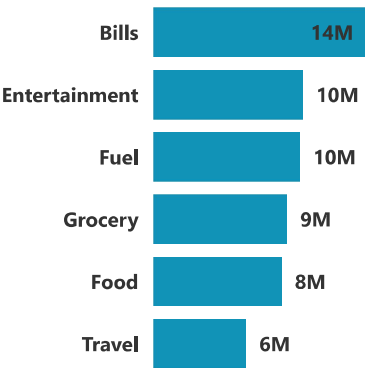
667K

Card_Category	Sum of Revenue	Sum of Total_Trans_Amt	Sum of Interest_Earned
Platinum	1135608	953314	161,629.05
Gold	2533682	2091362	384,755.16
Silver	5659109	4647596	821,922.98
Blue	47188612	37840749	6,614,172.62
Total	56517011	45533021	7,982,479.81

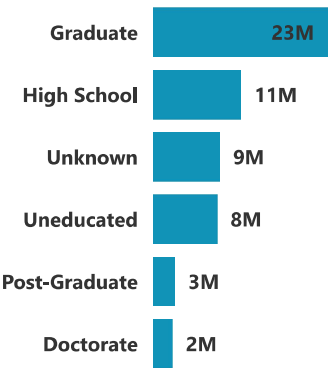
QTR Revenue and total transection count



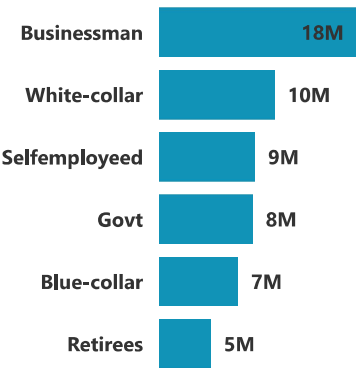
Revenue by Expenditure type



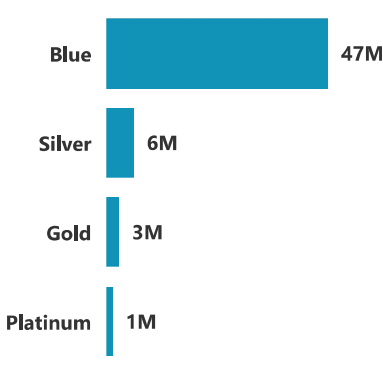
Revenue by Education level



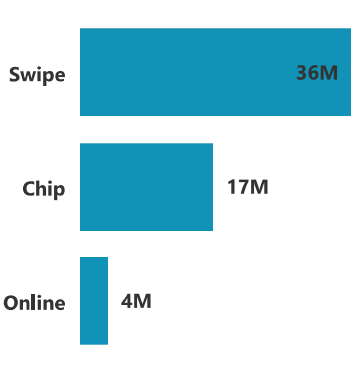
Revenue by Customer job



Revenue by Card category



Revenue by use chip



Credit Card Customer Report

Revenue

57M

Total Interest

7.98M

Income

588M

CCS

3.19

M

31M

F

26M

IncomeGroup

All

Gender

All

Week_Start_Date

All

Marital_Status

All

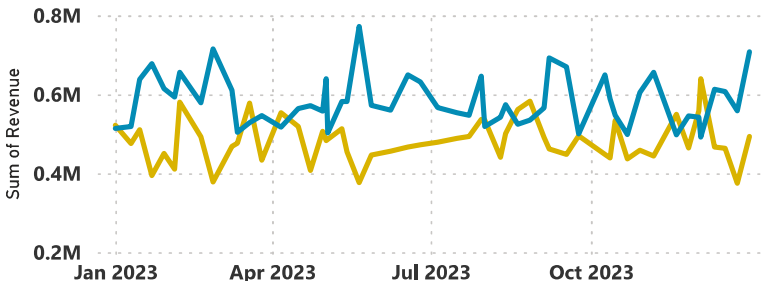
state

All

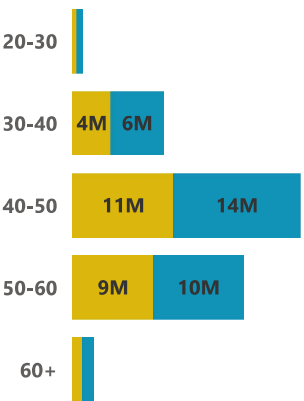
Education_Level

All

Revenue by week

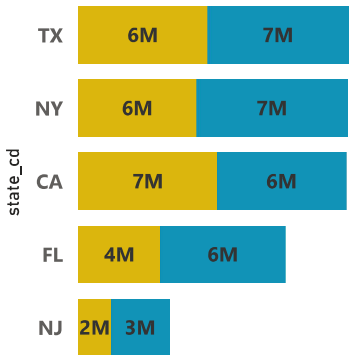


Revenue by Age Group

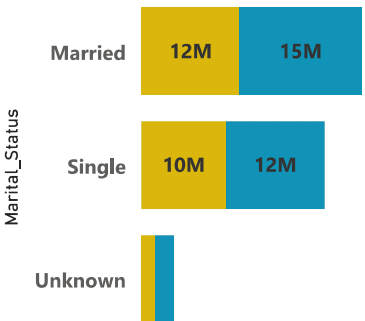


Customer_Job	Sum of Revenue	Sum of Interest_Earned	Sum of Income
Blue-collar	7040606	967,751.42	73516911
Businessman	17697472	2,584,604.01	190350431
Govt	8335534	1,182,230.84	90834727
Retiree	4617448	641,602.22	40610208
Total	56517011	7,982,479.81	587599783

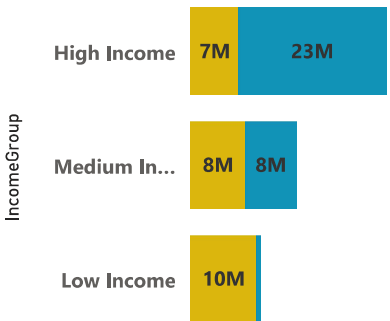
Revenue by Top 5 State



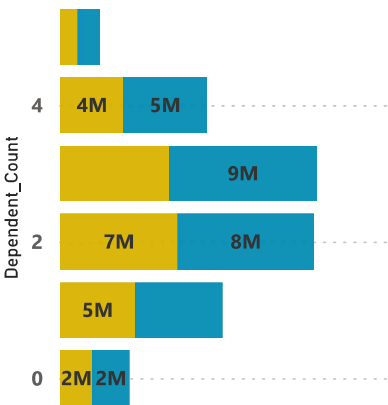
Revenue by Matrital Status



Revenue by Income Group



Revenue by Dependent count



Revenue by Education Level

