



CRYPTOCURRENCY DASHBOARD



Dashboard

Pricing

Overall Analysis



Cryptocurrency

DASHBOARD

Date

27-02-2016

21-02-2019

1.42

Close Price (Final)

1.11

Close Price (High)

0.02

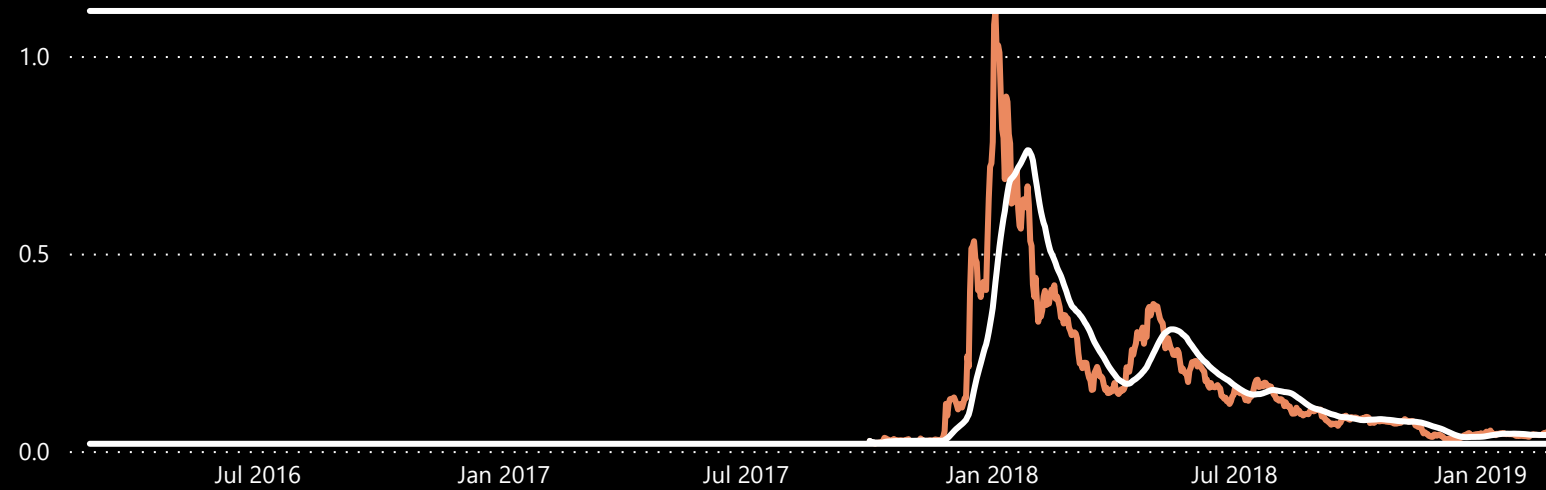
Close Price (LOW)

131.94

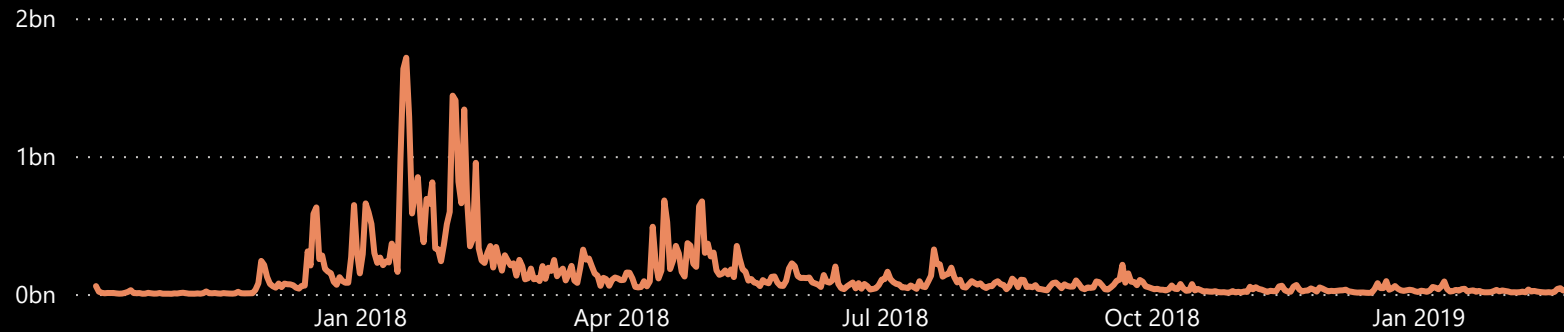
Average Daily Volume

Close Price, Close Price (High) - Selected Time, Close Price (LOW) - Selected Time and Close Price (30D MA) by Date

● Close Price ● Close Price (High) - Selected Time ● Close Price (LOW) - Selected Time ● Close Price (30D MA)



Average Volume by Date



Symbol

- ☐ AAVE
- ☐ ADA
- ☐ ATOM
- ☐ BNB
- ☐ BTC
- ☐ CRO
- ☐ DOGE
- ☐ DOT
- ☐ EOS
- ☐ ETH
- ☐ LINK
- ☐ LTC
- ☐ MIOTA
- ☐ SOL
- ☐ TRX
- ☐ UNI
- ☐ USDC
- ☐ USDT
- ☐ WBTC
- ☐ XEM
- ☐ XLM
- ☐ XMR
- ☐ XRP

Cryptocurrency

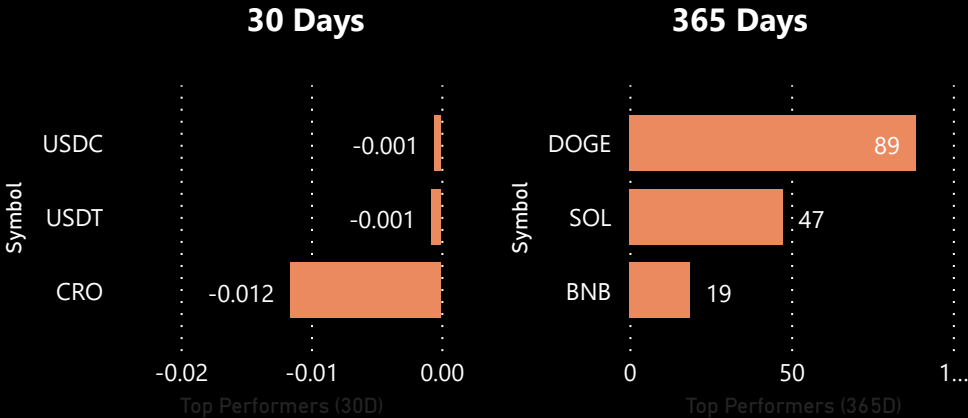
PRICING INFORMATION

Last Price Date = 06-07-2021

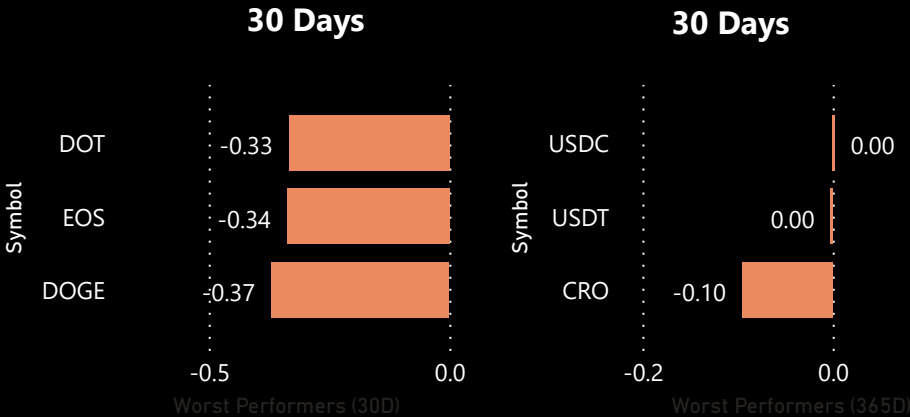
Price Comparison Table

Symbol	Name	Final Price	% Chng -30	% Chng -365	365d High	% Chng (High)	Avg. Daily Vol.
AAVE	Aave	316.90	-13%		632.27	-50%	502.34
ADA	Cardano	1.42	-16%	1248%	2.31	-39%	893.42
ATOM	Cosmos	13.16	-13%	336%	29.44	-55%	296.34
BNB	Binance Coin	320.93	-19%	1869%	675.68	-53%	626.98
BTC	Bitcoin	34,235.19	-5%	265%	63,503.46	-46%	10,906.33
CRO	Crypto.com Coin	0.12	-1%	-10%	0.25	-50%	50.04
DOGE	Dogecoin	0.23	-37%	8863%	0.68	-66%	432.63
DOT	Polkadot	16.14	-33%		47.95	-66%	2,006.51
EOS	EOS	3.88	-34%	49%	14.37	-73%	1,888.41
ETH	Ethereum	2,324.68	-14%	863%	4,168.70	-44%	7,057.06
LINK	Chainlink	20.08	-27%	274%	52.20	-62%	692.36
LTC	Litecoin	138.99	-21%	216%	386.45	-64%	1,284.85
MIOTA	IOTA	0.85	-32%	246%	2.53	-66%	56.73
SOL	Solana	34.27	-19%	4741%	55.91	-39%	195.68
TRX	TRON	0.06	-16%	260%	0.16	-61%	945.94
UNI	Uniswap	22.40	-14%		43.16	-48%	1,061.55
USDC	USD Coin	1.00	-0%	0%	1.01	-1%	651.35
USDT	Tether	1.00	-0%	-0%	1.02	-2%	19,384.84
WBTC	Wrapped Bitcoin	34,189.37	-5%	261%	63,436.58	-46%	55.48
XEM	NEM	0.13	-29%	200%	0.80	-83%	44.28
XLM	Stellar	0.26	-32%	262%	0.73	-64%	251.52
XMR	Monero	222.14	-19%	242%	483.58	-54%	163.75
XRP	XRP	0.67	-30%	253%	1.84	-64%	1,260.30
Total		3,124.52	-5%	225%	63,503.46	-95%	37,473.05

BEST PERFORMERS



WORST PERFORMERS



Cryptocurrency

OVERALL ANALYSIS

Overall Cryptocurrency Comparison

Date	AAVE	ADA	ATOM	BNB	BTC	CRO	DOGE	DOT	EOS	ETH	LINK	LTC	MIOTA	SOL	TRX	UNI	USDC	USDT	WBTC
04 August 2018		0.13		13.84	7,032.85		0.00		6.99	407.25	0.26	73.20	0.85		0.03			1.00	
05 August 2018		0.13		13.62	7,068.48		0.00		7.06	410.52	0.25	74.59	0.91		0.03			1.00	
06 August 2018		0.13		13.70	6,951.80		0.00		7.07	406.66	0.24	73.89	0.80		0.03			1.00	
07 August 2018		0.13		13.15	6,753.12		0.00		6.61	380.22	0.23	68.17	0.73		0.03			1.00	
08 August 2018		0.11		12.14	6,305.80		0.00		5.59	356.61	0.23	62.49	0.61		0.02			1.00	
09 August 2018		0.12		12.86	6,568.23		0.00		5.80	365.59	0.28	63.98	0.64		0.03			1.00	
10 August 2018		0.12		12.13	6,184.71		0.00		5.28	334.18	0.27	59.39	0.58		0.02			1.00	
11 August 2018		0.11		11.74	6,295.73		0.00		5.02	322.11	0.27	58.36	0.52		0.02			1.01	
12 August 2018		0.11		11.74	6,322.69		0.00		5.01	319.57	0.28	59.33	0.54		0.02			1.00	
13 August 2018		0.10		10.23	6,297.57		0.00		4.62	286.50	0.26	56.85	0.46		0.02			1.00	
14 August 2018		0.09		9.42	6,199.71		0.00		4.58	278.93	0.27	54.56	0.45		0.02			1.00	
15 August 2018		0.10		9.46	6,308.52		0.00		4.64	282.36	0.26	54.50	0.44		0.02			1.00	
16 August 2018		0.10		9.80	6,334.73		0.00		4.52	288.05	0.27	55.36	0.46		0.02			1.00	
17 August 2018		0.11		10.87	6,580.63		0.00		5.51	315.73	0.29	61.51	0.56		0.02			1.00	
18 August 2018		0.10		9.91	6,423.76		0.00		5.10	295.81	0.27	57.28	0.50		0.02			1.00	
19 August 2018		0.10		10.16	6,506.07		0.00		5.31	300.83	0.30	57.94	0.54		0.02			1.00	
20 August 2018		0.09		9.70	6,308.53		0.00		4.76	274.32	0.29	54.00	0.50		0.02			1.01	
21 August 2018		0.10		9.71	6,488.76		0.00		4.91	281.94	0.31	56.35	0.52		0.02			1.00	
22 August 2018		0.09		9.54	6,376.71		0.00		4.72	271.34	0.31	55.32	0.48		0.02			1.00	
23 August 2018		0.09		9.72	6,534.88		0.00		4.92	277.10	0.32	57.54	0.51		0.02			1.00	
24 August 2018		0.09		10.23	6,719.96		0.00		5.05	282.97	0.34	57.93	0.52		0.02			1.00	
25 August 2018		0.09		10.14	6,763.19		0.00		5.05	279.65	0.32	57.91	0.54		0.02			1.00	
26 August 2018		0.09		10.19	6,707.26		0.00		4.95	275.20	0.33	57.33	0.57		0.02			1.00	
27 August 2018		0.10		11.21	6,884.64		0.00		5.36	285.60	0.34	60.25	0.67		0.02			1.00	
28 August 2018		0.11		11.49	7,096.28		0.00		5.90	296.50	0.34	63.02	0.77		0.03			1.00	
29 August 2018		0.11		11.17	7,047.16		0.00		6.12	289.31	0.31	61.77	0.72		0.03			1.00	
30 August 2018		0.10		10.76	6,978.23		0.00		6.08	284.11	0.31	60.32	0.72		0.02			1.00	
31 August 2018		0.10		11.01	7,037.58		0.00		6.43	283.00	0.33	61.93	0.71		0.03			1.00	
Total	255.53	0.26	6.77	67.67	15,117.52	0.08	0.03	18.14	3.90	559.77	8.06	84.48	0.47	10.47	0.03	17.08	1.00	1.00	17.08

04-08-2018

30-12-2022

Symbol Price Corr

USDC	-0.30
USDT	-0.11
UNI	0.01
XMR	0.14
LINK	0.21
EOS	0.35
XEM	0.41
CRO	0.58
XRP	0.60
AAVE	0.62
DOT	0.62
LTC	0.62
XLM	0.68
DOGE	0.69
TRX	0.70
BTC	0.70
ATOM	0.71
WBTC	0.78
ADA	0.79
MIOTA	0.80
ETH	0.80
SOL	0.81
BNB	0.83
Total	0.81