

FOOD CONNECT
WE DELIVER HAPPINESS

Project Title: To Supply Leftover Food to Poor

Category: Salesforce

Skills Required: Salesforce Developer

1. Project Overview

1.1 Project Objectives and Goals

Objective: This project aims to develop a Salesforce-based application designed to manage and streamline the distribution of leftover food to underserved communities. The primary goal is to enhance the efficiency of food drop-offs, coordinate tasks, manage volunteers, and generate insightful reports.

2. Detailed Description of Implemented Features

2.1 Custom Objects

1. Drop-Off Point:

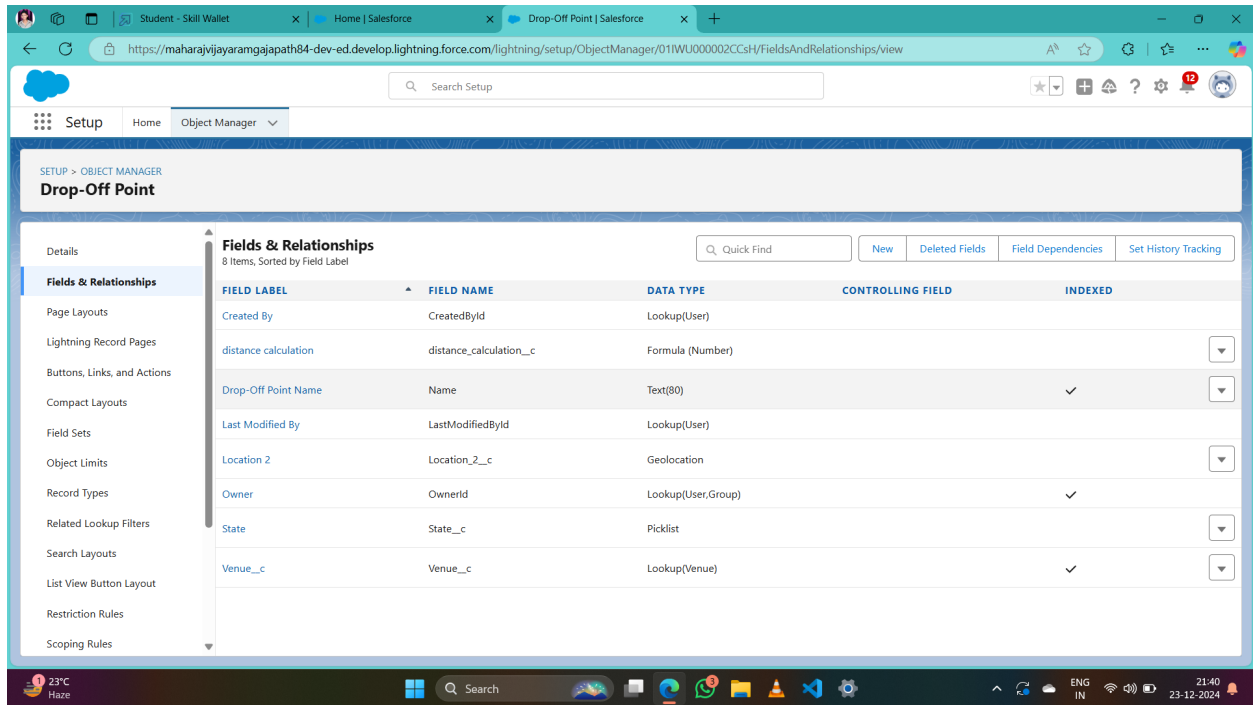
Purpose: The Drop-Off Point object captures essential details about locations where food is dropped off. This helps in tracking and managing food distribution points effectively.

Fields:

- Drop-Off Point Name: A text field representing the name of the drop-off point.
- Location Details: A text field for additional details about the drop-off point location.
- Distance: A number field that records the distance from the drop-off point to the delivery area.
- Venue: A lookup relationship field linking to the Venue object to provide a connection between drop-off points and venues.

FOOD CONNECT

WE DELIVER HAPPINESS



The screenshot shows the Salesforce Setup interface for the 'Drop-Off Point' object. The left sidebar contains a navigation menu with options like Details, Fields & Relationships, Page Layouts, Lightning Record Pages, Buttons, Links, and Actions, Compact Layouts, Field Sets, Object Limits, Record Types, Related Lookup Filters, Search Layouts, List View Button Layout, Restriction Rules, and Scoping Rules. The main content area is titled 'Fields & Relationships' and displays a table of 8 items, sorted by Field Label. The table columns are FIELD LABEL, FIELD NAME, DATA TYPE, CONTROLLING FIELD, and INDEXED.

FIELD LABEL	FIELD NAME	DATA TYPE	CONTROLLING FIELD	INDEXED
Created By	CreatedById	Lookup(User)		
distance calculation	distance_calculation_c	Formula (Number)		
Drop-Off Point Name	Name	Text(80)		✓
Last Modified By	LastModifiedById	Lookup(User)		
Location 2	Location_2_c	Geolocation		
Owner	OwnerId	Lookup(User,Group)		✓
State	State__c	Picklist		
Venue__c	Venue__c	Lookup(Venue)		✓

2. Task:

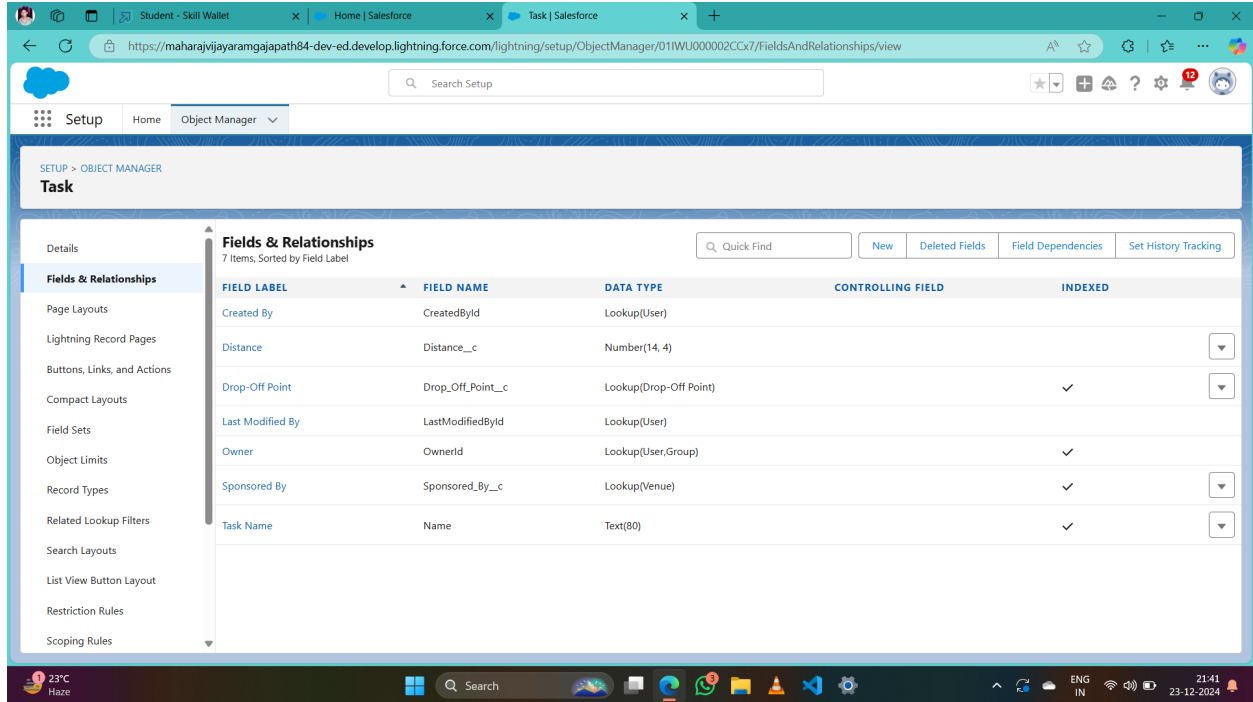
■ Purpose: The Task object is used to manage and track various tasks related to food distribution, including assigning tasks to volunteers and recording task details.

■ Fields:

- Task Name: A text field representing the name of the task.
- Date: A date field indicating when the task is scheduled or completed.
- Rating: A numeric field used to rate the task performance.
- Drop-Off Point: A lookup relationship field linking to the Drop-Off Point object to associate tasks with specific drop-off points.
- Sponsored By: A lookup relationship field linking to the Drop-Off Point object to indicate the sponsor of the task.

FOOD CONNECT

WE DELIVER HAPPINESS



FOOD CONNECT

WE DELIVER HAPPINESS

3)VOLUNTEER

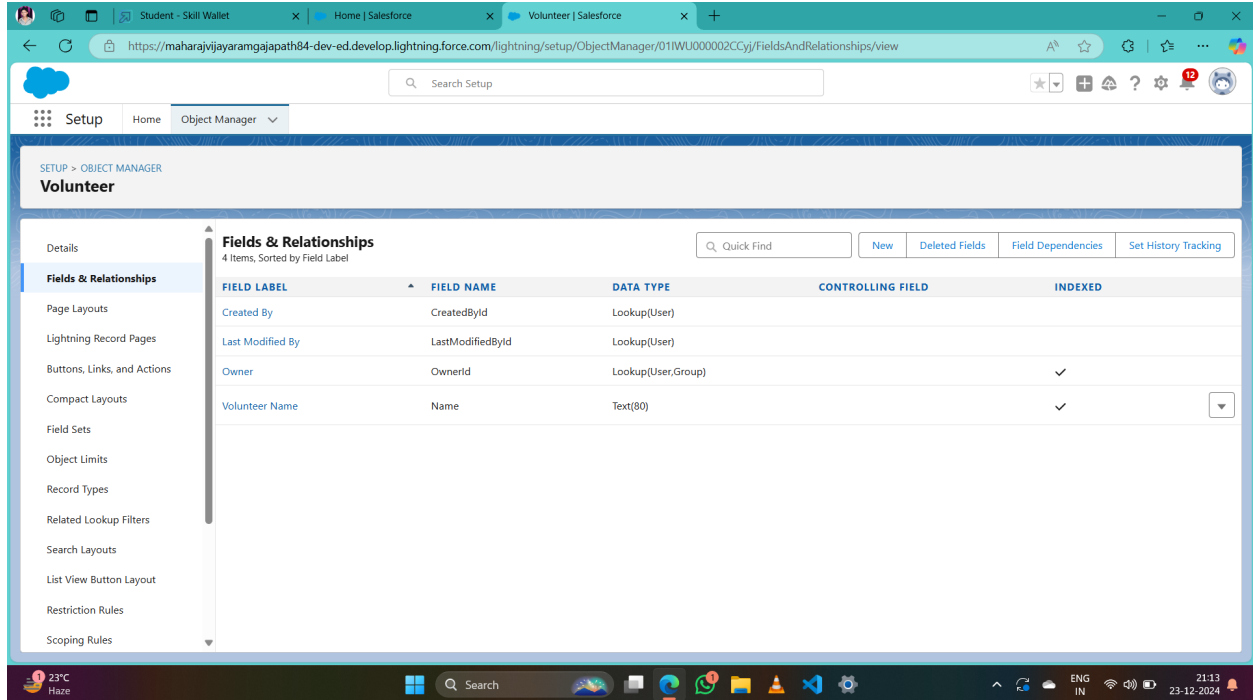
■ Purpose: The Volunteer object keeps track of individuals who are involved in the food distribution process, including their contact information and assigned tasks.

■ Fields:

- Volunteer Name: A text field for the name of the volunteer.
- Contact Email: An email field for the volunteer's contact email.
- Contact Phone: A phone field for the volunteer's contact number.
- Assigned Tasks: A related list showing tasks assigned to the volunteer.

FOOD CONNECT

WE DELIVER HAPPINESS



4. Execution Detail:

■ Purpose: The Execution Detail object captures detailed information about food distribution activities, including which volunteers and task are associated with each distribution.

■ Fields:

- Execution Detail Name: A text field for naming the execution detail record.
- Volunteer: A master-detail relationship field linking to the Volunteer object to associate execution details with a specific volunteer.

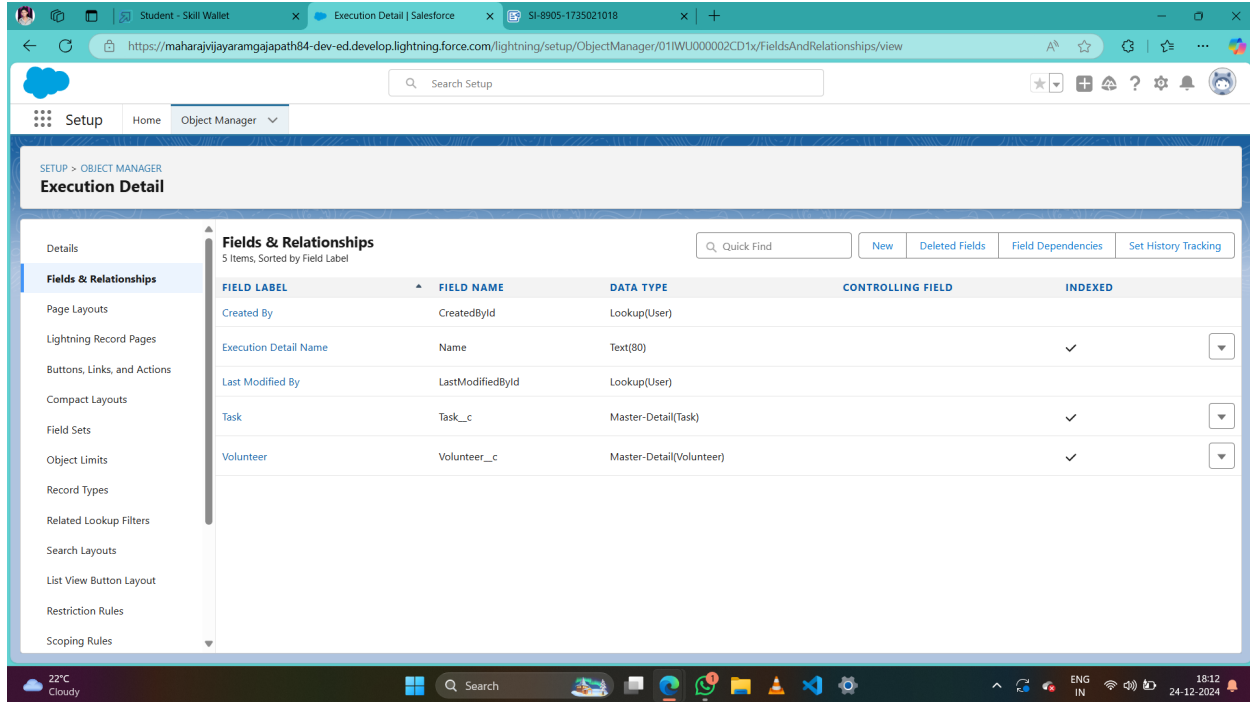
FOOD CONNECT

WE DELIVER HAPPINESS

- Task: A master-detail relationship field linking to the Task object to associate execution details with a specific task.
- Details: A text field for additional information about the execution.

FOOD CONNECT

WE DELIVER HAPPINESS



2.2 Object Relationships

- Master-Detail Relationships:
 - Execution Detail to Volunteer: Ensures that each execution detail record is linked to a volunteer, making volunteer information essential for each distribution record.
 - Execution Detail to Task: Ensures that each execution detail record is linked to a task, making task information essential for each distribution record.
- Lookup Relationships:
 - Task to Drop-Off Point: Connects tasks to drop-off points, providing context on where each task is executed.
 - Task to Volunteer: Connects tasks to volunteers, enabling tracking of which volunteer is responsible for each task.

FOOD CONNECT

WE DELIVER HAPPINESS

- Drop-Off Point to Venue: Links drop-off points to venues, facilitating a detailed understanding of where food is being dropped off.

2.3 Sharing Rules

To ensure that records are shared appropriately based on distance criteria, the following sharing rules were set up:

- Rule 1:

FOOD CONNECT

WE DELIVER HAPPINESS

- Label: Rule 1

- Criteria: Records where the distance is less than 15 km

- Access: Shared with Public Group - babi

- Rule 2:

- Label: Rule 2

- Criteria: Records where the distance is between 15 km and 30 km

- Access: Shared with Public Group - sagar

The screenshot displays the Salesforce Setup page for Sharing Settings. The left sidebar shows the navigation menu with 'Setup' selected. The main content area is titled 'Sharing Settings' and lists several categories of sharing rules: Work Step Template Sharing Rules, Work Type Sharing Rules, Work Type Group Sharing Rules, Drop-Off Point Sharing Rules, Task Sharing Rules, and Venue Sharing Rules. The 'Drop-Off Point Sharing Rules' section is expanded, showing a table with three rules. The first rule is 'Drop-Off Point: Distance LESS THAN 15', shared with 'Group: babi' with Read/Write access. The second rule is 'Drop-Off Point: Distance GREATER THAN 30 AND Drop-Off Point: Distance LESS OR EQUAL 50', shared with 'Group: bharaath' with Read/Write access. The third rule is 'Drop-Off Point: Distance GREATER THAN 15 AND Drop-Off Point: Distance LESS OR EQUAL 30', shared with 'Group: sagar' with Read/Write access.

Action	Criteria	Shared With	Access Level
Edit Del	Drop-Off Point: Distance LESS THAN 15	Group: babi	Read/Write
Edit Del	Drop-Off Point: Distance GREATER THAN 30 AND Drop-Off Point: Distance LESS OR EQUAL 50	Group: bharaath	Read/Write
Edit Del	Drop-Off Point: Distance GREATER THAN 15 AND Drop-Off Point: Distance LESS OR EQUAL 30	Group: sagar	Read/Write

2.4 Flow and Dashboard

- Flow: Venue Flow

- Purpose: To manage and capture detailed information related to food drop-off points.

- Components:

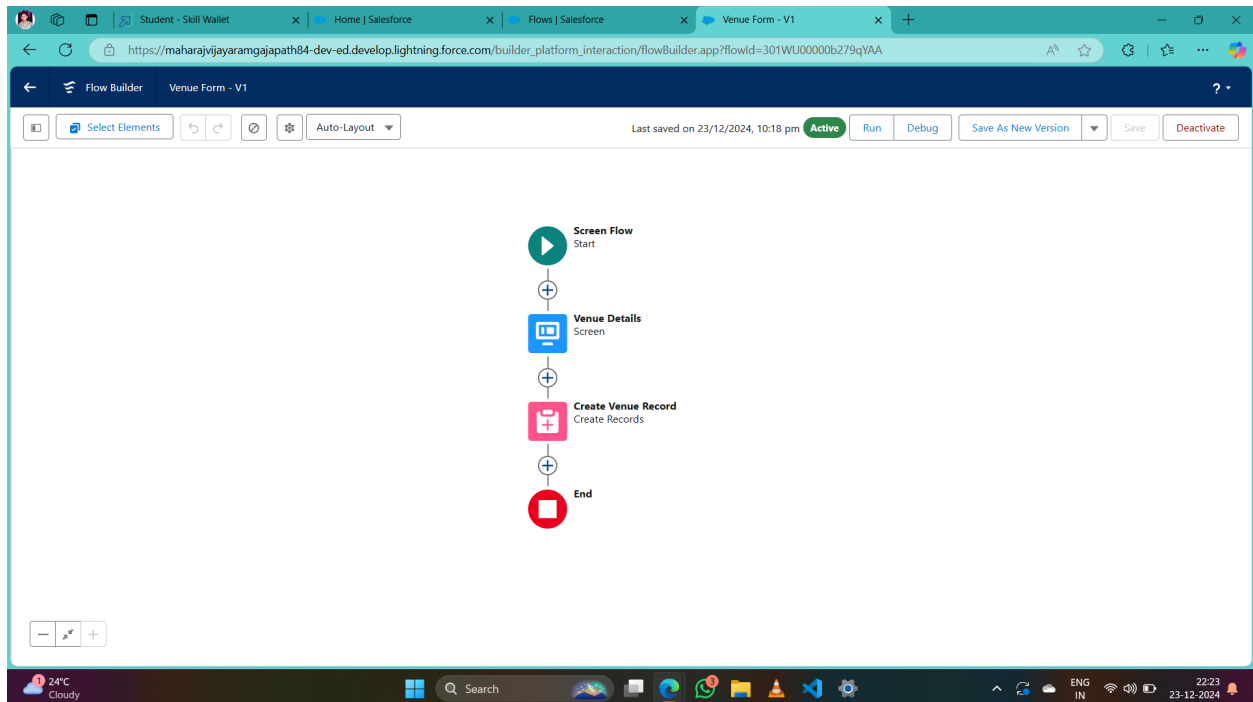
- Text Component: For entering the venue name.

- Email Component: For entering the contact email of the venue.

- Phone Component: For entering the contact phone number of the venue.

FOOD CONNECT WE DELIVER HAPPINESS

- Text Component: For entering the venue location.
- Number Components: For entering latitude and longitude values of the venue.



- Dashboard:
- Name: Organization Details
- Components:

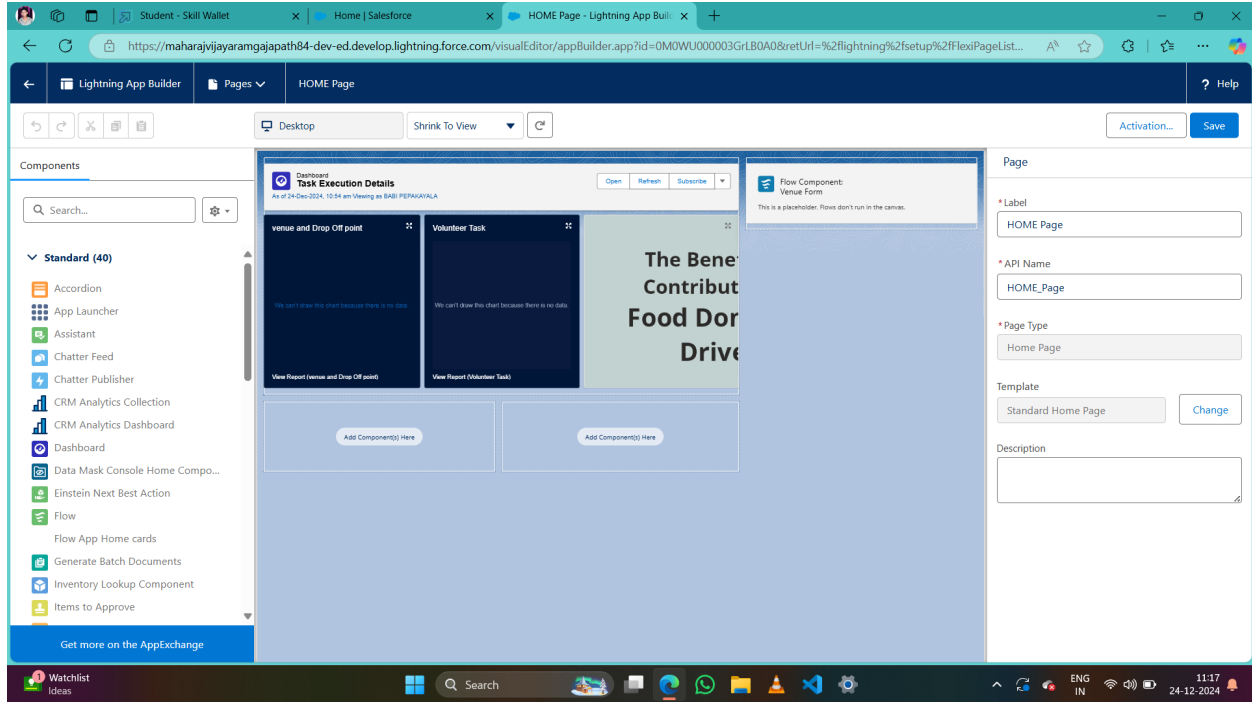
FOOD CONNECT

WE DELIVER HAPPINESS

- Lightning Table: Displays detailed information about venues and drop-off points, facilitating a comprehensive view of the data.

FOOD CONNECT

WE DELIVER HAPPINESS



3. Configuration and Setup Instructions

3.1 Creating Custom Objects

1. Drop-Off Point:

- Navigate to Object Manager > Create > Custom Object.
- Enter details such as the label name, record name, and other settings for Drop Off Point.

2. Task:

- Navigate to Object Manager > Create > Custom Object.
- Enter details such as the label name, record name, and other settings for Task.

3. Volunteer:

- Navigate to Object Manager > Create > Custom Object.

FOOD CONNECT

WE DELIVER HAPPINESS

- Enter details such as the label name, record name, and other settings for Volunteer.

4. Execution Detail:

- Navigate to Object Manager > Create > Custom Object.
- Enter details such as the label name, record name, and other settings for Execution Detail.

3.2 Sharing Rules Setup

- Go to Sharing Settings.
- Define new sharing rules for Drop-Off Point based on distance criteria, ensuring appropriate

FOOD CONNECT

WE DELIVER HAPPINESS

access for different public groups.

3.3 Lightning App Builder

1. Create Home Page:

- Go to Lightning App Builder > New.
- Select Home Page and name it "HOME Page".
- Add Flow and Dashboard components to the page.

2. Save and Activate:

- Click on Save and Activation.
- Set the page as the default for the FoodConnect app.

The screenshot displays the Salesforce Lightning App Builder interface for the 'FoodConnect' app. The top navigation bar includes the app name 'FoodConnect' and a menu with options: Home, Venues, Drop-Off Points, Tasks, Volunteers, Execution Details, Reports, and Dashboards. The 'Reports' section is currently active, showing a list of recent reports. The left sidebar contains navigation links for Reports, Folders, and Favorites. The main content area shows a table of recent reports with columns for Report Name, Description, Folder, Created By, Created On, and Subscribed. The table lists three reports: 'venue and Drop Off point', 'Sample Flow Report: Screen Flows', and 'Volunteer Task'. The 'Sample Flow Report: Screen Flows' report is highlighted, showing its description: 'Which flows run, what's the status of each interview, and how long do users take to complete the screens?'. The bottom of the screen shows the Windows taskbar with the date and time as 24-12-2024, 18:33.

REPORTS	Report Name	Description	Folder	Created By	Created On	Subscribed
Recent	venue and Drop Off point		Custom Reports	BABI PEPKAYALA	23/12/2024, 11:35 pm	
Created by Me	Sample Flow Report: Screen Flows	Which flows run, what's the status of each interview, and how long do users take to complete the screens?	Public Reports	Automated Process	23/12/2024, 6:15 pm	
Private Reports						
Public Reports	Volunteer Task		Custom Reports	BABI PEPKAYALA	24/12/2024, 8:42 am	
All Reports						
FOLDERS						
All Folders						
Created by Me						
Shared with Me						
FAVORITES						
All Favorites						