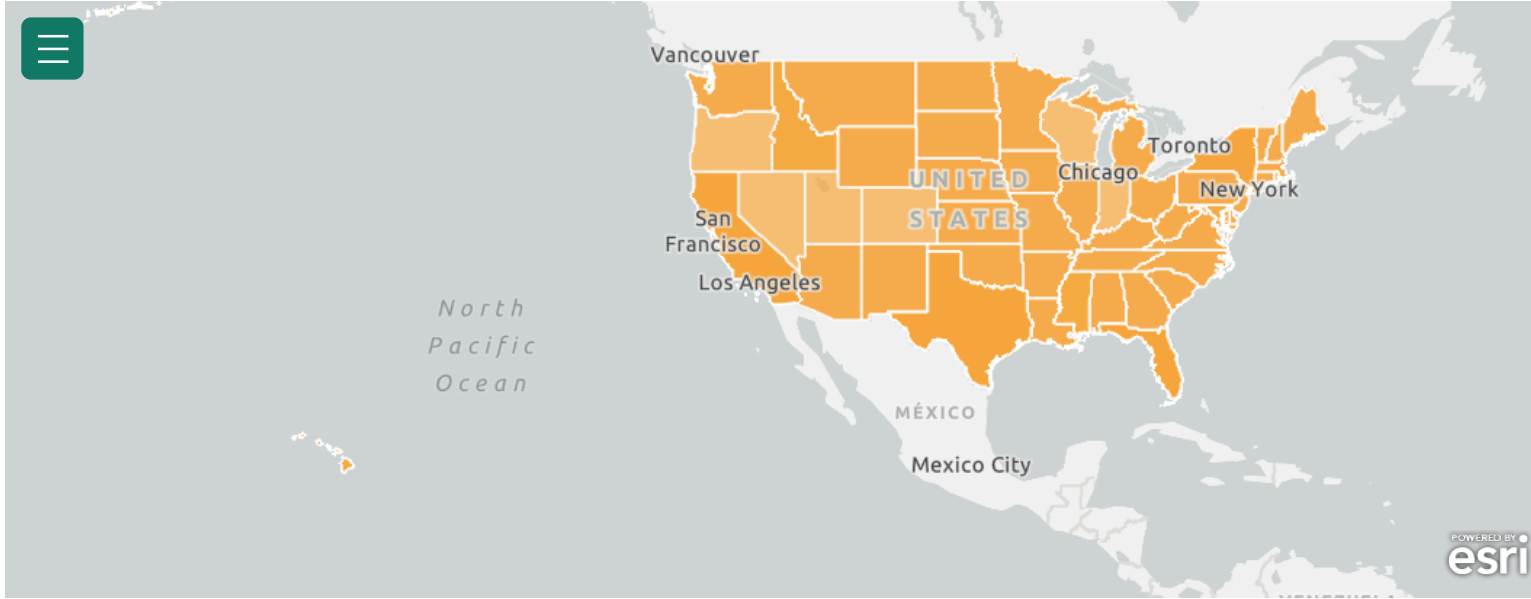


ADIDAS SALES DATA ANALYSIS

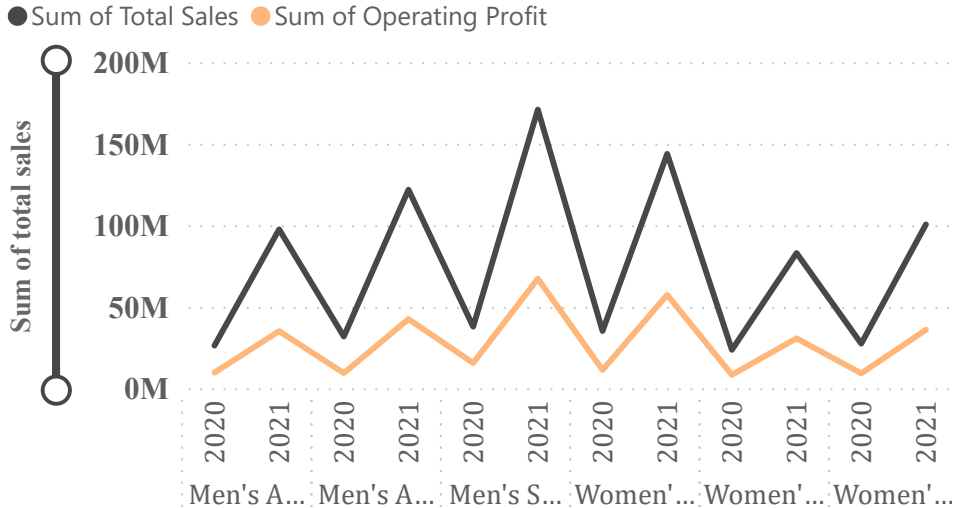
State, Retailer and City



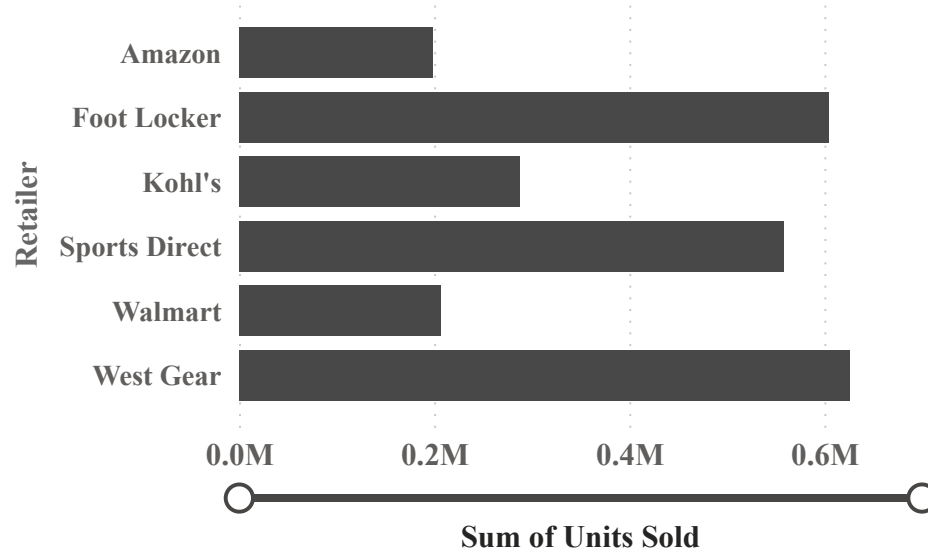
Gender ▾ <div>Men</div> <div>Women</div>	Sum of Units Sold <div>2M</div>
Sum of Total Sales <div>899.90M</div>	Sum of Operating Profit <div>332.13M</div>
Average of Operating... <div>34.43K</div>	Average of Price per Unit <div>45.22</div>

Quick measure

Count of Units Sold by Product and Year



Sum of Units Sold by Retailer



Product: All ▾

- ☐ Men's Apparel
- ☐ Men's Athletic Footwear
- ☐ Men's Street Footwear

Quarter ▾

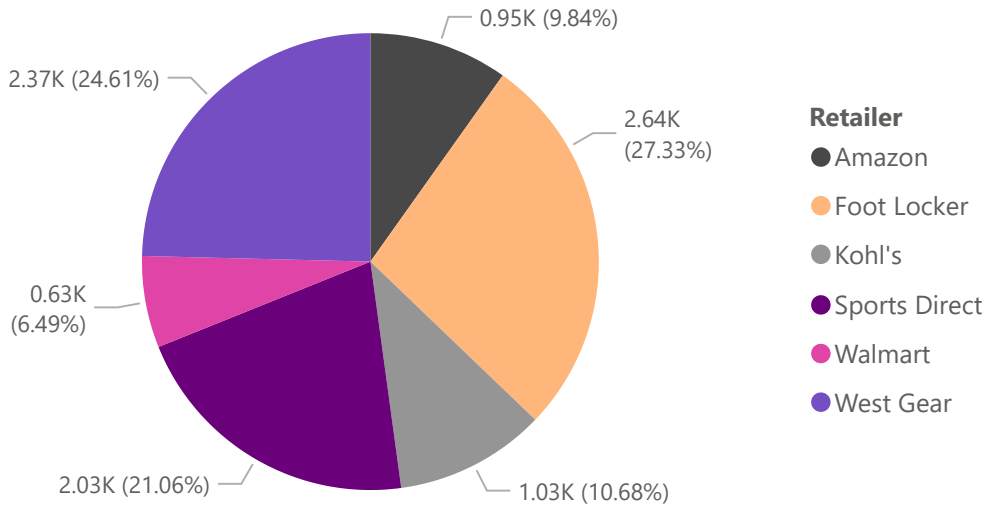
- ☐ Qtr 1
- ☐ Qtr 2
- ☐ Qtr 3
- ☐ Qtr 4

Date ▾

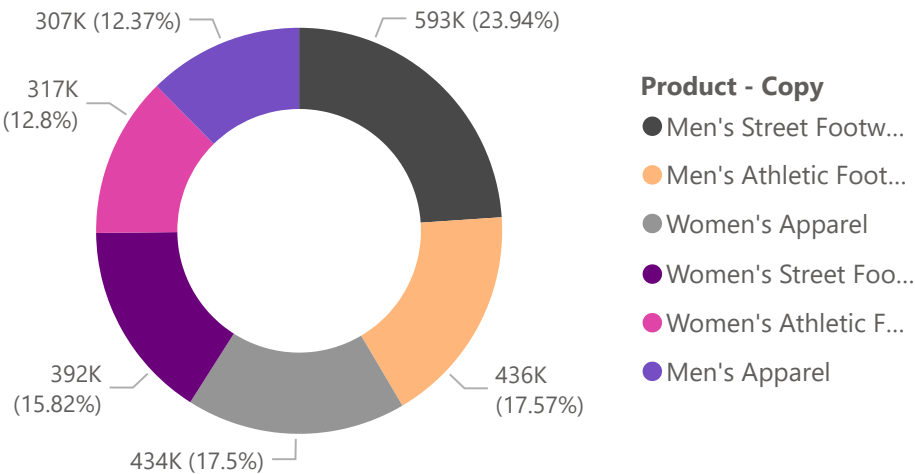
- ☐ 2020
- ☐ 2021



Count of Product by Retailer



Sum of Units Sold by Product



Sum of Units Sold
2479K

Retailer
West Gear

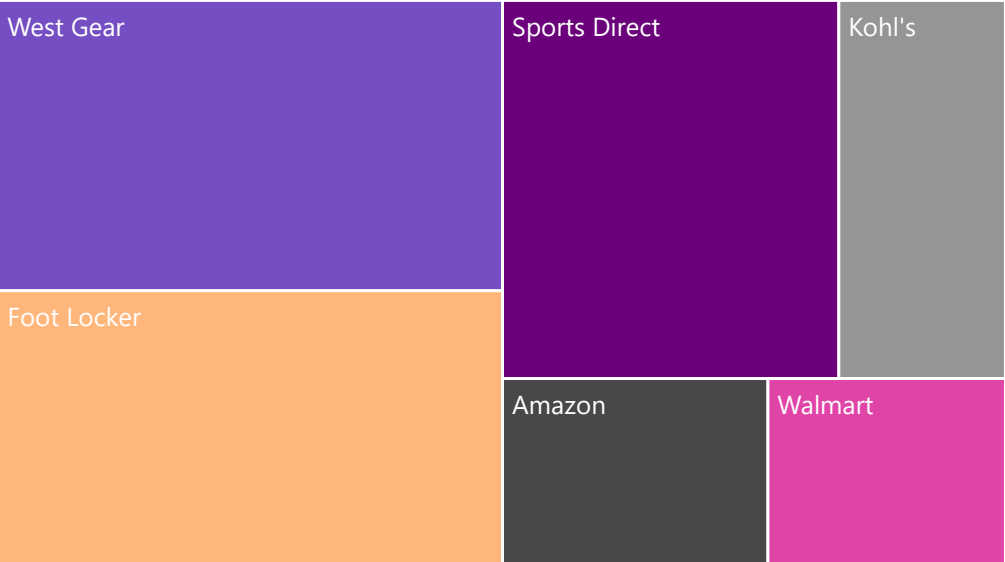
Product
Men's Street Foot...

Year Month
2020
2021

- January
- February
- March
- April
- May
- June
- July
- August
- September
- October

Quick measure

Sum of Operating Profit by Retailer



Gender Sum of Total Sales

Men	486,228,556.00
Women	413,673,569.00
Total	899,902,125.00

Product

Men's Apparel	Women's At...
Men's Athle...	Women's St...
Men's Stree...	
Women's A...	

Average Price/Unit

45.22

Sum of Units Sold

2M

Gender

Men

Women

- Product - Copy: All
- ☐ Men's Apparel

☐ Men's Athletic Footwear

☐ Men's Street Footwear

☐ Women's Apparel

