

# HR ANALYSIS DASHBOARD

F

M

Divorced

Married

Single

Total Employees

1470

Attrition Count

237

Attrition Rate

16.1%

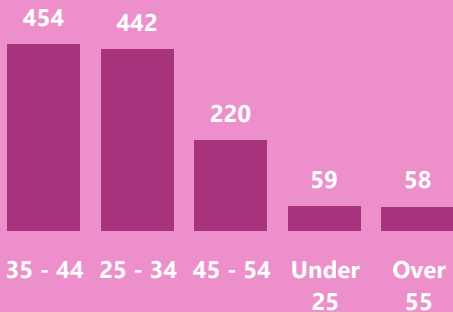
Active Employee

1233

Average Age

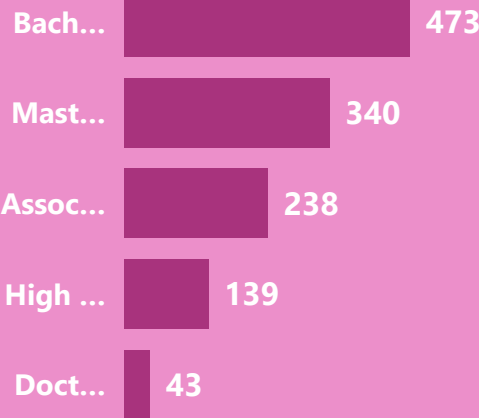
37

Active Employee By CF age Brand

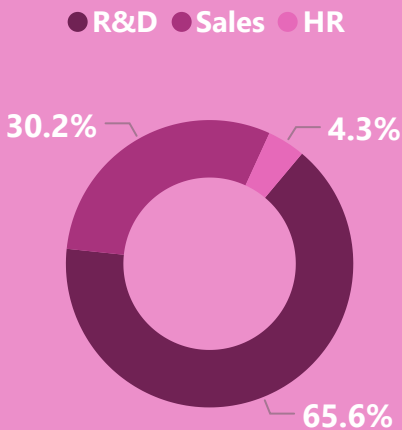


Job Role	1	2	3	4	Total
Healthcare Representative	24	17	42	39	122
Human Resources	5	14	10	11	40
Laboratory Technician	36	40	54	67	197
Manager	20	19	26	32	97
Manufacturing Director	24	30	45	36	135
Research Director	15	15	26	22	78
Research Scientist	41	43	75	86	245
Sales Executive	53	45	73	98	269
Sales Representative	5	11	18	16	50
Total	223	234	369	407	1233

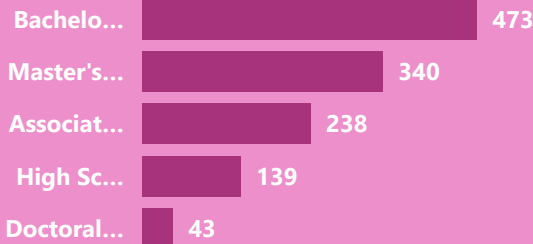
Active Employee by Education



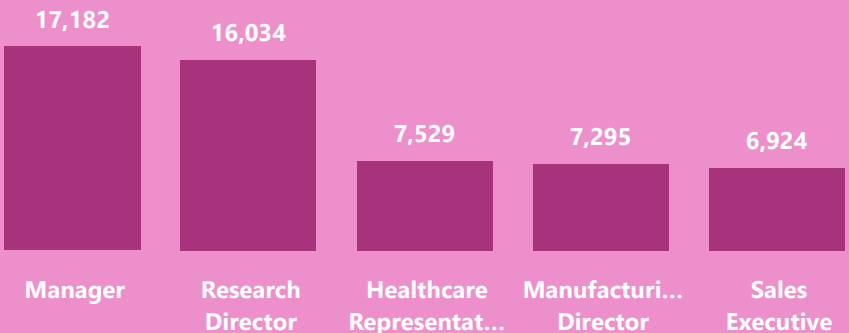
Performance Rating by Department



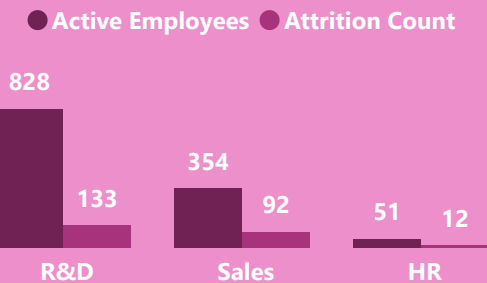
Active Employees by Education



Avg Monthly Income by Top 5 Job Role



Active Employee and Attrition Count By Department



Active Employees by Job Satisfaction

