

Credit Card Customer Report

Week_Start_Date

All

Revenue

55M

Income

576M

CSS

3.19

Revenue by Gender

M

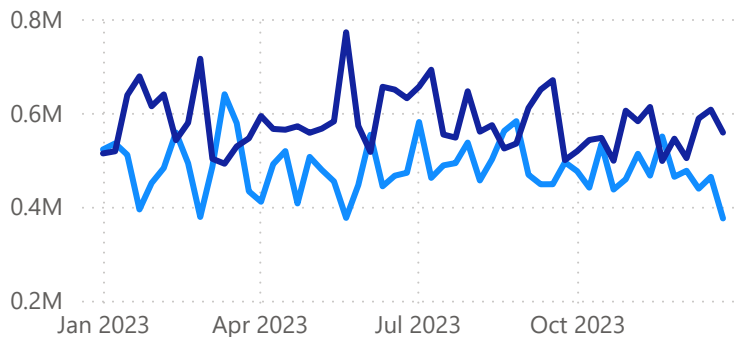
30M

F

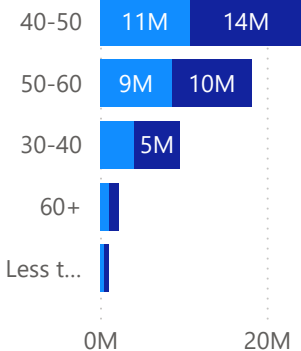
25M

Revenue by Week

Gender ● F ● M

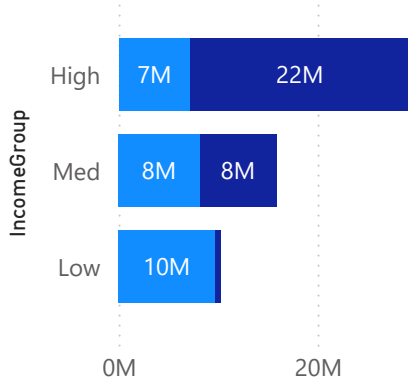


Revenue by Age

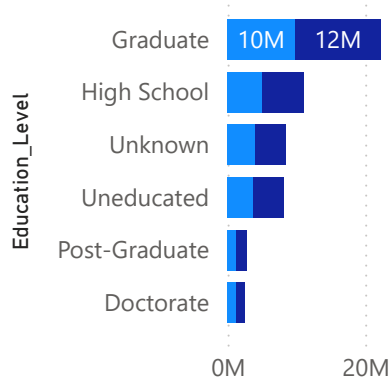


Customer_Job	Sum of Income	Sum of Revenue	Sum of Interest_Earned
Retirees	48675030	4535184	630359
Blue-collar	72262158	6904279	952801
Govt	88773989	8111701	1160016
Selfemployed	75313288	8261758	1119742
White-collar	103930055	10114656	1441074
Total	575914439	55315410	7843382

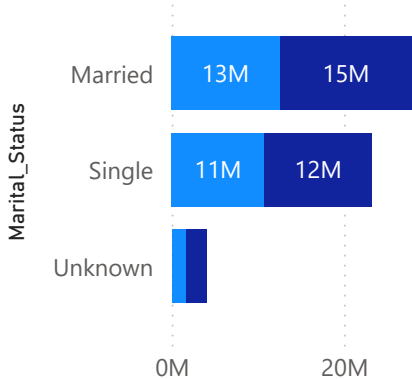
Revenue by Income Group



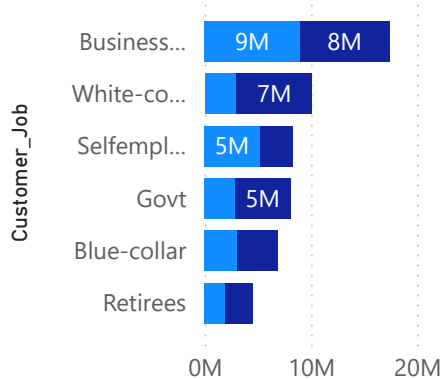
Revenue by Education



Revenue by Marital



Revenue by job



Revenue by Top 5 state

