

**Series 4, Built-In Microwave Oven, 59  
x 38 cm  
BEL550MS0I**



**Included accessories**

1 x grid  
1 x Turntable

**Built-in microwave with a height of 38 cm  
for fast defrosting, reheating or preparation  
of dishes (in the shortest possible time).**

• Convection Cooking Delivers Oven-Like Results

**Technical Data**

Type of micro-wave oven : MW+Grill function  
Type of control : mechanical  
Color / Material Front : Stainless steel  
Dimensions : 382 x 594 x 388 mm  
Cavity dimensions : 208.0 x 328.0 x 369.0 mm  
Length electrical supply cord : 130.0 cm  
Net weight : 16.9 kg  
Gross weight : 20.7 kg  
Maximum micro-wave power : 900 W  
Number of Power Levels : 5  
Turntable : Yes  
Cavity material : Stainless steel  
Door opening : Button  
Clock : No  
Included accessories : 1 x grid, 1 x Turntable  
Main colour of product : Stainless steel  
Height of the appliance : 382 mm  
Width of the appliance : 594 mm  
Depth of the product : 388 mm  
Maximum micro-wave power : 900 W  
Connection Rating : 1450 W  
Fuse protection : 10 A  
Voltage : 220-230 V  
Frequency : 50 Hz  
Plug type : India plug (16 Ampere)  
Color / Material Front : Stainless steel  
Required cutout/niche size for installation (in) : x  
Dimensions of the packed product : 17.32 x 17.32 x 25.19  
Net weight : 37.000 lbs  
Gross weight : 46.000 lbs  
Included accessories : 1 x grid, 1 x Turntable



4 242005 038947

**Series 4, Built-In Microwave Oven, 59 x 38 cm**  
**BEL550MS0I**

**Built-in microwave with a height of 38 cm for fast defrosting, reheating or preparation of dishes (in the shortest possible time).**

---

**Heating Modes**

- Max. Power: 900 W; 5 Microwave power settings (90 W, 180 W, 360 W, 600 W, 900 W) with Inverter (MW)
- Combination of Grill and Microwave power levels 360/180/90 W
- Grill 1.2 KW

**Design**

- Rotary control knob
- Side opening door, left hinged
- Cavity inner surface: stainless steel

**Comfort**

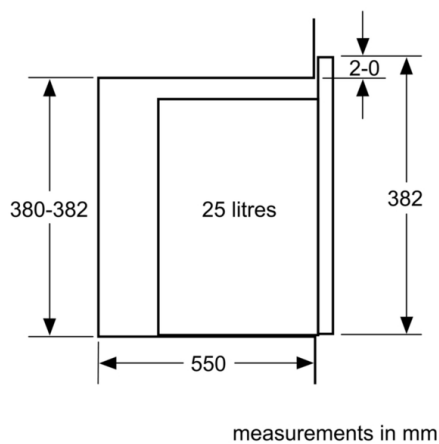
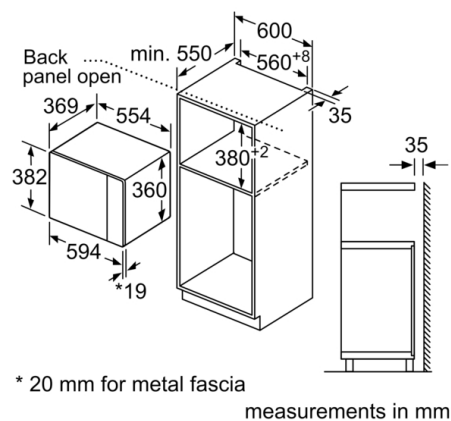
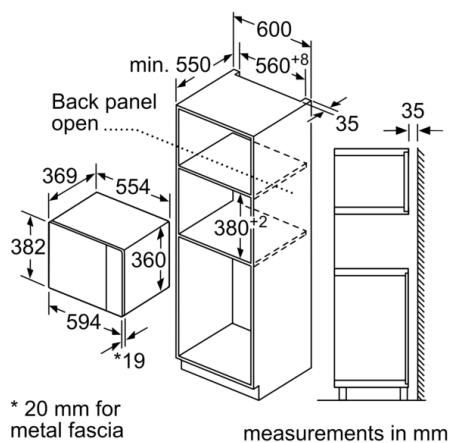
- Cavity volume: 25 l
- Glass Turntable diameter 31.5 cm
- Automatic safety switch off door contact switch

**Technical information**

- Appliance dimension (h x w x d): 382 mm x 594 mm x 388 mm
- Required niche size for installation (H x W x D): 380 mm - 382 mm x 560 mm - 568 mm x 550 mm
- Electrical connection rating: 1450 W
- Plug type: India plug (16 Ampere)
- Length of main cable: 130 cm

## Series 4, Built-In Microwave Oven, 59 x 38 cm

### BEL550MS0I



Microwave,  
corner installation

