

# WORKFORCE ATTRITION DASHBOARD

Human Resources

Research & Development

Sales

## Attrition by Gender

Male

Female

140

79

Count of Employee

1.47K

Attritions

237

Attrition Rate

16.1%

Avg. Rate

37

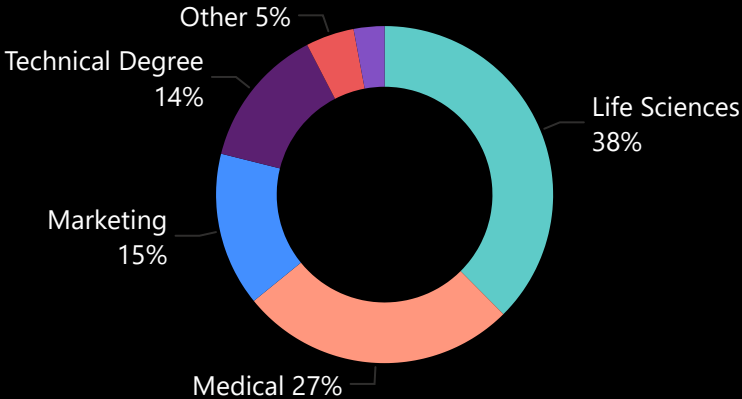
Avg. Salary

6.50K

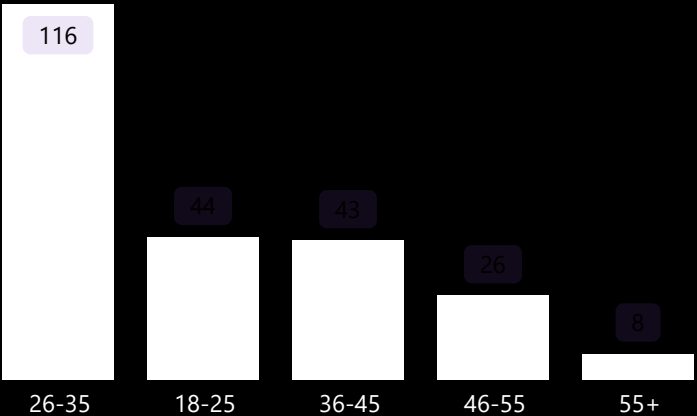
Avg. Years

7.01

## Attrition by Education



## Attrition by Age

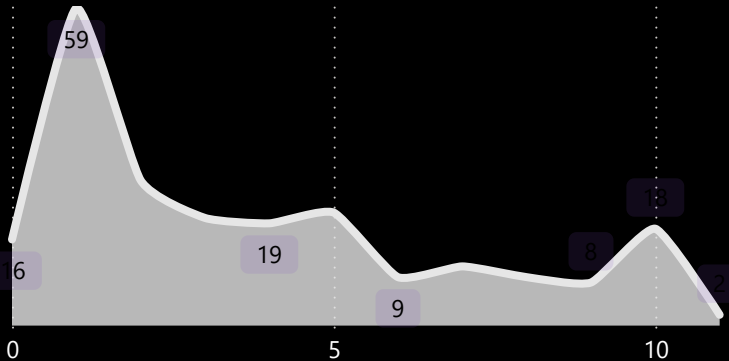


JobRole	1	2	3	4	Total
Healthcare Representative	2	2	1	4	9
Human Resources	5	2	3	2	12
Laboratory Technician	20	8	21	13	62
Manager	1	2	1	1	5
Manufacturing Director	2	2	4	2	10
Research Director	0	1	1	0	2
Research Scientist	13	10	15	9	47
Sales Executive	16	9	18	14	57
Sales Representative	7	10	9	7	33
Total	66	46	73	52	237

## Attrition by Salary



## Attrition by Year



## Attrition by Department

