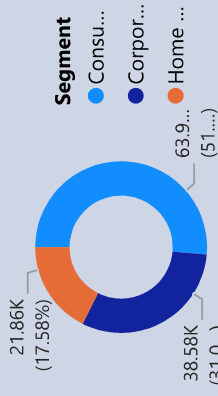


Superstore Sales Dashboard

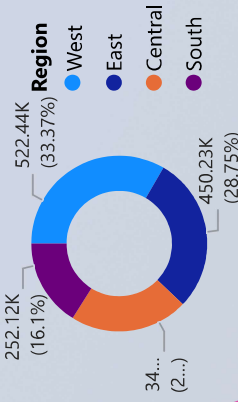
Sales by Region

All

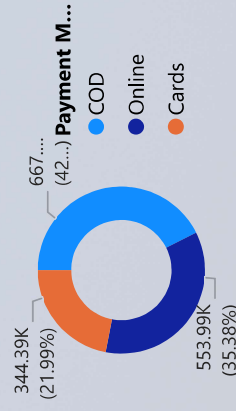
Sum of Sales by Segment



Sum of Sales by Region



Sum of Sales by Payment Mode



1.57M

Sum of Sales

22.3K

Sum of Quantity

0.18M

Sum of Profit

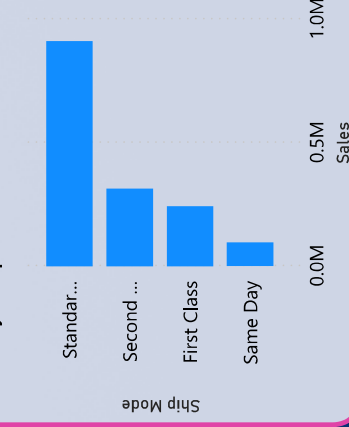
4

Average Delivery Day

Sum of Sales by Year and Month



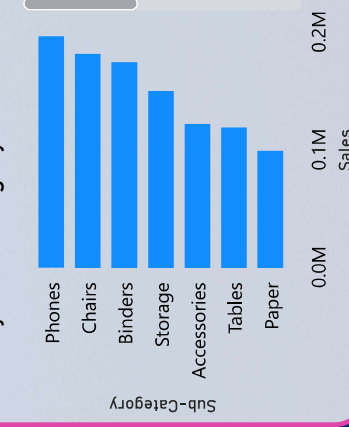
Sales by Ship Mode



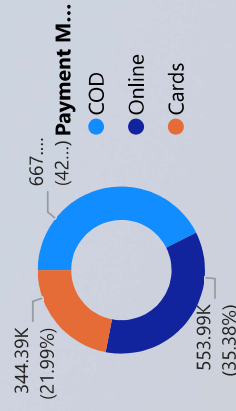
Sum of Profit by Year and Month



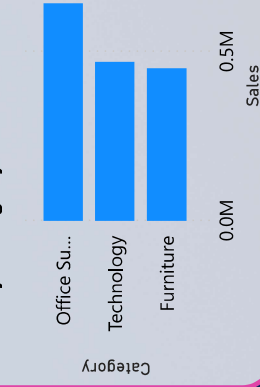
Sales by Sub-Category



Sum of Sales by Payment Mode



Sales by Category



Profit by State

