



Overall



Vehicle
Type



Revenue



Cancellati
on



Ratings

Data

Date

7/1/2024



7/29/2024



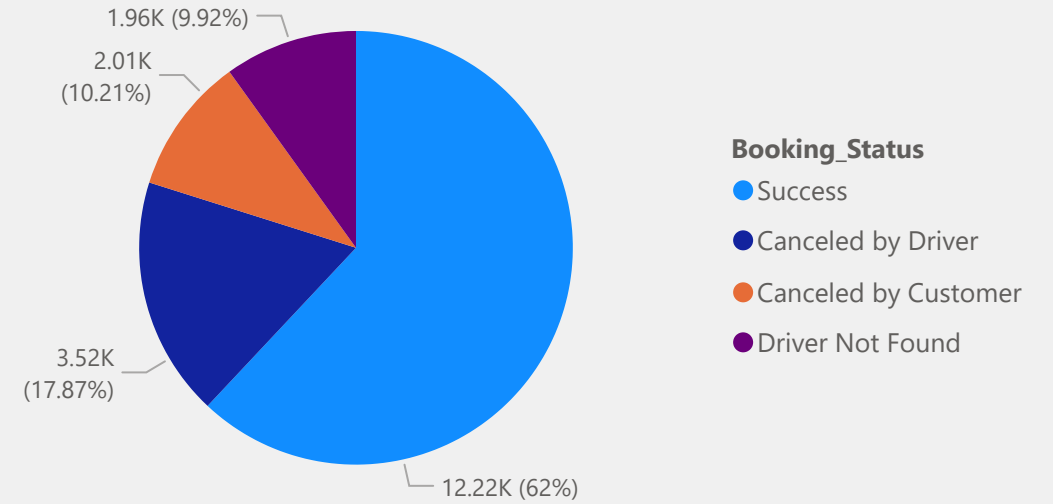
Total Bookings

19.71K

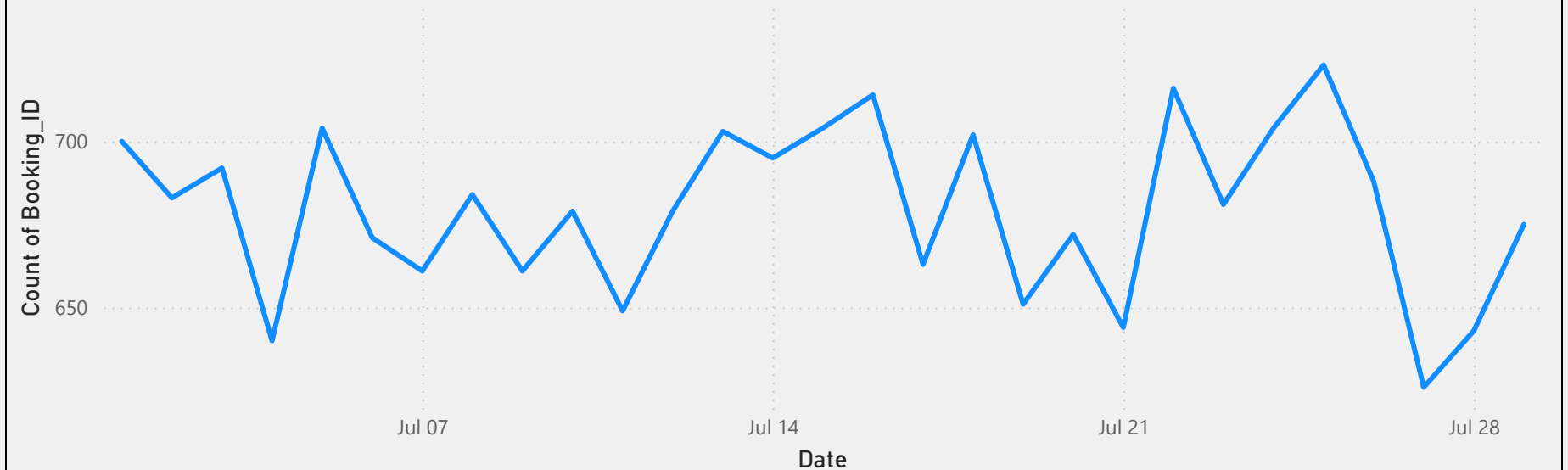
Total Bookings Values

11M

Booking Status Breakdown



Ride Volume over time





Overall



Vehicle
Type



Revenue



Cancellati
on



Ratings

Date

7/1/2024



7/29/2024



Vehicle Type	Total Booking Value	Success Booking Value	Avg. Distance Travelled	Total Distance Travelled
 Prime Sedan	2M	1M	24.13	43K
 Prime SUV	2M	932K	25.12	43K
 Prime Plus	1M	905K	24.64	40K
 Mini	2M	946K	25.00	44K
 Auto	2M	961K	10.01	18K
 Bike	2M	942K	25.60	46K
 E-Bike	2M	953K	25.16	45K



Overall



Vehicle
Type



Revenue

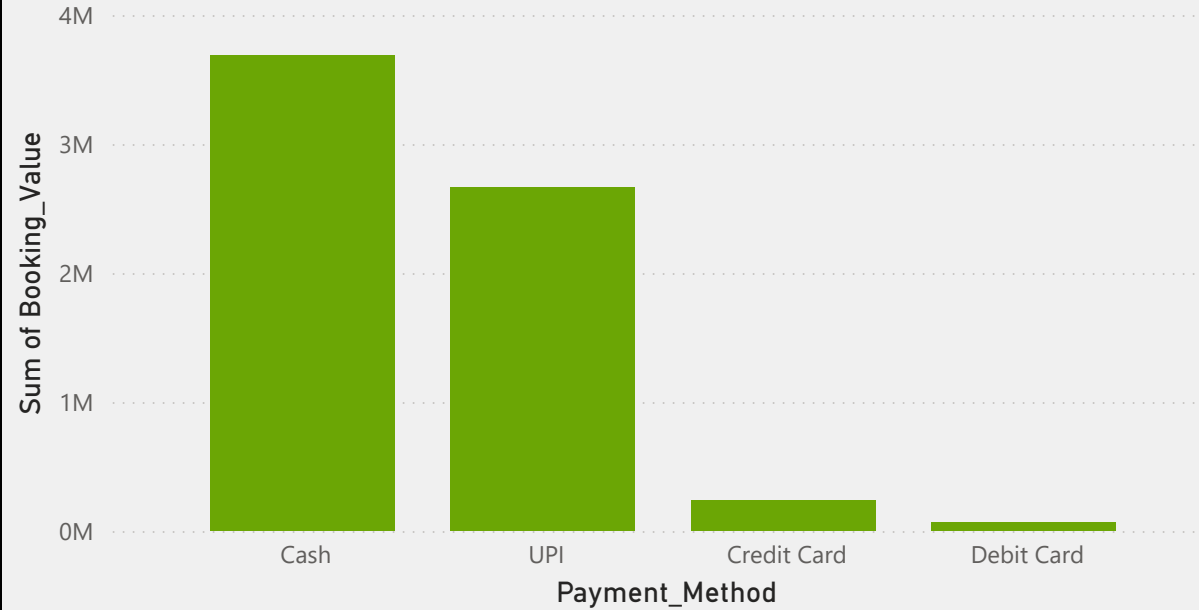


Cancellati
on



Ratings

Revenue by Payment Method



Data

Date

7/1/2024

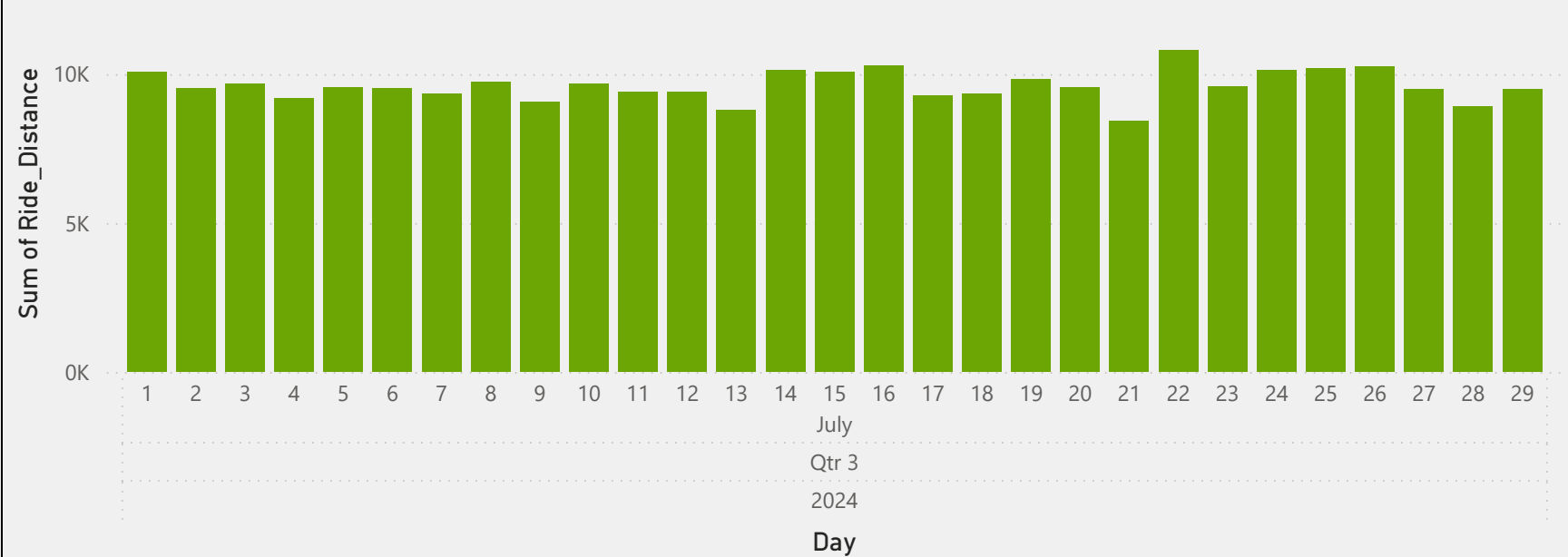


7/29/2024



Customer_ID	Sum of Booking_Value
CID185837	3313
CID307511	3242
CID353074	3269
CID749265	3429
CID836942	3757
Total	17010

Revenue by Payment Method





Overall



Vehicle
Type



Revenue



Cancellati
on



Ratings

Data

Date

7/1/2024



7/29/2024



Total Bookings

19.71K

Succeeded Booking

7M

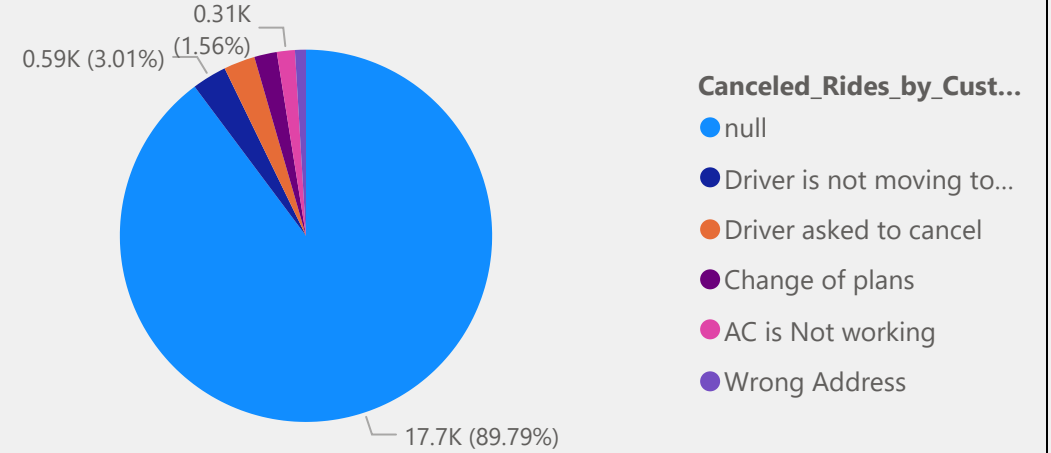
Cancelled Booking

3M

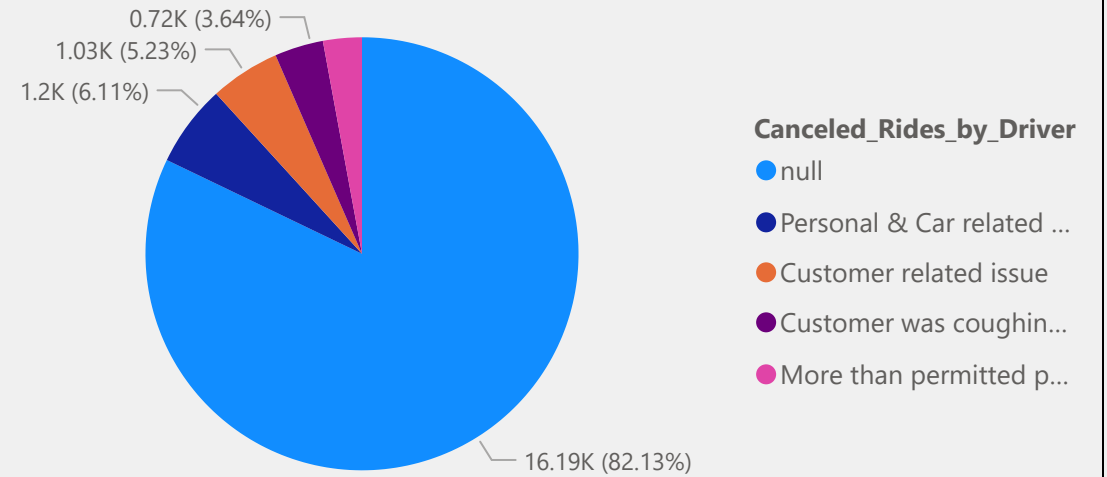
Cancellation Rate

28.08

Cancelled Ride By Costumer



cancelled Ride By Driver





Overall



Vehicle
Type



Revenue










Cancellati
on










Ratings

Driver Rating

 Prime Sedan	 Prime SUV	 Prime Plus	 Mini	 Auto	 Bike	 E-Bike
4.00	4.00	4.01	3.99	4.00	3.99	4.00

Customer Rating

 Prime Sedan	 Prime SUV	 Prime Plus	 Mini	 Auto	 Bike	 E-Bike
3.99	3.98	4.00	4.02	4.00	3.98	3.98