

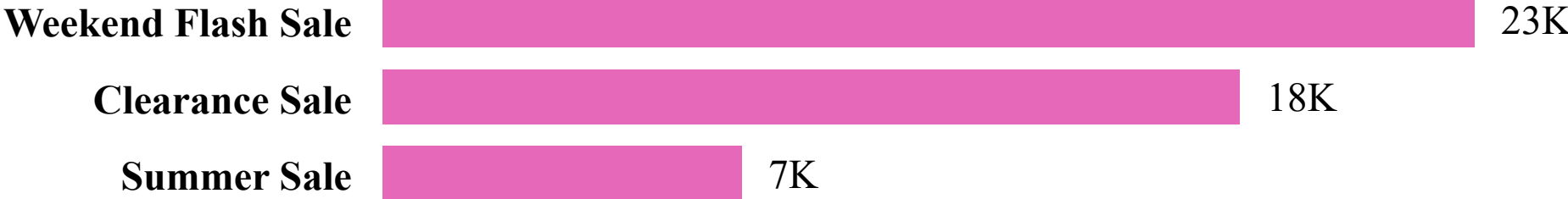


[See details](#)

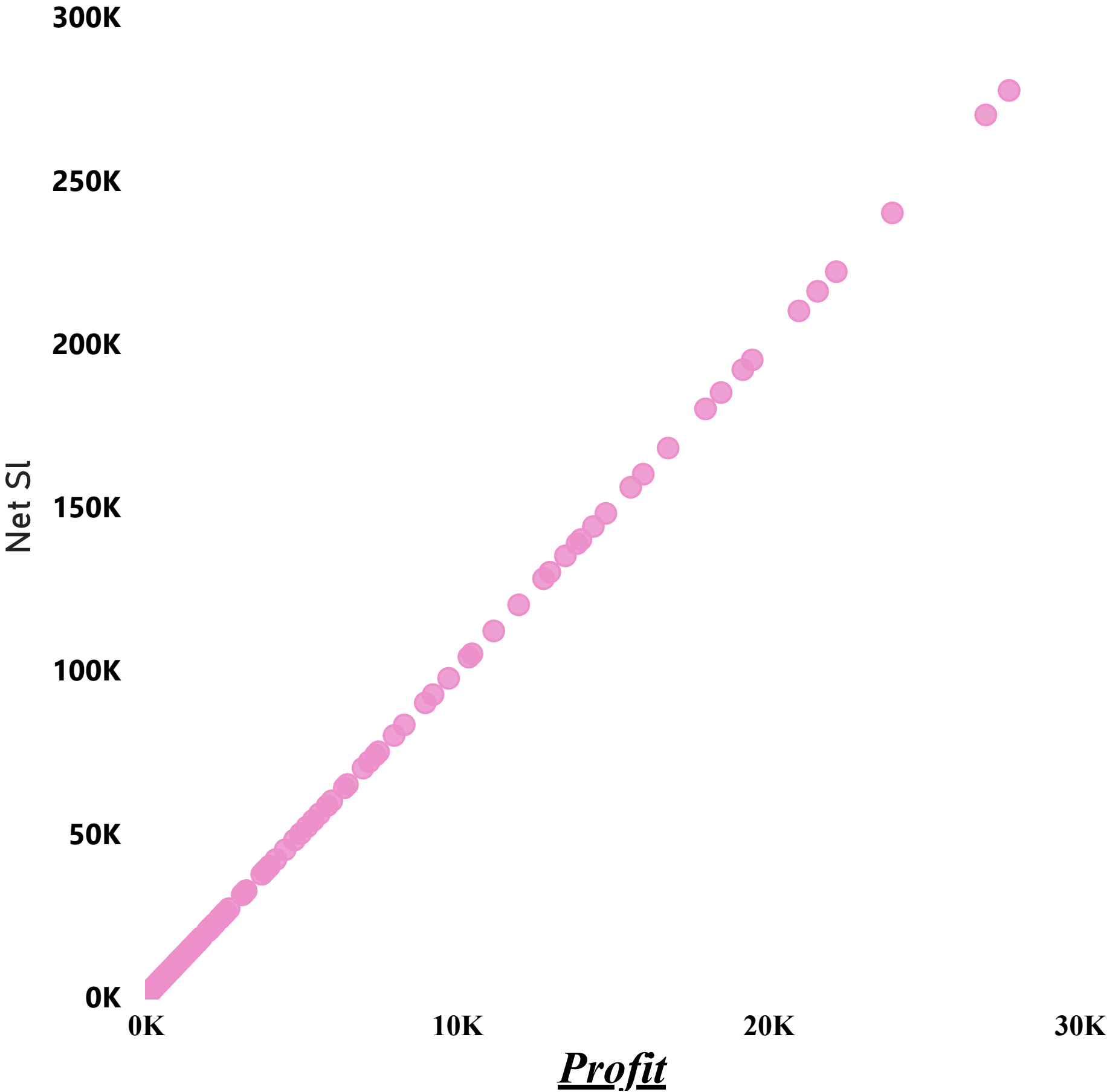
3510

Number of Order

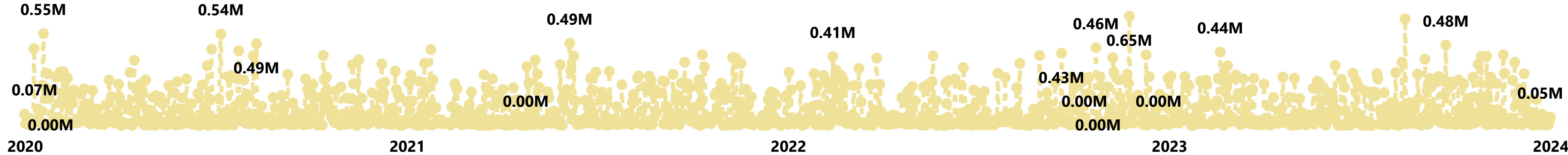
Average of Discount by Promotion Categories



Profit Vs Net Sales



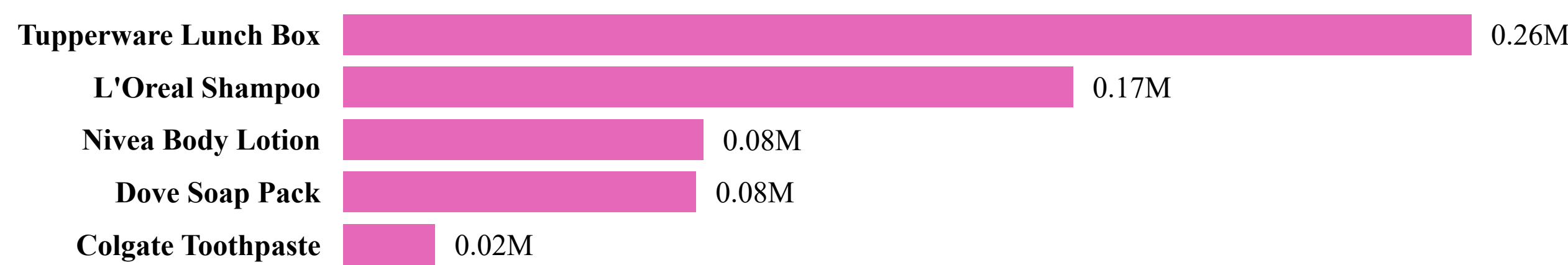
Salea Trends By period



Top 5 Product by Sales



Bottom 5 Product by Sales



Top 5 Product by Quantity



Bottom 5 Product by Quantity



Top 5 Product by Profit



Bottom 5 Product by Profit



Date Filter 1

01-01-2020 

31-12-2024 



Date Filter 2


01-01-2020 

31-12-2024 




Total Sales

● Sales 1 ● Sales 2




Total Profit

● Profit 1 ● Profit 2



Total Quantity Sold

● Quantity 1 ● Quantity 2



Date Filter 1

01-01-2020



01-01-2024





Total Sales



Total Profit



Total Quantity Sold



Date Filter 2

01-01-2020



01-01-2024





Total Sales



Total Profit



Total Quantity Sold



Date

All

Customer Name

All

Product Name

All

Promotion Name

All

CustomerID	Order ID	Product ID	PromotionID	Date (dd/mm/yyyy)	Discount	Discount Percentage	Net Sales	Price Per Unit (INR)	Profit	Total Sales
1	2250	P005	0	11 August 2022	0.00	0	2,77,497.00	92499	27,749.70	277497.00
1	2521	P005	0	27 October 2022	0.00	0	2,77,497.00	92499	27,749.70	277497.00
10	1244	P005	0	06 March 2023	0.00	0	2,77,497.00	92499	27,749.70	277497.00
12	600	P005	0	18 January 2021	0.00	0	2,77,497.00	92499	27,749.70	277497.00
15	1239	P005	0	16 March 2021	0.00	0	2,77,497.00	92499	27,749.70	277497.00
17	1208	P005	0	16 October 2022	0.00	0	2,77,497.00	92499	27,749.70	277497.00
18	1557	P005	0	28 June 2020	0.00	0	2,77,497.00	92499	27,749.70	277497.00
18	2055	P005	0	19 July 2023	0.00	0	2,77,497.00	92499	27,749.70	277497.00
18	3135	P005	0	07 December 2023	0.00	0	2,77,497.00	92499	27,749.70	277497.00
19	497	P005	0	26 September 2020	0.00	0	2,77,497.00	92499	27,749.70	277497.00
21	2497	P005	0	21 December 2020	0.00	0	2,77,497.00	92499	27,749.70	277497.00
21	3289	P005	0	21 July 2022	0.00	0	2,77,497.00	92499	27,749.70	277497.00
21	1501	P005	0	03 January 2023	0.00	0	2,77,497.00	92499	27,749.70	277497.00
22	2737	P005	0	24 October 2023	0.00	0	2,77,497.00	92499	27,749.70	277497.00
24	1943	P005	0	04 June 2020	0.00	0	2,77,497.00	92499	27,749.70	277497.00
24	2848	P005	0	24 July 2020	0.00	0	2,77,497.00	92499	27,749.70	277497.00
24	627	P005	0	28 February 2023	0.00	0	2,77,497.00	92499	27,749.70	277497.00
Total					71,86,162.40	19880	12,23,07,912.60	61861040	1,22,30,791.26	12949407.86