

# Cucumber Report

Nov 27, 2023, 12:35:13 PM

**Start : Nov 27, 12:35:11.346 PM**

**End : Nov 27, 12:35:11.482 PM**

**Duration : 0.136 s**

*Features*

*Scenarios*

*Steps*

**PASSED - 0**

**FAILED - 8**

**SKIPPED - 0**

**PASSED - 0**

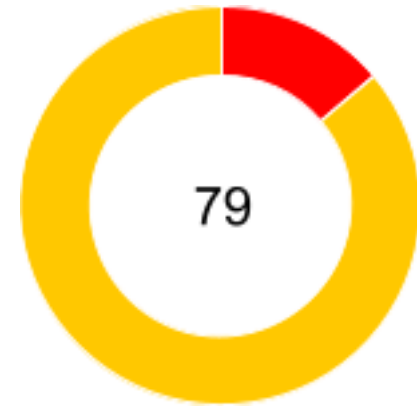
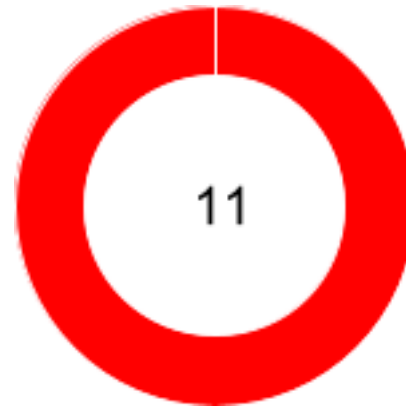
**FAILED - 11**

**SKIPPED - 0**

**PASSED - 0**

**FAILED - 11**

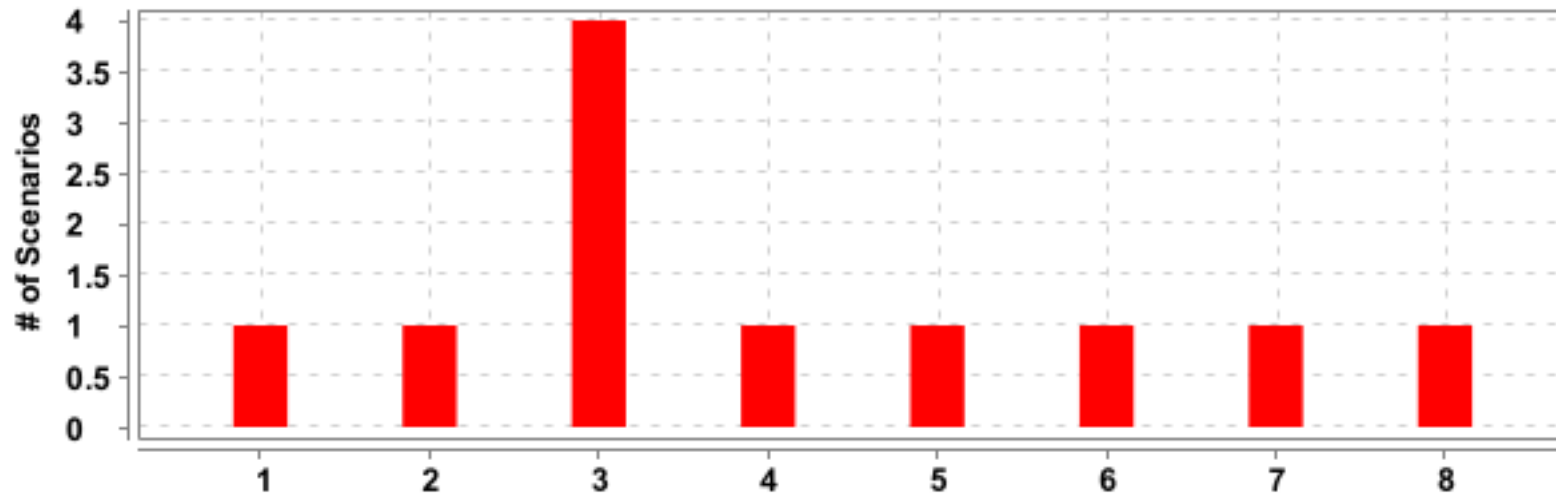
**SKIPPED - 68**



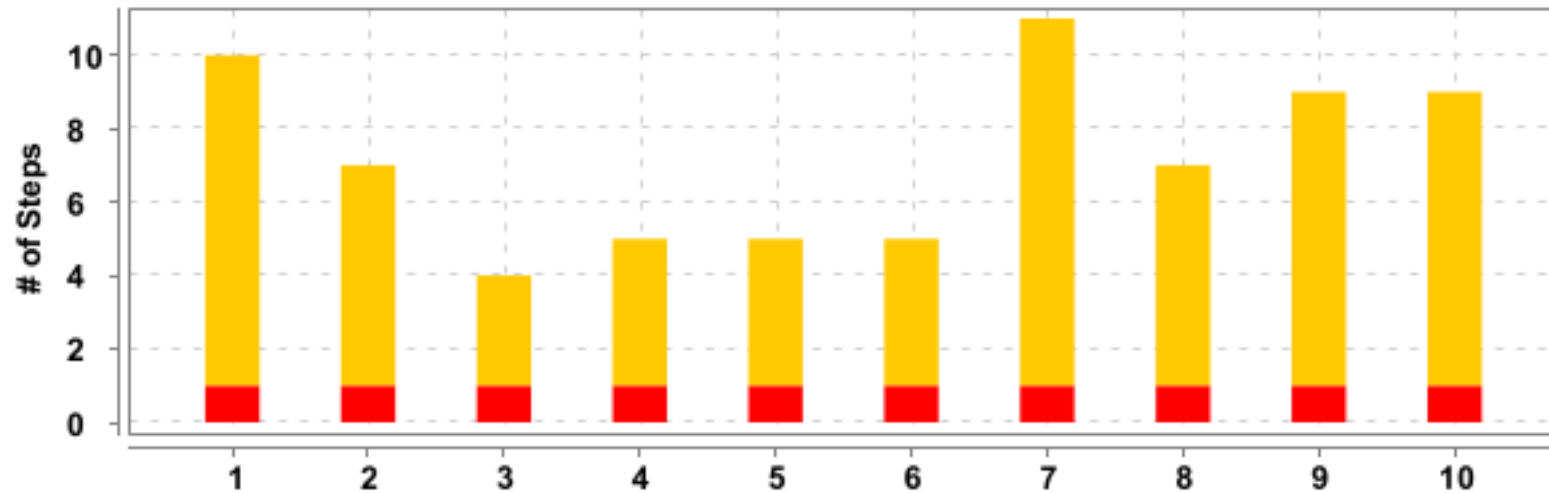
Feature		Scenario				Step			
Name	Duration	T	P	F	S	T	P	F	S
<u>Entering the Employee details</u>	0.025 s	1	0	1	0	10	0	1	9
<u>Adding the leave reason</u>	0.006 s	1	0	1	0	7	0	1	6
<u>Login an account in user website</u>	0.028 s	4	0	4	0	19	0	4	15
<u>Trying to add new organization structure to orangeHRM</u>	0.003 s	1	0	1	0	11	0	1	10
<u>Acessing the new user</u>	0.003 s	1	0	1	0	7	0	1	6
<u>Login an account in user website</u>	0.003 s	1	0	1	0	9	0	1	8
<u>Login an account in user website</u>	0.002 s	1	0	1	0	9	0	1	8
<u>Login an account in user website</u>	0.002 s	1	0	1	0	7	0	1	6

#	Feature Name	Scenario Name
1	<u>Entering the Employee details</u>	<u>Adding Employee Status</u>
2	<u>Adding the leave reason</u>	<u>Adding the leave details to the category</u>
3	<u>Login an account in user website</u>	<u>Login with valid credentials</u>
4		<u>Login with invalid credentials</u>
5		<u>Login with invalid credentials</u>
6		<u>Login with invalid credentials</u>
7	<u>Trying to add new organization structure to orangeHRM</u>	<u>Adding new Organaization Structure</u>
8	<u>Acessing the new user</u>	<u>Adding new user in PIM</u>
9	<u>Login an account in user website</u>	<u>Adding new skill</u>
10		<u>Adding new customer to project info</u>
11		<u>Checking User Status is Enabled or not</u>

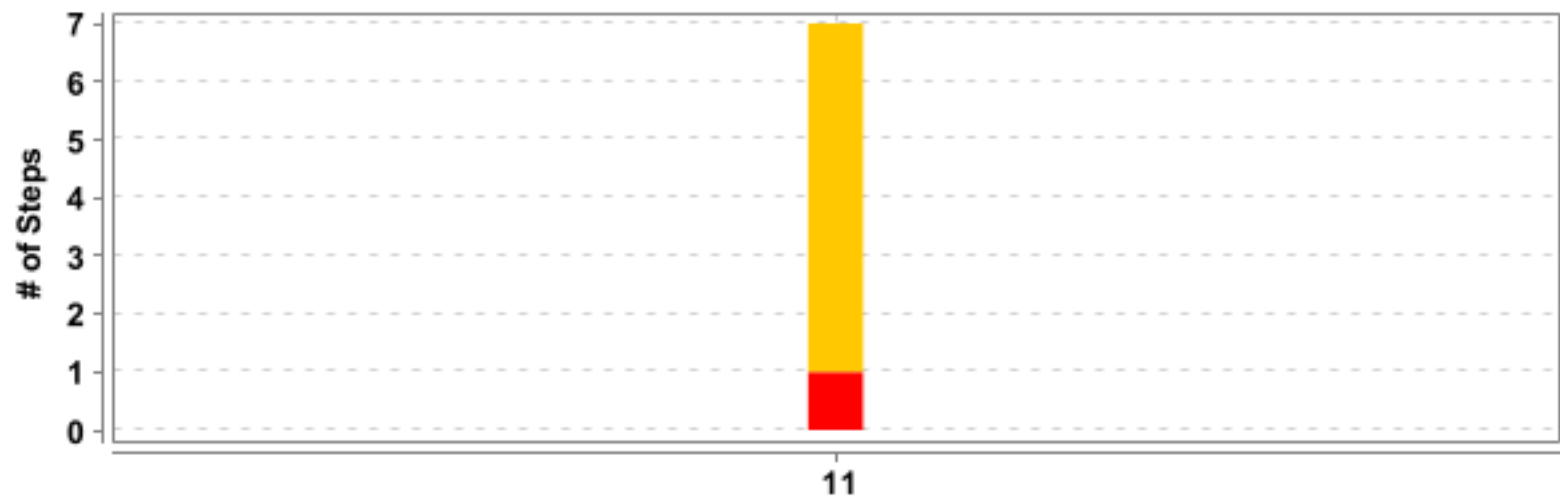
<b>TAG</b>	<b>Scenario</b>				<b>Feature</b>			
<b>Name</b>	<b><i>T</i></b>	<b><i>P</i></b>	<b><i>F</i></b>	<b><i>S</i></b>	<b><i>T</i></b>	<b><i>P</i></b>	<b><i>F</i></b>	<b><i>S</i></b>
@ValidCredentials	1	0	1	0	1	0	1	0
@InvalidCredentials	3	0	3	0	1	0	1	0



#	Feature Name	T	P	F	S	Duration
1	<u>Entering the Employee details</u>	1	0	1	0	0.025 s
2	<u>Adding the leave reason</u>	1	0	1	0	0.006 s
3	<u>Login an account in user website</u>	4	0	4	0	0.028 s
4	<u>Trying to add new organization structure to orangeHRM</u>	1	0	1	0	0.003 s
5	<u>Acessing the new user</u>	1	0	1	0	0.003 s
6	<u>Login an account in user website</u>	1	0	1	0	0.003 s
7	<u>Login an account in user website</u>	1	0	1	0	0.002 s
8	<u>Login an account in user website</u>	1	0	1	0	0.002 s


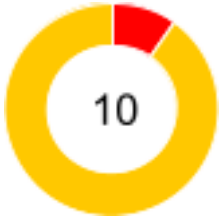


#	Feature Name	Scenario Name	T	P	F	S	Duration
1	<u>Entering the Employee details</u>	<u>Adding Employee Status</u>	10	0	1	9	0.019 s
2	<u>Adding the leave reason</u>	<u>Adding the leave details to the category</u>	7	0	1	6	0.003 s
3	<u>Login an account in user website</u>	<u>Login with valid credentials</u>	4	0	1	3	0.004 s
4		<u>Login with invalid credentials</u>	5	0	1	4	0.003 s
5		<u>Login with invalid credentials</u>	5	0	1	4	0.002 s
6		<u>Login with invalid credentials</u>	5	0	1	4	0.002 s
7	<u>Trying to add new organization structure to orangeHRM</u>	<u>Adding new Organaization Structure</u>	11	0	1	10	0.003 s
8	<u>Acessing the new user</u>	<u>Adding new user in PIM</u>	7	0	1	6	0.002 s
9	<u>Login an account in user website</u>	<u>Adding new skill</u>	9	0	1	8	0.002 s
10		<u>Adding new customer to project info</u>	9	0	1	8	0.002 s

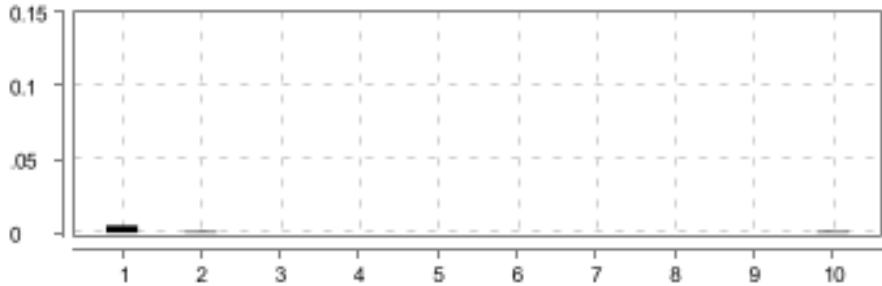
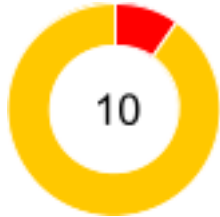


#	Feature Name	Scenario Name	T	P	F	S	Duration
11	Login an account in user website	Checking User Status is Enabled or not	7	0	1	6	0.001 s

## Entering the Employee details

<b>FAILED</b>	DURATION - 0.025 s	Scenarios Total - 1 Pass - 0 Fail - 1 Skip - 0		Steps Total - 10 Pass - 0 Fail - 1 Skip - 9	
/ 12:35:11.346 PM // 12:35:11.371 PM /					



## Adding Employee Status

<b>FAILED</b>	DURATION - 0.019 s		Steps Total - 10 Pass - 0 Fail - 1 Skip - 9	
/ 12:35:11.352 PM // 12:35:11.371 PM /				
Entering the Employee details				

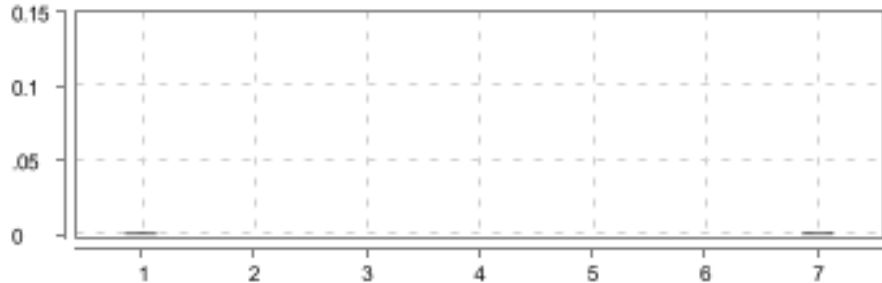

#	Step / Hook Details	Status	Duration
1	Given User is on the Website homepage	FAILED	0.005 s
	Step undefined		
2	When User enters the valid username and password	SKIPPED	0.001 s
3	And User clicks the login button	SKIPPED	0.000 s
4	And User clicks admin feature	SKIPPED	0.000 s
5	And User selects Job	SKIPPED	0.000 s
6	And User selects Employee Status	SKIPPED	0.000 s
7	And User Clicks on Add button	SKIPPED	0.000 s
8	And User Enters the Employee Status	SKIPPED	0.000 s
9	And User Clicks on Save button	SKIPPED	0.000 s
10	Then User Receives Successfully Saved message	SKIPPED	0.001 s

## Adding the leave reason




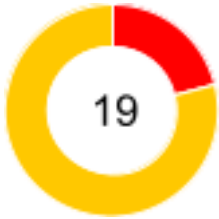
<b>FAILED</b>	DURATION - 0.006 s	Scenarios		Steps	
/ 12:35:11.394 PM // 12:35:11.400 PM /		Total - 1	1	Total - 7	7
		Pass - 0		Pass - 0	
		Fail - 1		Fail - 1	
		Skip - 0		Skip - 6	

### Adding the leave details to the category

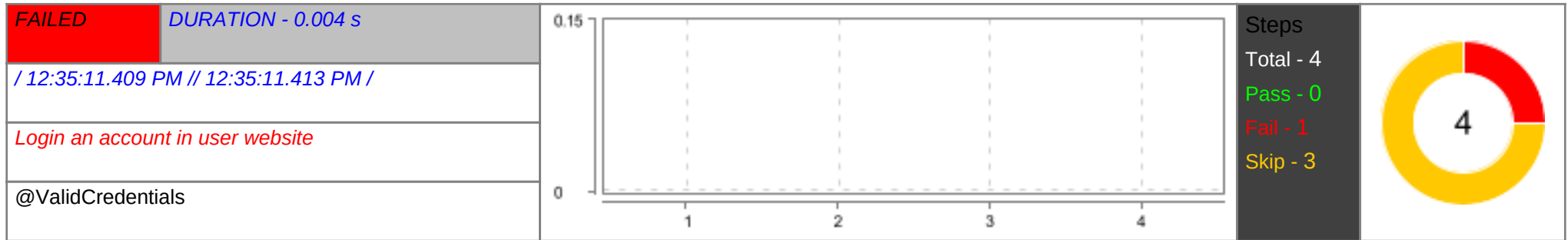
<div><div>FAILED</div><div>DURATION - 0.003 s</div></div>			Steps Total - 7 Pass - 0 Fail - 1 Skip - 6	
/ 12:35:11.397 PM // 12:35:11.400 PM /				
Adding the leave reason				

#	Step / Hook Details	Status	Duration
1	Given User is on the Website homepage	FAILED	0.001 s
	Step undefined		
2	When User enters the valid username and password	SKIPPED	0.000 s
3	And User clicks the login button	SKIPPED	0.000 s
4	And User clicks the leave feature	SKIPPED	0.000 s
5	And user clicks to the configure to the field	SKIPPED	0.000 s
6	And user Creates new leave type using sheetname "sheet1" and rownumber 0	SKIPPED	0.000 s
7	Then user sees the adding the leave page switching	SKIPPED	0.001 s

### Login an account in user website

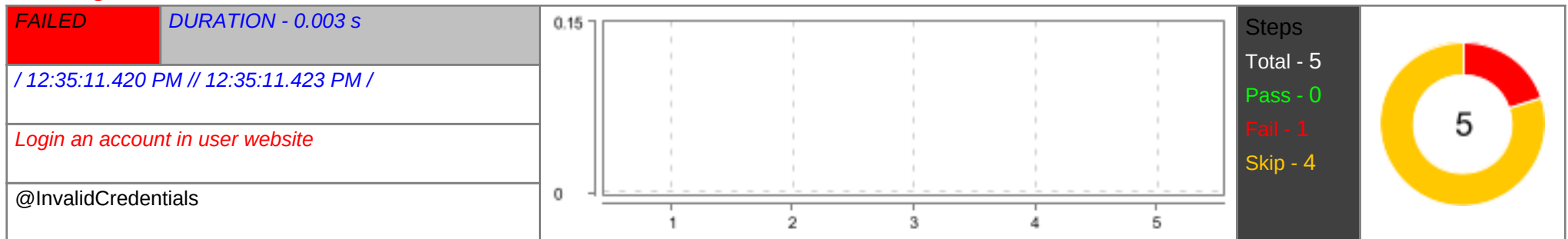
<b>FAILED</b>	DURATION - 0.028 s	Scenarios		Steps	
/ 12:35:11.409 PM // 12:35:11.437 PM /		Total - 4	4	Total - 19	19
		Pass - 0		Pass - 0	
		Fail - 4		Fail - 4	
		Skip - 0		Skip - 15	

### Login with valid credentials



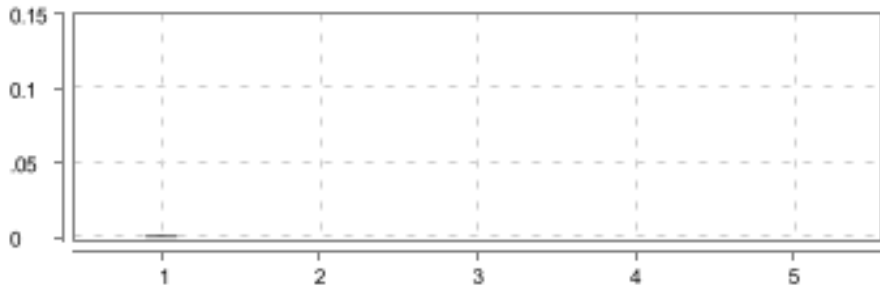
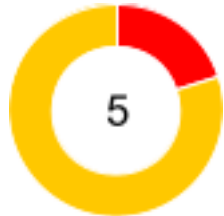
#	Step / Hook Details	Status	Duration
1	Given User is on the Website homepage	FAILED	0.000 s
	Step undefined		
2	When User enters the valid username and password	SKIPPED	0.000 s
3	And User clicks the login button	SKIPPED	0.000 s
4	Then User sees the login successful message	SKIPPED	0.000 s

### Login with invalid credentials



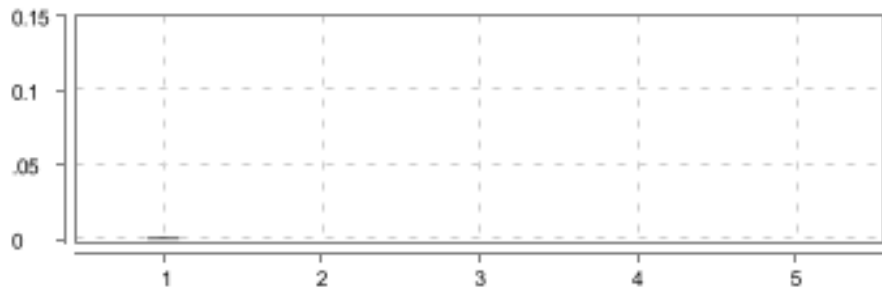

#	Step / Hook Details	Status	Duration
1	Given User is on the Website homepage	FAILED	0.000 s
	Step undefined		
2	When User enters the invalid username "Admin1"	SKIPPED	0.000 s
3	And User enters the invalid password "admin1"	SKIPPED	0.000 s
4	And User clicks the login button	SKIPPED	0.000 s
5	Then Login is unsuccessful with error messages	SKIPPED	0.000 s

## Login with invalid credentials

<div>FAILED</div> <div>DURATION - 0.002 s</div>			<div>Steps</div> <div>Total - 5</div> <div>Pass - 0</div> <div>Fail - 1</div> <div>Skip - 4</div>	
/ 12:35:11.428 PM // 12:35:11.430 PM /				
Login an account in user website				
@InvalidCredentials				


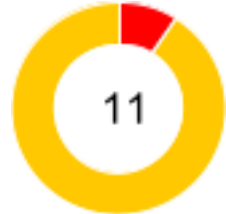
#	Step / Hook Details	Status	Duration
1	Given User is on the Website homepage	FAILED	0.001 s
	Step undefined		
2	When User enters the invalid username "admin123"	SKIPPED	0.000 s
3	And User enters the invalid password "admin"	SKIPPED	0.000 s
4	And User clicks the login button	SKIPPED	0.000 s
5	Then Login is unsuccessful with error messages	SKIPPED	0.000 s

## Login with invalid credentials

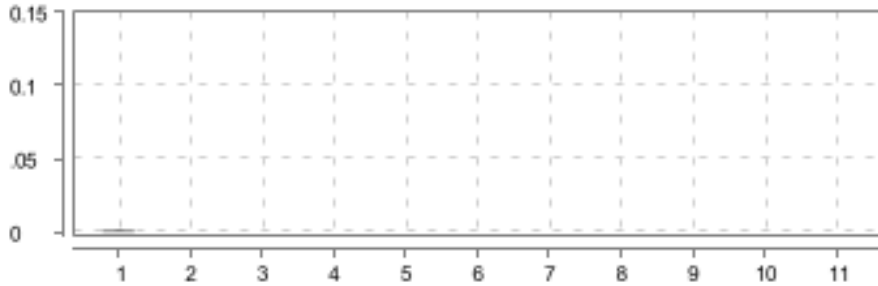
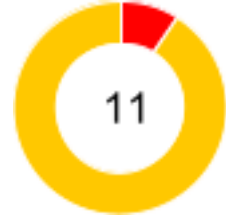
<div>FAILED</div> <div>DURATION - 0.002 s</div>			<div>Steps</div> <div>Total - 5</div> <div>Pass - 0</div> <div>Fail - 1</div> <div>Skip - 4</div>	
/ 12:35:11.435 PM // 12:35:11.437 PM /				
Login an account in user website				
@InvalidCredentials				

#	Step / Hook Details	Status	Duration
1	Given User is on the Website homepage	FAILED	0.001 s
	Step undefined		
2	When User enters the invalid username "Aaddm"	SKIPPED	0.000 s
3	And User enters the invalid password "min123"	SKIPPED	0.000 s
4	And User clicks the login button	SKIPPED	0.000 s
5	Then Login is unsuccessful with error messages	SKIPPED	0.000 s

## Trying to add new organization structure to orangeHRM



<b>FAILED</b>	DURATION - 0.003 s	Scenarios Total - 1 Pass - 0 Fail - 1 Skip - 0		Steps Total - 11 Pass - 0 Fail - 1 Skip - 10	
/ 12:35:11.446 PM // 12:35:11.449 PM /					

## Adding new Organaization Structure

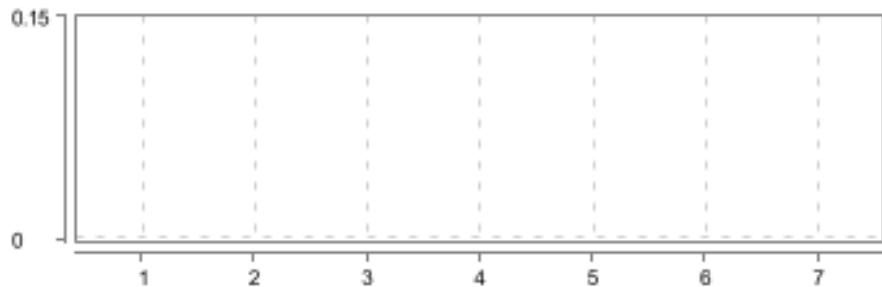

<b>FAILED</b>	DURATION - 0.003 s		Steps Total - 11 Pass - 0 Fail - 1 Skip - 10	
/ 12:35:11.446 PM // 12:35:11.449 PM /				
Trying to add new organization structure to orangeHRM				

#	Step / Hook Details	Status	Duration
1	Given User is on the Website homepage	FAILED	0.001 s
	Step undefined		
2	When User enters the valid username and password	SKIPPED	0.000 s
3	And User clicks the login button	SKIPPED	0.000 s
4	And User clicks admin feature	SKIPPED	0.000 s
5	And user selects Organization category	SKIPPED	0.000 s
6	And User selects Structure in organaization category	SKIPPED	0.000 s
7	And User enables Edit function	SKIPPED	0.000 s
8	And User clicks Add button	SKIPPED	0.000 s
9	And User enters unit identification using sheetname "sheet1" and rownumber 0	SKIPPED	0.000 s
10	And user clicks save	SKIPPED	0.000 s
11	Then User should be able to see structure added sucessfully	SKIPPED	0.000 s

## Acessing the new user



<b>FAILED</b>	DURATION - 0.003 s	Scenarios		Steps	
/ 12:35:11.455 PM // 12:35:11.458 PM /		Total - 1	1	Total - 7	7
		Pass - 0		Pass - 0	
		Fail - 1		Fail - 1	
		Skip - 0		Skip - 6	

### Adding new user in PIM

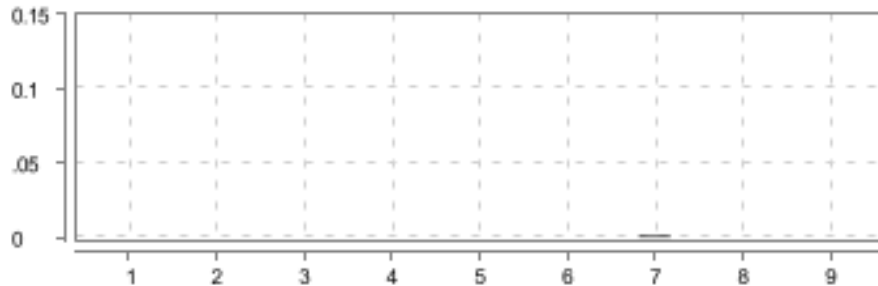

<div>FAILED</div> <div>DURATION - 0.002 s</div>			<div>Steps</div> <div>Total - 7</div> <div>Pass - 0</div> <div>Fail - 1</div> <div>Skip - 6</div>	
/ 12:35:11.456 PM // 12:35:11.458 PM /				
Accessing the new user				

#	Step / Hook Details	Status	Duration
1	Given User is on the Website homepage	FAILED	0.000 s
	Step undefined		
2	When User enters the valid username and password	SKIPPED	0.000 s
3	And User clicks the login button	SKIPPED	0.000 s
4	And User select the pim feature	SKIPPED	0.000 s
5	And Select the add employee category	SKIPPED	0.000 s
6	And User fills the add employee details using sheetname "sheet1" and rownumber 0	SKIPPED	0.000 s
7	Then User is able to see the new employee added details	SKIPPED	0.000 s

### Login an account in user website



<b>FAILED</b>	DURATION - 0.003 s	Scenarios		Steps	
/ 12:35:11.465 PM // 12:35:11.468 PM /		Total - 1	1	Total - 9	9
		Pass - 0		Pass - 0	
		Fail - 1		Fail - 1	
		Skip - 0		Skip - 8	

## Adding new skill

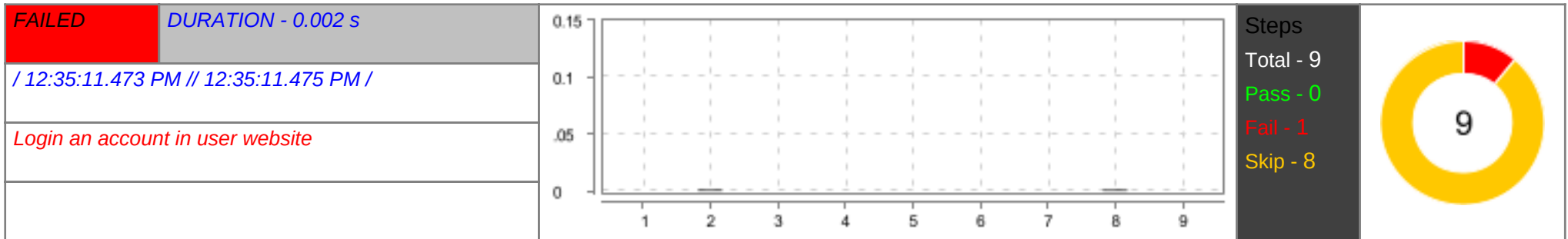
<div>FAILED</div> <div>DURATION - 0.002 s</div>		<div></div>	<div>Steps</div> <div>Total - 9</div> <div>Pass - 0</div> <div>Fail - 1</div> <div>Skip - 8</div>	<div></div>
/ 12:35:11.466 PM // 12:35:11.468 PM /				
Login an account in user website				

#	Step / Hook Details	Status	Duration
1	Given User is on the Website homepage	FAILED	0.000 s
	Step undefined		
2	When User enters the valid username and password	SKIPPED	0.000 s
3	And User clicks the login button	SKIPPED	0.000 s
4	And User clicks admin feature	SKIPPED	0.000 s
5	And user select the qualification category	SKIPPED	0.000 s
6	And user select the add skills category	SKIPPED	0.000 s
7	And user enter the details using sheetname "sheet1" and rownumber 0	SKIPPED	0.001 s
8	And user click save button	SKIPPED	0.000 s
9	Then user is able to see the added skilled details	SKIPPED	0.000 s

## Login an account in user website

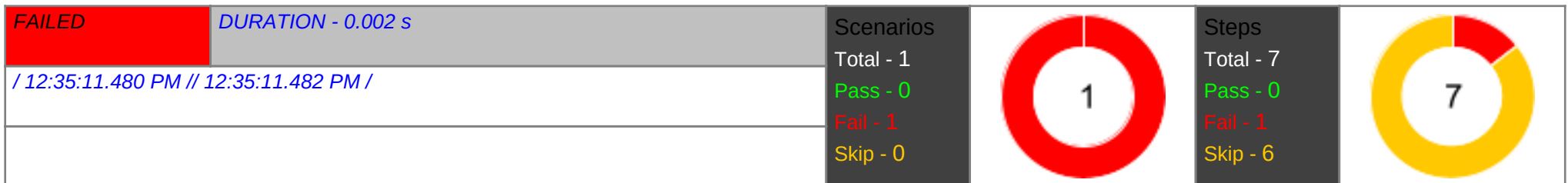
<div>FAILED</div> <div>DURATION - 0.002 s</div>		<div>Scenarios</div> <div>Total - 1</div> <div>Pass - 0</div> <div>Fail - 1</div> <div>Skip - 0</div>	<div></div>	<div>Steps</div> <div>Total - 9</div> <div>Pass - 0</div> <div>Fail - 1</div> <div>Skip - 8</div>	<div></div>
/ 12:35:11.473 PM // 12:35:11.475 PM /					

## Adding new customer to project info



#	Step / Hook Details	Status	Duration
1	Given User is on the Website homepage	FAILED	0.000 s
	Step undefined		
2	When User enters the valid username and password	SKIPPED	0.001 s
3	And User clicks the login button	SKIPPED	0.000 s
4	When user selects the time feature	SKIPPED	0.000 s
5	When user selects the projectinfo category	SKIPPED	0.000 s
6	When user selects the customer option	SKIPPED	0.000 s
7	When user clicks the add button	SKIPPED	0.000 s
8	When user adds the addcustomer name, description, and clicks the save button	SKIPPED	0.001 s
9	Then user sees the added customer details	SKIPPED	0.000 s

### Login an account in user website



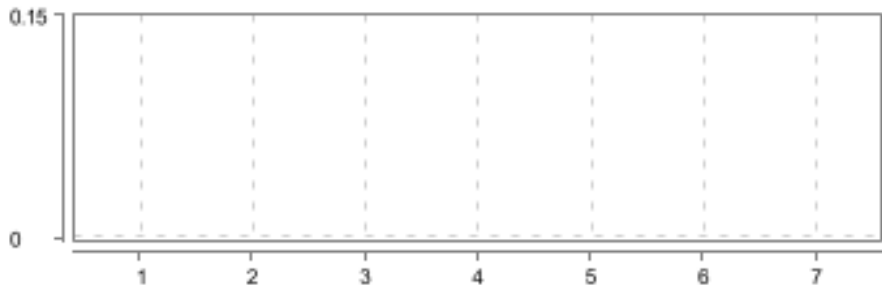
Checking User Status is Enabled or not

FAILED

DURATION - 0.001 s

/ 12:35:11.481 PM // 12:35:11.482 PM /

Login an account in user website




Steps

Total - 7

Pass - 0

Fail - 1

Skip - 6



#	Step / Hook Details	Status	Duration
1	Given User is on the Website homepage	FAILED	0.000 s
	Step undefined		
2	When User enters the valid username and password	SKIPPED	0.000 s
3	And User clicks the login button	SKIPPED	0.000 s
4	And User clicks admin feature	SKIPPED	0.000 s
5	And User the enters the username to Search	SKIPPED	0.000 s
6	And User the Clciks the savebutton	SKIPPED	0.000 s
7	Then User is Checking the Status of user is Enabled or not	SKIPPED	0.000 s