









































AtliQ hardwares




























FILTER

region	All
division	All
market	All



customer	2019	2020	2021	2021 vs 2020
Acclaimed Stores	1.4 M	2.9 M	10.9 M	 378%
All-Out		0.2 M	0.8 M	 496%
Amazon	12.2 M	37.5 M	82.1 M	 219%
Argos (Sainsbury's)	0.4 M	0.7 M	2.3 M	 306%
Atlas Stores	0.2 M	0.7 M	3.2 M	 470%
Atliq e Store	7.2 M	23.7 M	53.0 M	 224%
AtliQ Exclusive	9.6 M	17.7 M	61.1 M	 346%
BestBuy	0.9 M	1.8 M	6.3 M	 356%
Boulanger	0.2 M	0.8 M	4.1 M	 493%
Chip 7	0.6 M	1.3 M	5.5 M	 416%
Chiptec		0.4 M	3.0 M	 722%
Control	0.9 M	2.2 M	7.7 M	 349%
Coolblue	0.5 M	1.2 M	4.2 M	 360%
Costco	1.1 M	2.8 M	9.3 M	 337%
Croma	1.7 M	2.5 M	7.5 M	 305%
Currys (Dixons Carphone)	0.3 M	0.8 M	1.9 M	 247%
Digimarket	0.8 M	1.7 M	4.1 M	 241%
Ebay	2.6 M	6.3 M	15.2 M	 242%
Electricalsara Stores	0.1 M	0.6 M	1.9 M	 286%
Electricalsbea Stores		0.1 M	0.7 M	 505%
Electricalslance Stores	0.1 M	0.7 M	2.3 M	 313%
Electricalslytical	1.8 M	2.6 M	11.9 M	 457%
Electricalsocity	2.3 M	3.5 M	12.4 M	 359%
Electricalsquipo Stores	0.2 M	0.7 M	3.6 M	 535%
Elite	0.4 M	0.8 M	4.1 M	 496%
Elkjøp	0.5 M	1.3 M	5.2 M	 392%
Epic Stores	0.4 M	0.9 M	4.2 M	 446%
Euronics	0.4 M	0.9 M	3.9 M	 445%
Expert	0.8 M	1.8 M	6.4 M	 364%
Expression	1.7 M	3.0 M	9.8 M	 328%
Ezone	1.5 M	2.0 M	7.9 M	 392%
Flawless Stores	0.1 M	0.5 M	1.8 M	 396%
Flipkart	2.9 M	8.3 M	19.3 M	 231%
Fnac-Darty	0.5 M	0.8 M	2.9 M	 350%
Forward Stores	0.6 M	1.5 M	4.1 M	 272%
Girias	1.5 M	2.1 M	8.7 M	 419%
Info Stores	0.1 M	0.5 M	1.8 M	 384%
Insight	0.4 M	1.0 M	2.8 M	 272%
Integration Stores		0.2 M	1.4 M	 887%
Leader	4.7 M	6.0 M	18.8 M	 315%

AtliQ hardwares

Logic Stores	0.2 M	0.9 M	4.8 M		515%
Lotus	1.5 M	2.1 M	8.1 M		383%
Neptune	1.0 M	3.4 M	16.1 M		471%
Nomad Stores	0.5 M	1.6 M	4.0 M		247%
Notebillig	0.2 M	0.4 M	1.1 M		287%
Nova		0.0 M	0.4 M		2665%
Novus	1.9 M	3.7 M	9.9 M		264%
Otto	0.3 M	0.4 M	1.2 M		299%
Premium Stores	0.5 M	1.1 M	3.9 M		353%
Propel	1.6 M	2.5 M	10.8 M		441%
Radio Popular	0.5 M	1.5 M	5.3 M		363%
Radio Shack	0.8 M	1.7 M	5.4 M		312%
Reliance Digital	1.6 M	2.6 M	9.7 M		378%
Relief	0.4 M	1.0 M	4.1 M		404%
Sage	4.8 M	6.4 M	20.7 M		322%
Saturn	0.2 M	0.4 M	1.2 M		310%
Sorefoz	0.6 M	1.1 M	4.7 M		434%
Sound	0.6 M	1.7 M	4.4 M		260%
Staples	1.2 M	2.9 M	8.8 M		307%
Surface Stores	0.1 M	0.5 M	2.1 M		399%
Synthetic	1.9 M	4.4 M	12.2 M		276%
Taobao	0.2 M	1.3 M	3.3 M		249%
UniEuro	0.6 M	1.6 M	7.3 M		457%
Vijay Sales	1.7 M	2.1 M	8.5 M		398%
Viveks	1.6 M	2.2 M	7.8 M		348%
walmart	1.3 M	2.6 M	9.7 M		370%
Zone	0.3 M	1.6 M	5.3 M		336%
Grand Total	87.5 M	196.7 M	598.9 M		304%