



PUBLIC

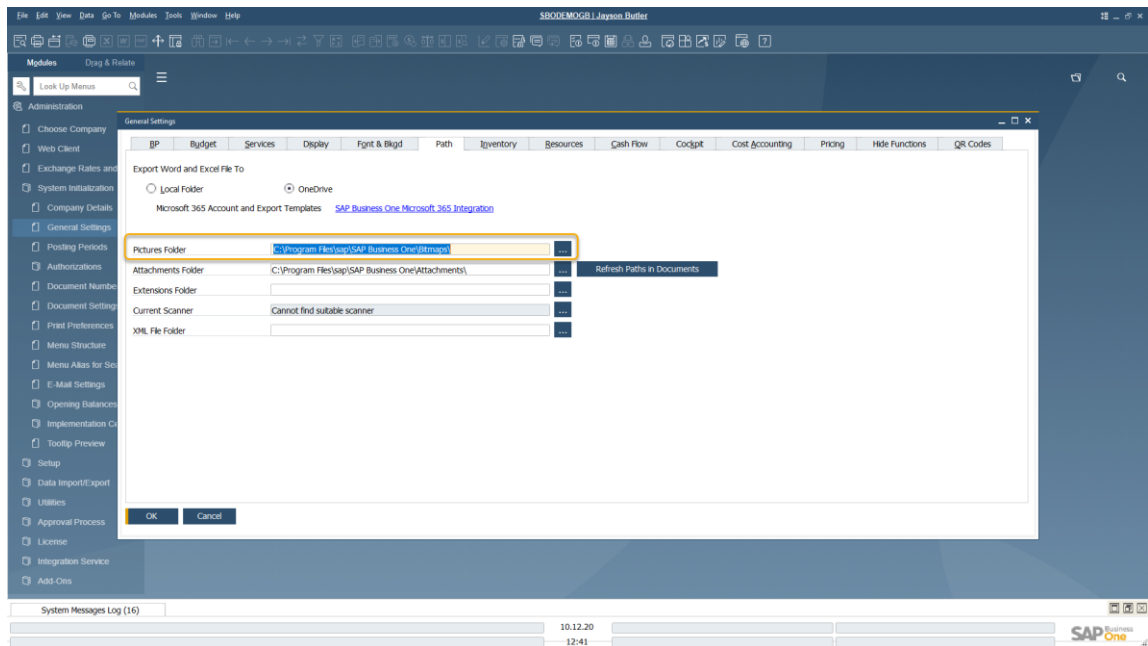
How to include item pictures in SAP Business One

THE BEST RUN

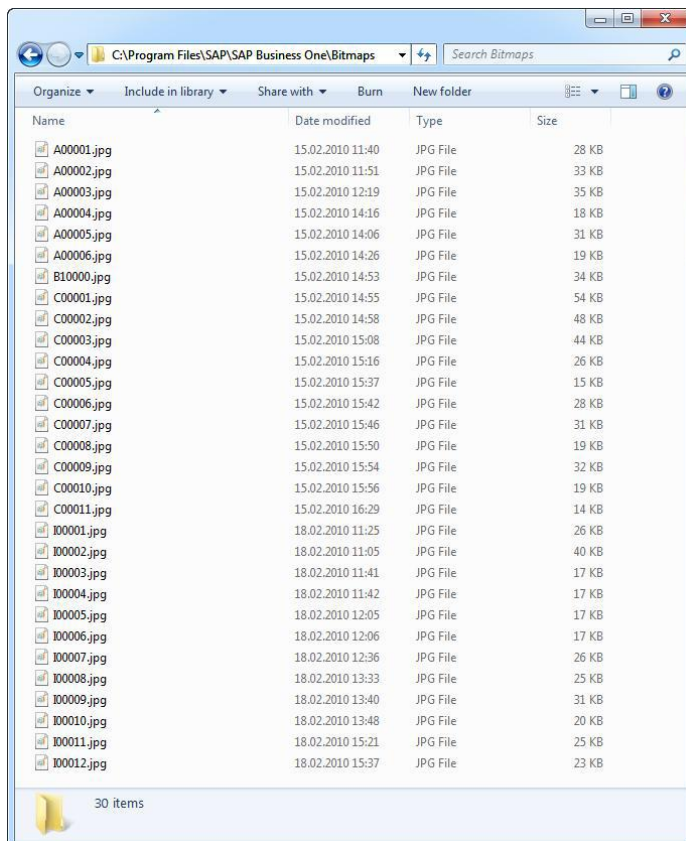


Procedure

1. Go to the demo DB: Administration->System Initialization->General Settings, under the Path tab, set the Pictures Folder that you want to store images, such as item pictures.

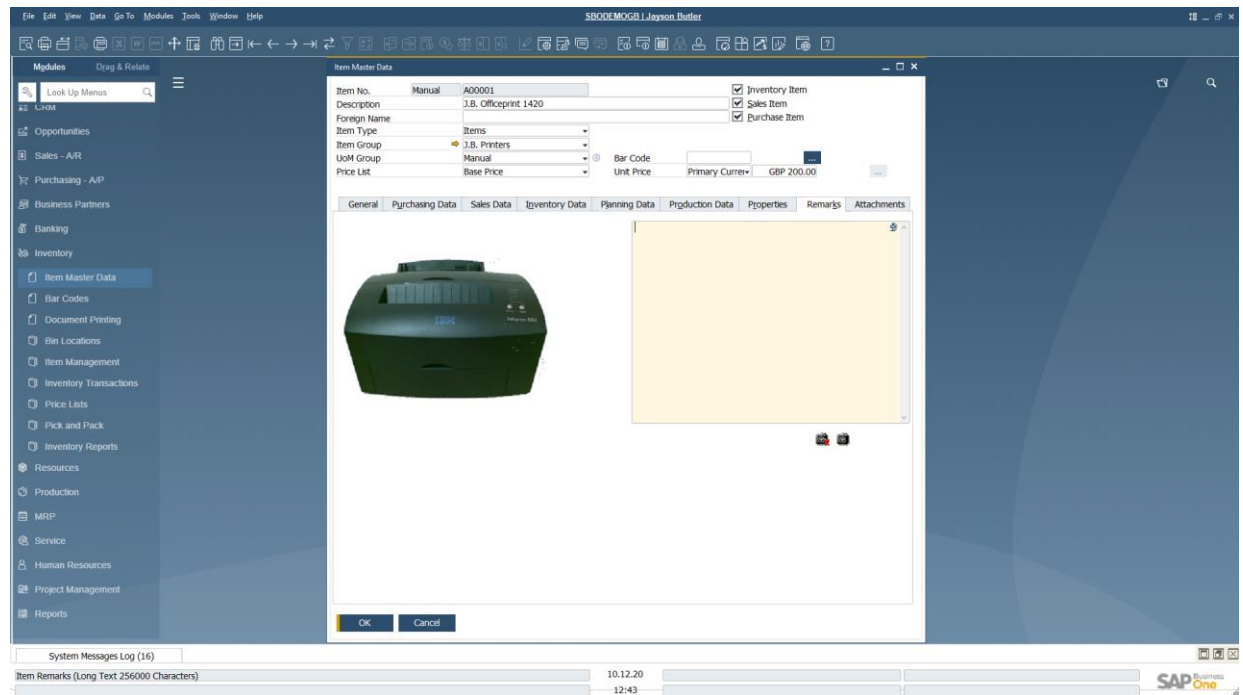


2. Extract the item pictures which are provided together with this guide to the 'Pictures Folder' path configured in step 1.







3. Preview item pictures in Item Master Data:

Go to the demo DB: Inventory→Item Master Data, check the existing items, like A00001, go to the 'Remarks' tab, there you can see the related item picture.



4. Example on how item pictures could benefit, by using a Crystal Report Layout which includes item pictures:

						Currency: \$
	Description	Quantity	UoM	Price	Tax %	Total
001	IBM Infoprint 1312	5		600.00	6.000	3,000.00
	Item Code: ➡ A00001					
						
002	IBM Infoprint 1222	5		300.00	6.000	1,500.00
	Item Code: ➡ A00002					
						
003	IBM Infoprint 1226	5		450.00	6.000	2,250.00
	Item Code: ➡ A00003					
						
004	HP Color Laser Jet 5	5		750.00	6.000	3,750.00
	Item Code: ➡ A00004					
						

www.sap.com/contactsap

© 2020 SAP SE or an SAP affiliate company. All rights reserved.

No part of this publication may be reproduced or transmitted in any form or for any purpose without the express permission of SAP SE or an SAP affiliate company.

The information contained herein may be changed without prior notice. Some software products marketed by SAP SE and its distributors contain proprietary software components of other software vendors. National product specifications may vary.

These materials are provided by SAP SE or an SAP affiliate company for informational purposes only, without representation or warranty of any kind, and SAP or its affiliated companies shall not be liable for errors or omissions with respect to the materials. The only warranties for SAP or SAP affiliate company products and services are those that are set forth in the express warranty statements accompanying such products and services, if any. Nothing herein should be construed as constituting an additional warranty.

In particular, SAP SE or its affiliated companies have no obligation to pursue any course of business outlined in this document or any related presentation, or to develop or release any functionality mentioned therein. This document, or any related presentation, and SAP SE's or its affiliated companies' strategy and possible future developments, products, and/or platform directions and functionality are all subject to change and may be changed by SAP SE or its affiliated companies at any time for any reason without notice. The information in this document is not a commitment, promise, or legal obligation to deliver any material, code, or functionality. All forward-looking statements are subject to various risks and uncertainties that could cause actual results to differ materially from expectations. Readers are cautioned not to place undue reliance on these forward-looking statements, and they should not be relied upon in making purchasing decisions.

SAP and other SAP products and services mentioned herein as well as their respective logos are trademarks or registered trademarks of SAP SE (or an SAP affiliate company) in Germany and other countries. All other product and service names mentioned are the trademarks of their respective companies. See www.sap.com/copyright for additional trademark information and notices.

THE BEST RUN

