



Finance Dashboard

₹617K

Income

18%

Expense %

17%

Savings %

₹ 103K

Net worth

All Time

₹617K

18%

17%

₹ 103K

Jan-22

Feb-22

Mar-22

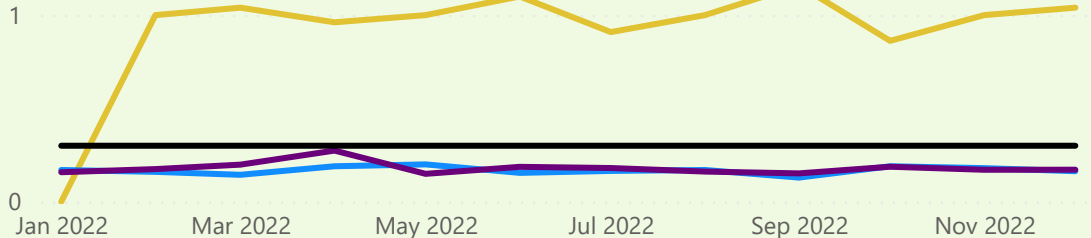
Apr-22

May-22

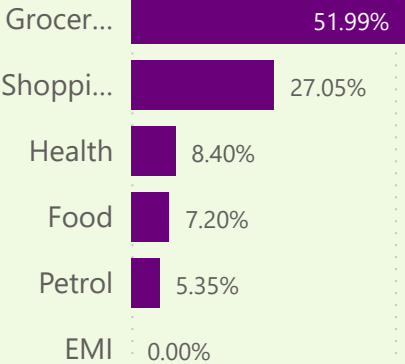


Income MoM % vs savings vs Expense

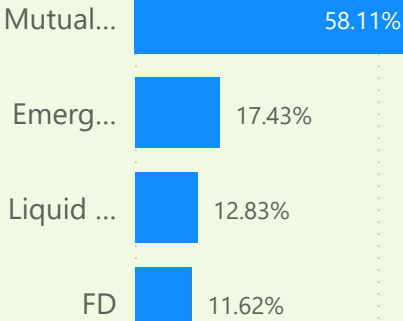
Income MoM % Savings % Expense % Savings_target



My Spending Pattern



My Savings Pattern



Finance table for every month

Type	January	February	March	April	May	June	July	August	S
Expense	₹ 7,900	₹ 8,740	₹ 10,330	₹ 13,700	₹ 7,470	₹ 10,279	₹ 9,026	₹ 8,075	
Savings	₹ 8,500	₹ 8,000	₹ 7,500	₹ 9,500	₹ 10,000	₹ 8,500	₹ 8,250	₹ 8,500	
Income	₹ 50,000	₹ 50,000	₹ 52,000	₹ 50,000	₹ 50,000	₹ 55,000	₹ 50,000	₹ 50,000	
Total	₹ 66,400	₹ 66,740	₹ 69,830	₹ 73,200	₹ 67,470	₹ 73,779	₹ 67,276	₹ 66,575	