

ROAD ACCIDENT ANALYSIS

All All

Total CY Casualties

195.7K

-11.89%

Total CY Accidents

144.4K

-11.70%

CY Fatal Casualties

2.9K

-33.29%

CY Serious Casualties

27.0K

-16.18%

CY Slight Casualties

165.8K

-10.65%

Casualties by vehicles



Agricultural
399



Bus
6573



Car
155804



Motorcycle
15610

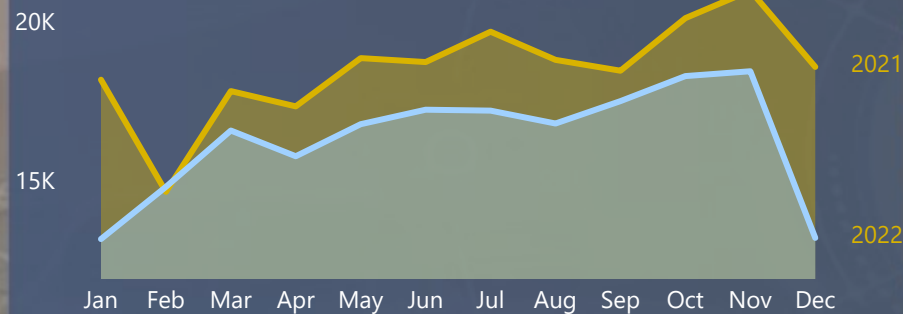


Other
1446

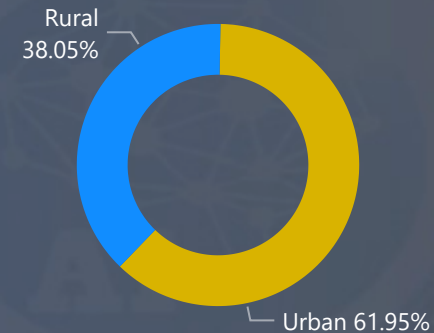


Vans
15905

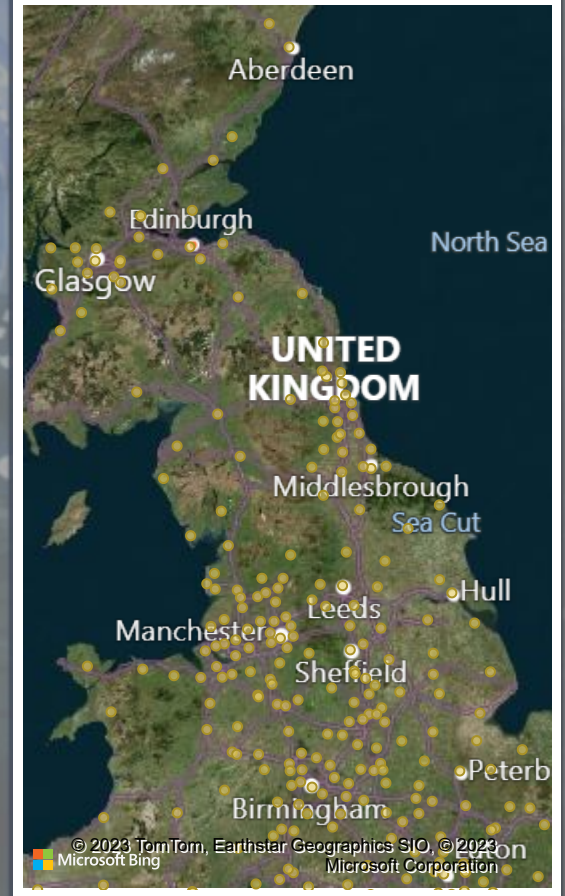
CY Casualties Vs PY Casualties monthly Trend



Casualties by Urban/ Rural



Casualties by Locations



Casualties by Road_Type



Casualties by light conditions

