

### FILTER PANEL

Outlet Location Type

All

Outlet Size

All

Item Type

All

\$1.20M

TOTAL SALES



\$141

AVG SALES



8523

NO OF ITEMS



3.9

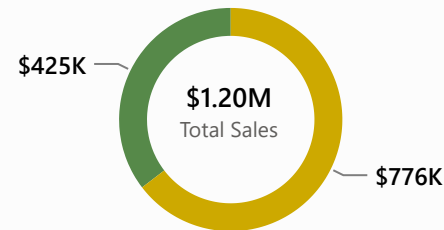
AVG RATING



Total Sales Avg Sales No of Items Avg Rating

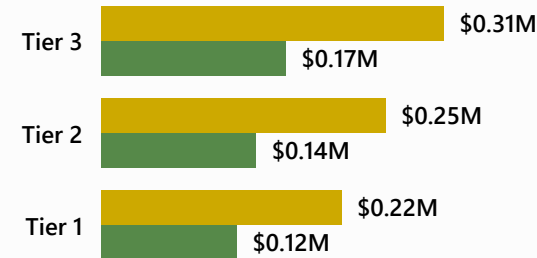
#### FAT CONTENT

Low Fat Regular

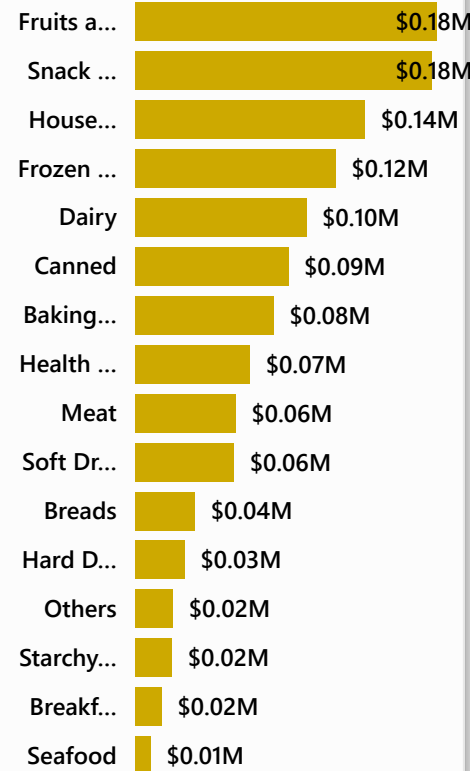


#### FAT BY OUTLET

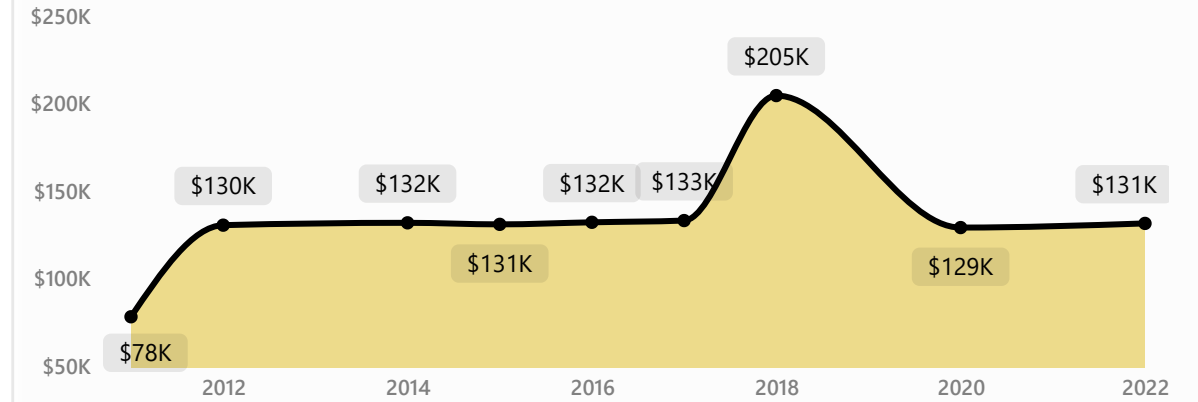
Low Fat Regular



#### ITEM TYPE

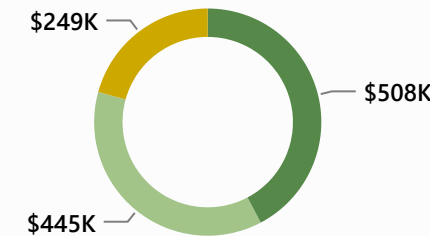


#### OUTLET ESTABLISHMENT YEAR

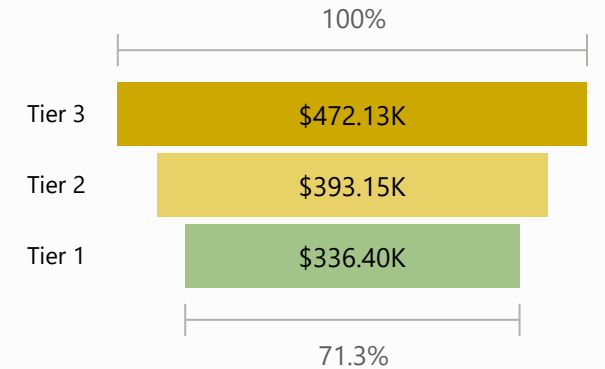


#### OUTLET SIZE

Medium Small High



#### OUTLET LOCATION



#### OUTLET TYPE

Outlet Type	Total Sales	No of Items	Avg Sales	Avg Rating	Item Visibility
Supermarket Type2	\$131.48K	928	\$142	3.9	0.06
Supermarket Type1	\$787.55K	5577	\$141	3.9	0.06
Grocery Store	\$151.94K	1083	\$140	3.9	0.10
Supermarket Type3	\$130.71K	935	\$140	3.9	0.06