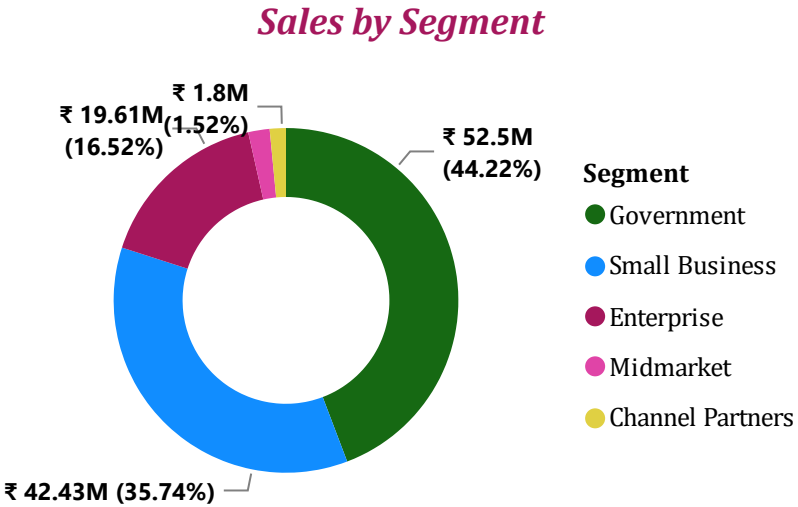


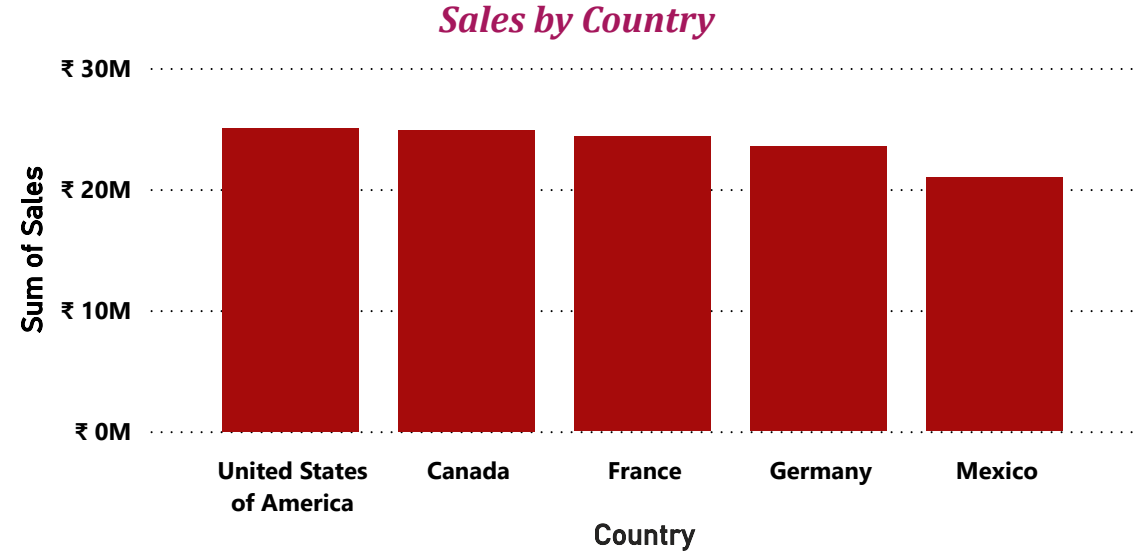
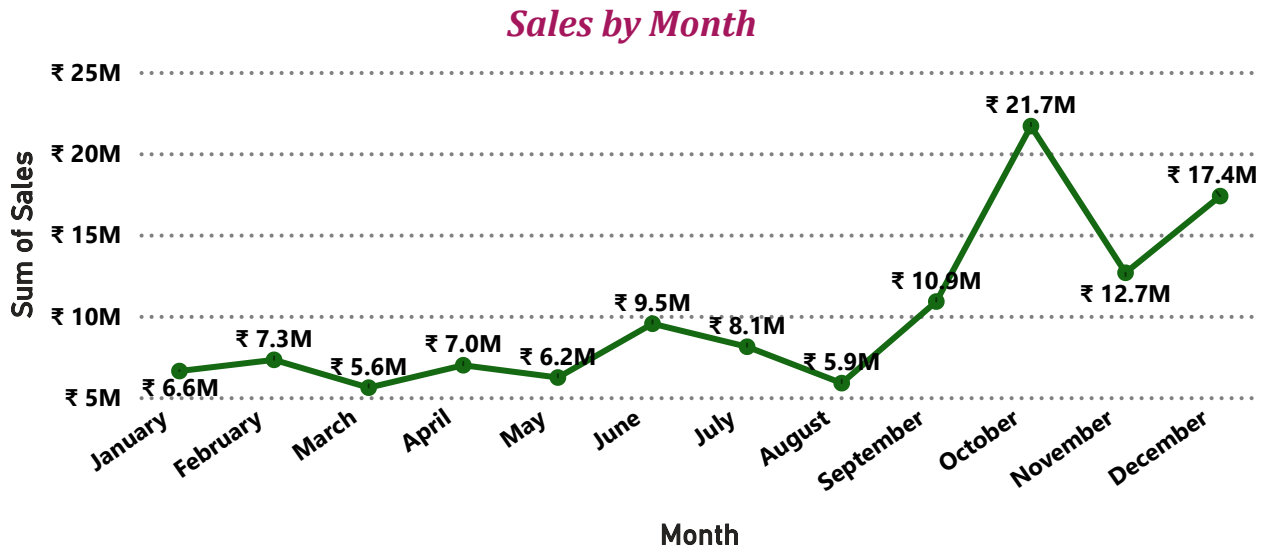
SALES EVALUATION

₹
118.73...
Sum of Sales



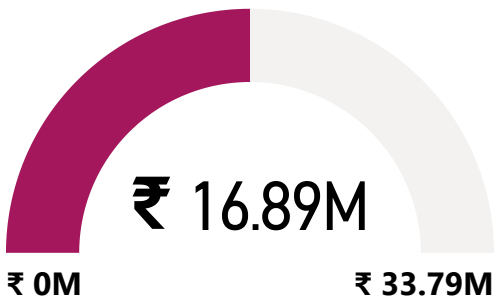
₹
127.93M
Sum of Gross Sales

₹
101.83M
Sum of COGS

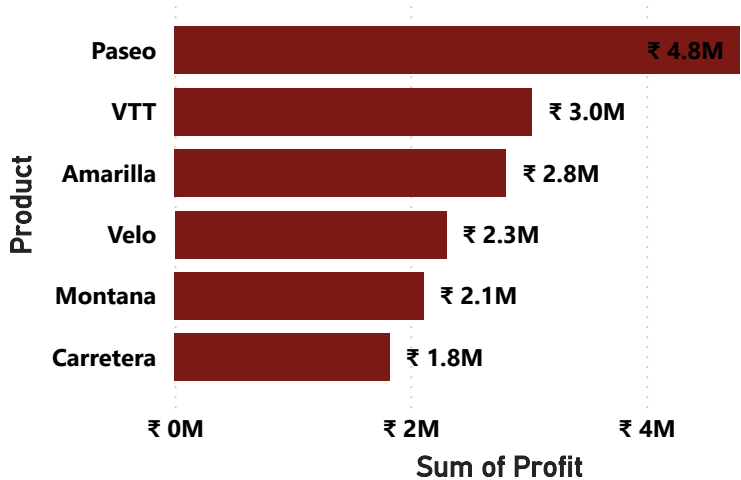


PROFIT EVALUATION

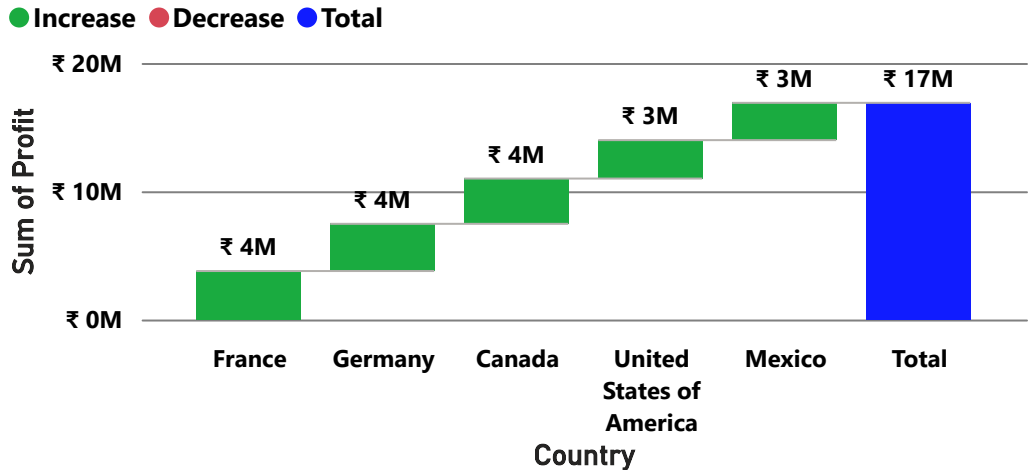
Sum of Profit



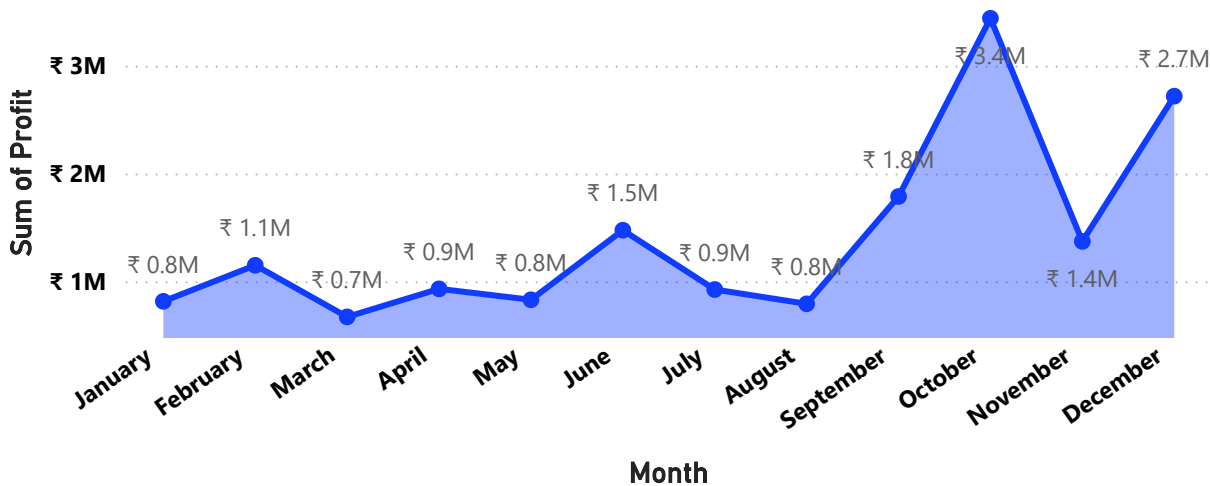
Profit by Product



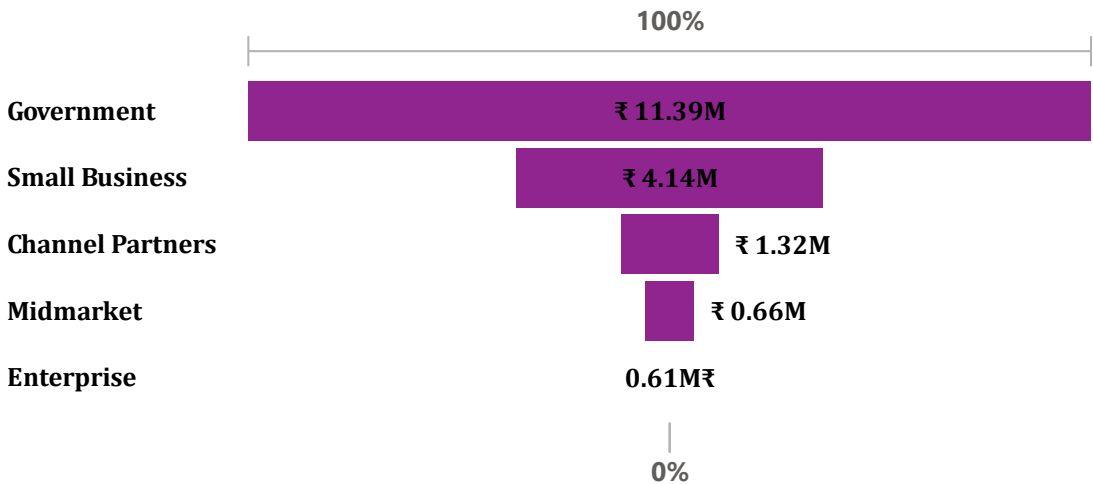
Profit by Country



Profit by Month

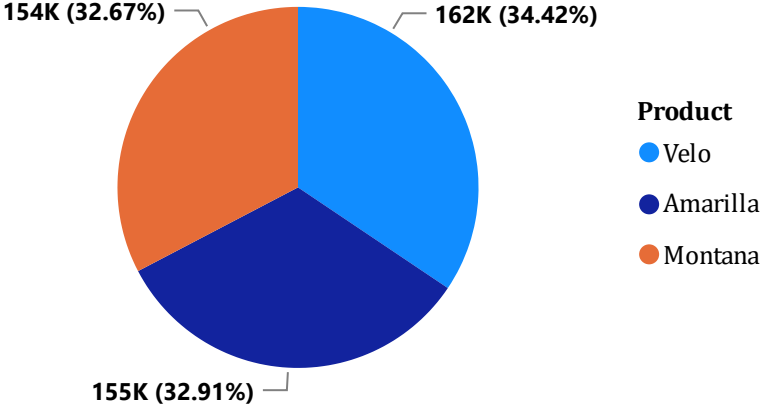


Profit by Segment

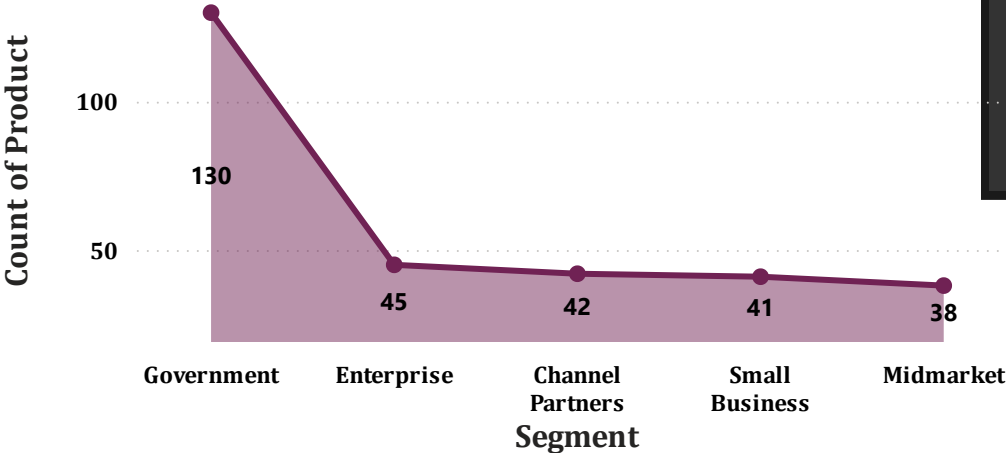


PRODUCT EVALUATION

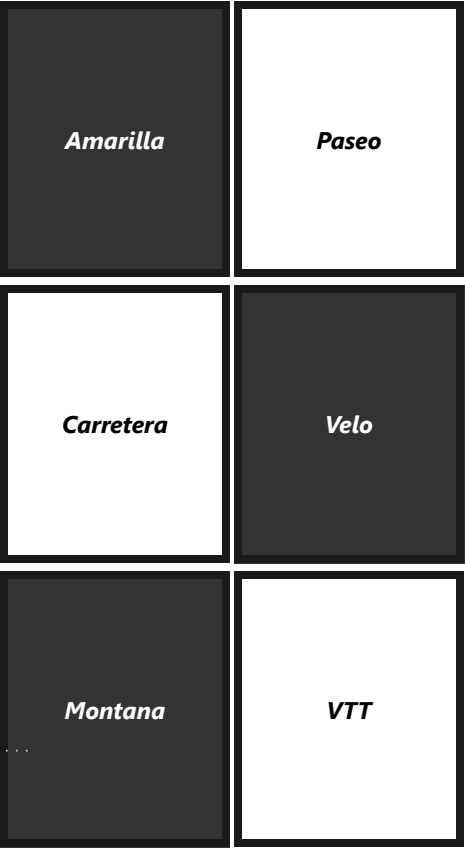
Sum of Unit Sold



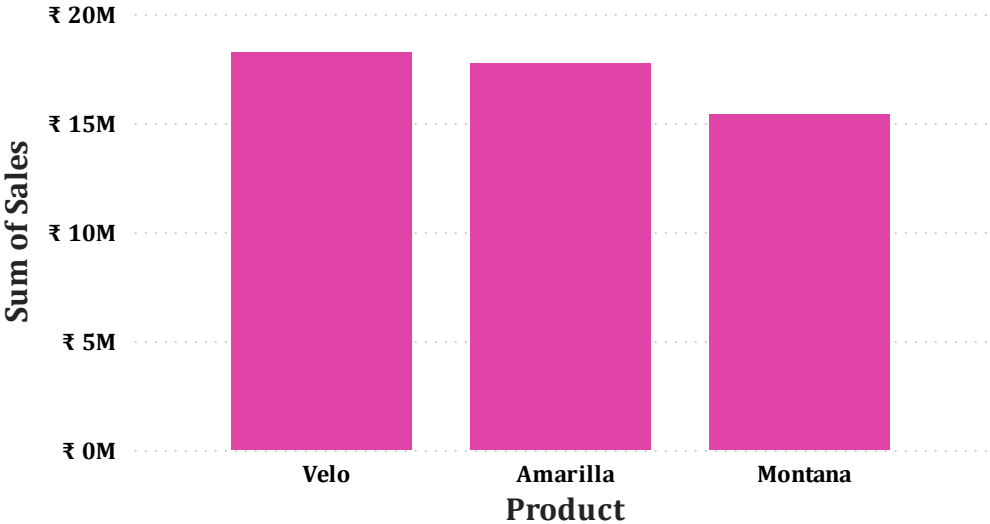
Product by Segment



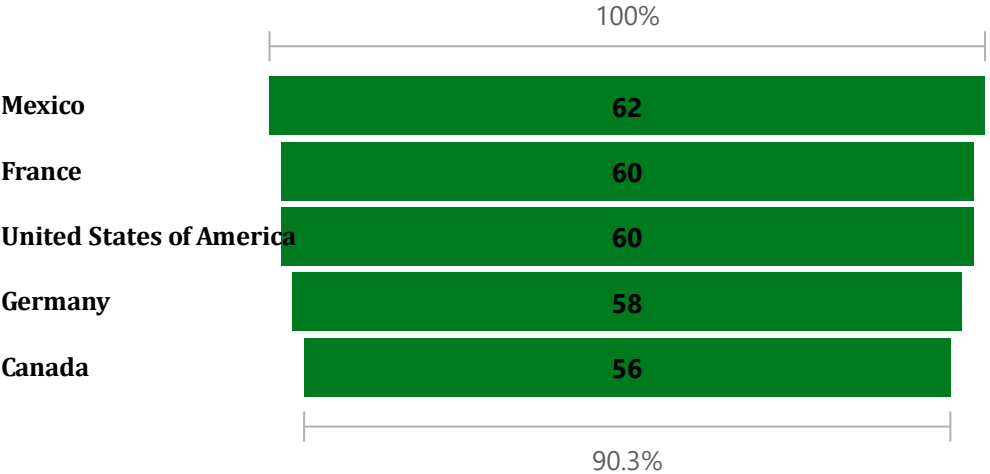
PRODUCT



Sales by Product



Product by Country



Year	Month	Sum of Sales
2013	September	₹ 44,84,000.03
2013	December	₹ 53,68,441.08
2014	November	₹ 53,84,214.2
2014	March	₹ 55,86,859.87
2014	August	₹ 58,64,622.42
2014	May	₹ 62,10,211.06
2014	September	₹ 63,98,697.24
2014	January	₹ 66,07,761.68
2014	April	₹ 69,64,775.07
2013	November	₹ 72,67,203.3
2014	February	₹ 72,97,531.39
2014	July	₹ 81,02,920.18
2013	October	₹ 92,95,611.1
2014	June	₹ 95,18,893.82
2014	December	₹ 1,19,98,787.9
Total		₹ 11,87,26,350.26

Year	Month	Sum of Profit
2013	September	₹ 7,63,603.03
2013	October	₹ 16,57,795.1
2013	November	₹ 7,65,502.3
2013	December	₹ 6,91,564.08
2014	January	₹ 8,14,028.68
2014	February	₹ 11,48,547.39
2014	March	₹ 6,69,866.87
2014	April	₹ 9,29,984.57
2014	May	₹ 8,28,640.06
2014	June	₹ 14,73,753.82
2014	July	₹ 9,23,865.68
2014	August	₹ 7,91,066.42
2014	September	₹ 10,23,132.24
2014	October	₹ 17,81,985.92
2014	November	₹ 6,04,600.2
Total		₹ 1,68,93,702.26

Year	Month	Product	Sum of Units Sold
2014	December	Paseo	33763
2014	October	Paseo	29623
2013	October	Paseo	26789
2014	June	Paseo	25598
2014	April	Paseo	23652
2014	January	Paseo	23597
2014	July	Paseo	22638
2013	November	Paseo	20812
2013	December	Paseo	18856
2014	August	Paseo	18834
2014	October	VTT	18112
2014	June	VTT	17642
2013	October	Montana	17608
2014	September	Paseo	17416
Total			1125806

