

Sub-Category

- ☐ Accessories
- ☐ Appliances
- ☐ Art
- ☐ Binders
- ☐ Bookcases
- ☐ Chairs
- ☐ Copiers
- ☐ Envelopes
- ☐ Fasteners
- ☐ Furnishings
- ☐ Labels
- ☐ Machines
- ☐ Paper
- ☒ Phones
- ☐ Storage
- ☐ Supplies

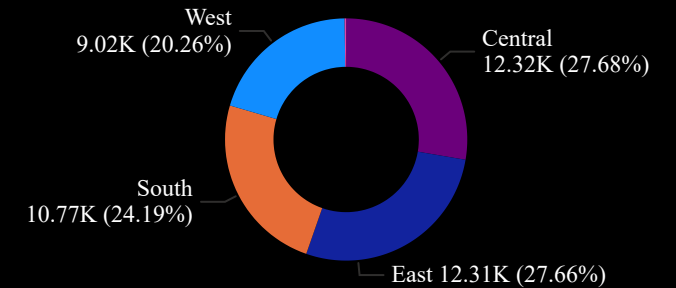
SAMPLE SUPERSTORE REPORT

Sub-Category	Region	Segment	Sum of Profit	Sum of Sales
Phones	Central	Consumer	6,416.02	37,108.79
Phones	Central	Corporate	2,391.28	17,180.80
Phones	Central	Home Office	3,515.73	18,113.70
Phones	East	Consumer	7,328.25	51,512.04
Phones	East	Corporate	3,129.62	29,865.62
Phones	East	Home Office	1,856.81	19,237.33
Phones	South	Consumer	5,623.91	30,846.20
Phones	South	Corporate	3,680.21	19,274.23
Phones	South	Home Office	1,463.15	8,184.00
Phones	SouthWest	Consumer	90.72	907.15
Phones	West	Consumer	4,378.21	49,558.58
Phones	West	Corporate	2,565.11	24,832.77
Phones	West	Home Office	2,076.70	23,385.85
Total			44,515.73	330,007.05

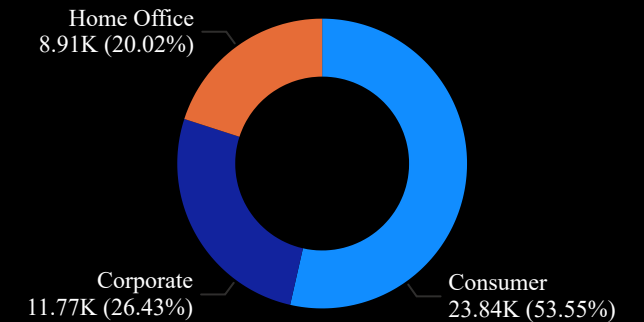
44.52K

Sum of Profit


Sum of Profit by Region



Sum of Profit by Segment



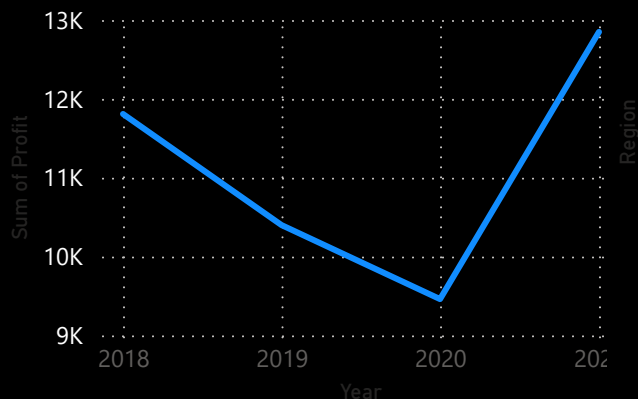
Sum of Profit by Sub-Category



330.01K

Sum of Sales

Sum of Profit by Year



Sum of Sales by Region

