

FINANCIAL ANALYST DASHBOARD

TOTAL REVENUE

127.41M

AVERAGE REVENUE

39.04K

TOTAL COUNTRIES

3264

TOTAL TRANSACTION

3264

YEARS

2019

2020

QUARTER

QTR 1

QTR 2

QTR 3

QTR 4

RANK

Store 1

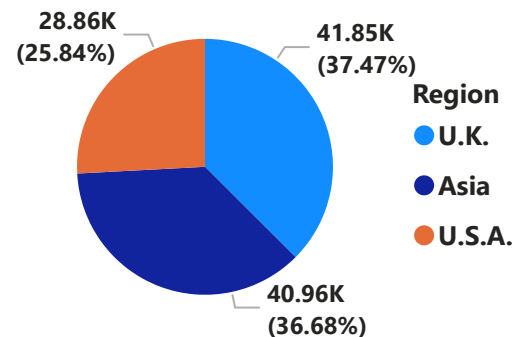
Store 2

Store 3

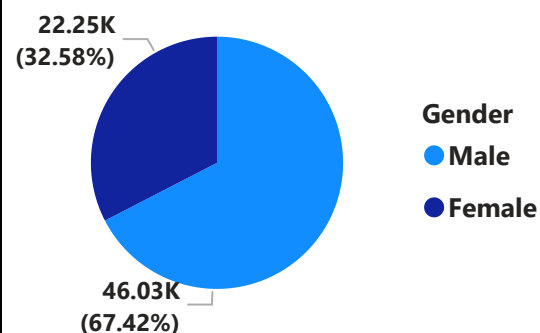
Store 4

Store 5

TOTAL Revenue by Region

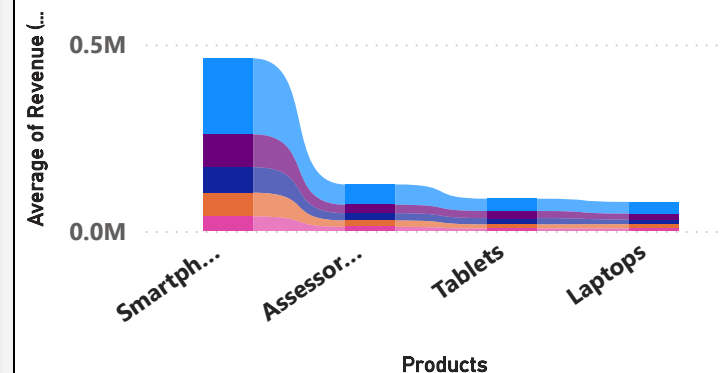


TOTAL Revenue by Gender

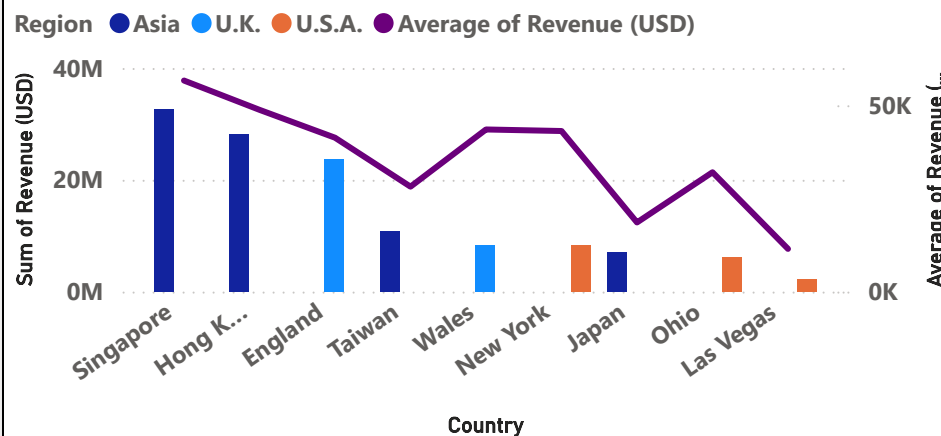


Average of Revenue by Products and Rank

Rank ● Store 1 ● Store 2 ● Store 3 ● Store 4 ● Store 5



Sum of Revenue and Average of Revenue by Country and Region



Sum of Revenue by Rank

