

# Credit Card Transaction Report

Revenue

55M

Interest  
Earned

8M

Total Transaction  
Amount

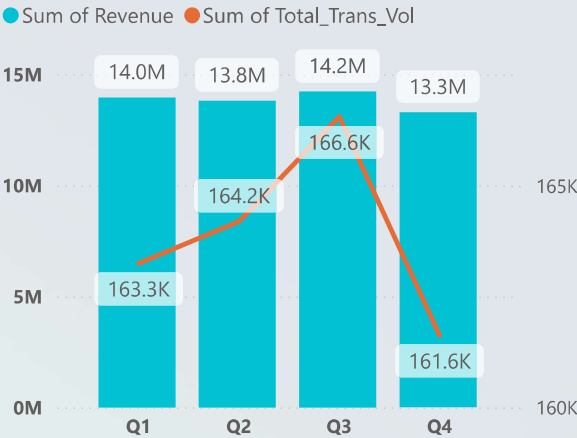
45M

Total Transaction  
Count

656K

Card_Category	Sum of Revenue	Sum of Total_Trans_Amt	Sum of Interest_Earned
Blue	46139398	36957875	6495888
Silver	5586332	4586746	812081
Gold	2454072	2024078	373784
Platinum	1135608	953314	161629
Total	55315410	44522013	7843382

QTR Revenue BY Transaction



Week\_Start\_Date

All

F

M

Silver

Blue

Gold

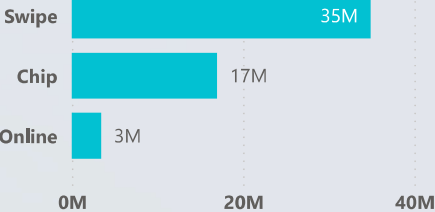
Platinum

Med

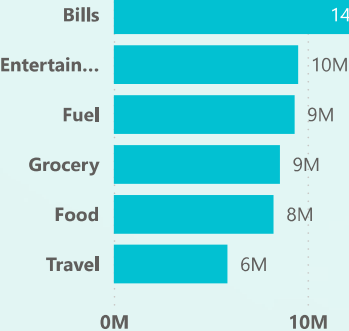
Low

High

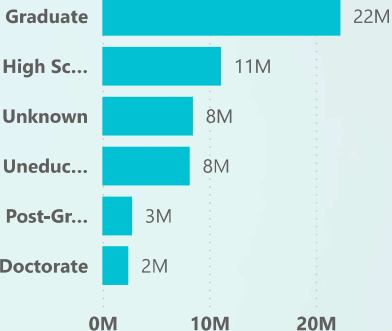
Revenue by Card use type



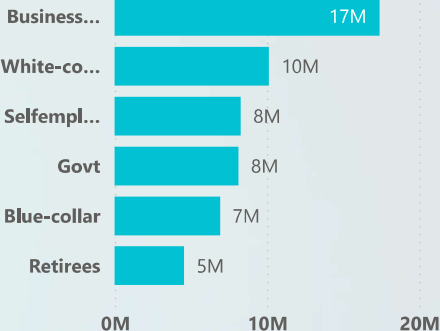
Revenue By Expenditure Type



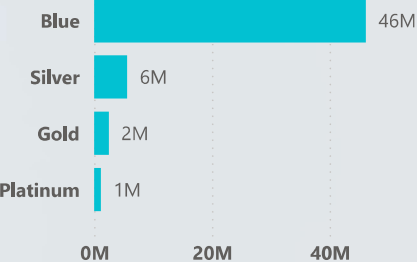
Revenue By Customer Education



Revenue by Customer Job



Revenue by Card Category



# Credit Card Customer Report

Q4

Q3

Q2

Q1

Week\_Start\_Date

All

Revenue

55M

Total Interest

8M

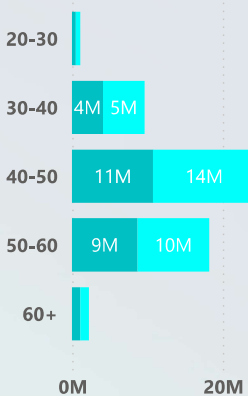
Income

576M

CSS

3.19

Customer Age



M

F

30M

25M

Silver

Blue

Gold

Platinum

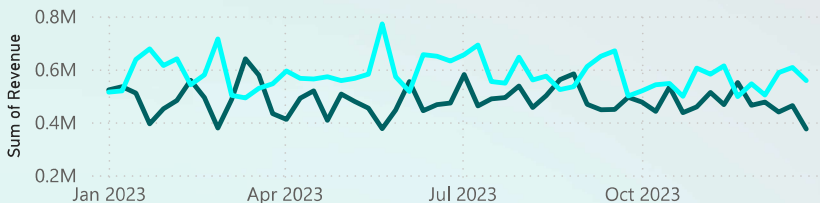
Swipe

Online

Chip

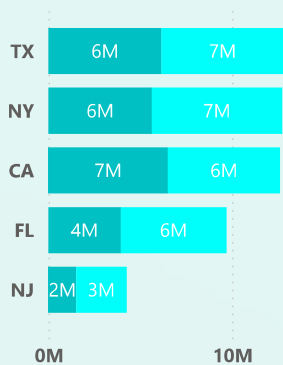
Sum of Revenue by Year, Month, Day and Gender

Gender ● F ● M

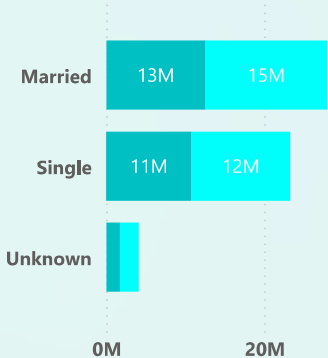


Customer_Job	Sum of Income	Sum of Revenue	Sum of Interest_Earned
Businessman	186959919	17387832	2539390
White-collar	103930055	10114656	1441074
Govt	88773989	8111701	1160016
Selfemployed	75313288	8261758	1119742
Blue-collar	72262158	6904279	952801
Retirees	48675030	4535184	630359
Total	575914439	55315410	7843382

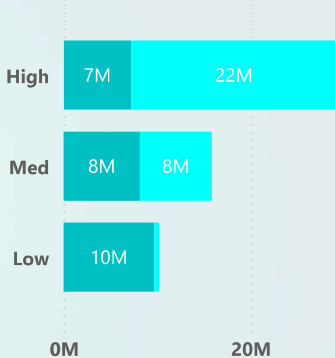
Top 5 States



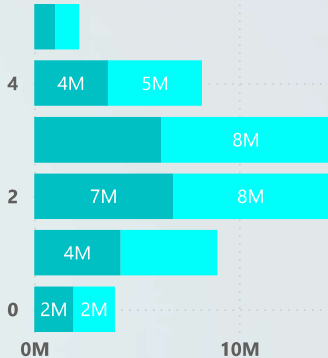
Marital Status



Income Status



Dependent



Education Level

