

108

Registered Users

47

Inactive Contributions

15

Active Contributions

~~₦490K~~

Expected Contribution

~~₦209K~~

Amount Contributed

12

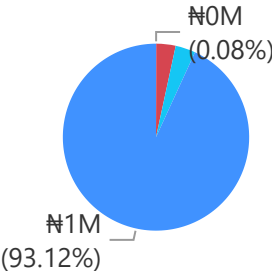
Active Users

29

Society Members

~~₦2M~~

Total Contributions

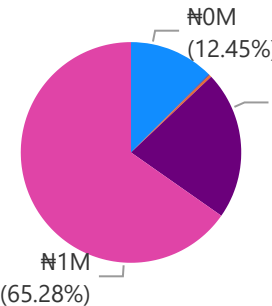


Total Contri...

- 0
- 200
- 1000
- 2600
- 3000
- 5700
- 6000
- 6750
- 13000
- 200000

~~₦1M~~

Total Withdrawn



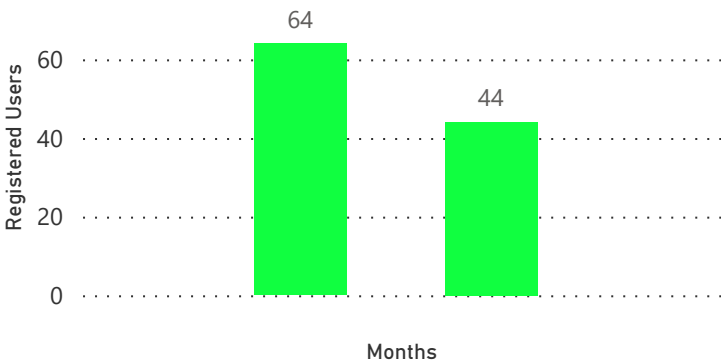
Total Withdr...

- 0
- 1000
- 43000
- 45000
- 1205000

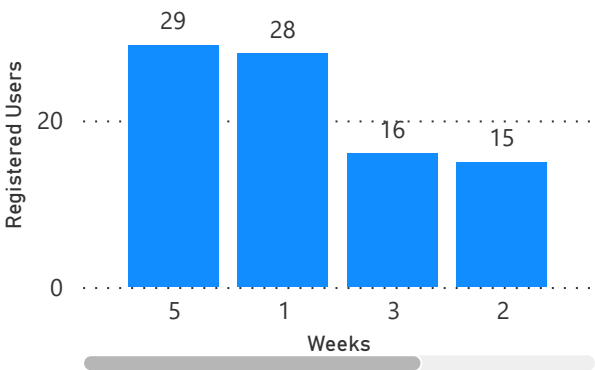
4

Avg Society Members

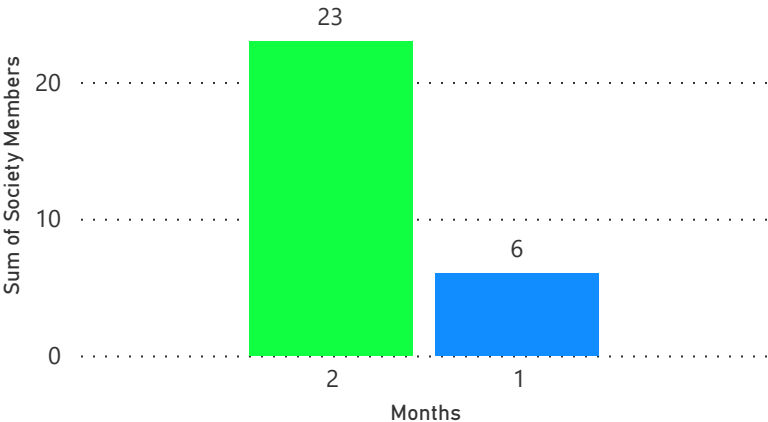
Registered Users by Months



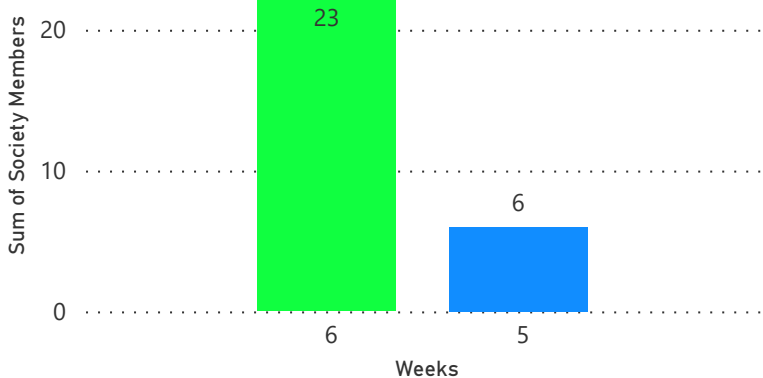
Registered Users by Weeks



Society Members by Months



Society Members by Weeks



Inactive Contributions by Amount Expected

