

EMPLOYEE ATTRITION DASHBOARD

INSIGHTS INTO WORKFORCE RETENTION AND TURNOVER

ATTRITION RATE

16%

HIGH PERFORMERS ATTRITION

3%

TOTAL EMPLOYEES

1470

EMPLOYEES LEFT

237

OVERALL AVG MONTHLY INCOME

\$6,503

AVG MONTHLY INCOME OF LEAVERS

\$4,787

Attrition

No

Yes

Department

Human Resources

Research & Development

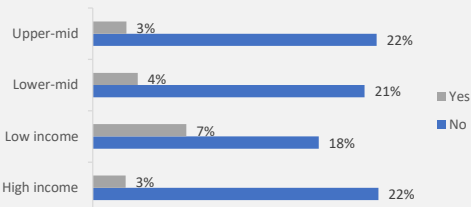
Sales

Gender

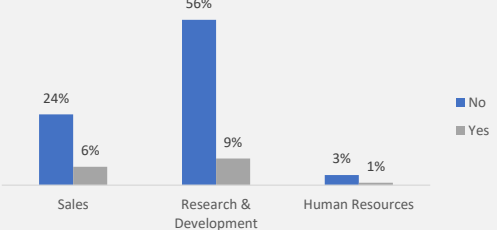
Female

Male

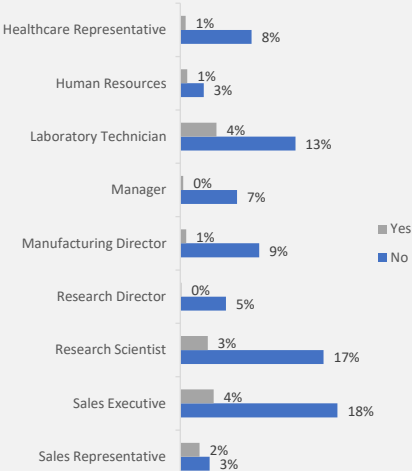
Attrition by Income Level



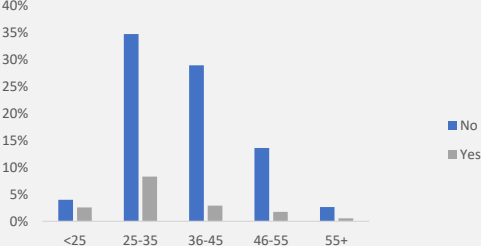
Attrition by Department




Attrition by Job Role



Attrition by Age Group



Attrition by Performance Rating



EMPLOYEE ATTRITION DASHBOARD

INSIGHTS INTO WORKFORCE RETENTION AND TURNOVER

ATTRITION RATE

16%

HIGH PERFORMERS ATTRITION

3%

TOTAL EMPLOYEES

1470

EMPLOYEES LEFT

237

OVERALL AVG MONTHLY INCOME

\$6,503

AVG MONTHLY INCOME OF LEAVERS

\$4,787

Attrition

No

Yes

Department

Human Resources

Research & Development

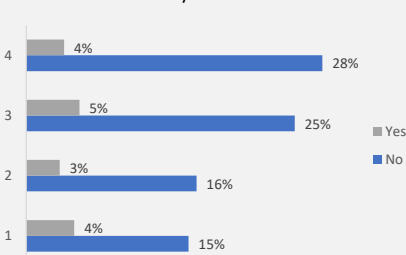
Sales

Gender

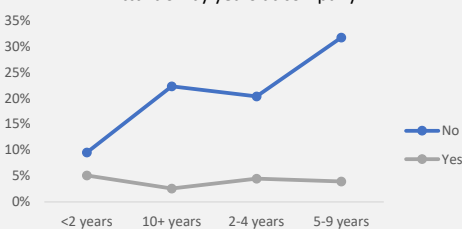
Female

Male

Attrition by Job Satisfaction



Attrition by years at company



Attrition by marital status

