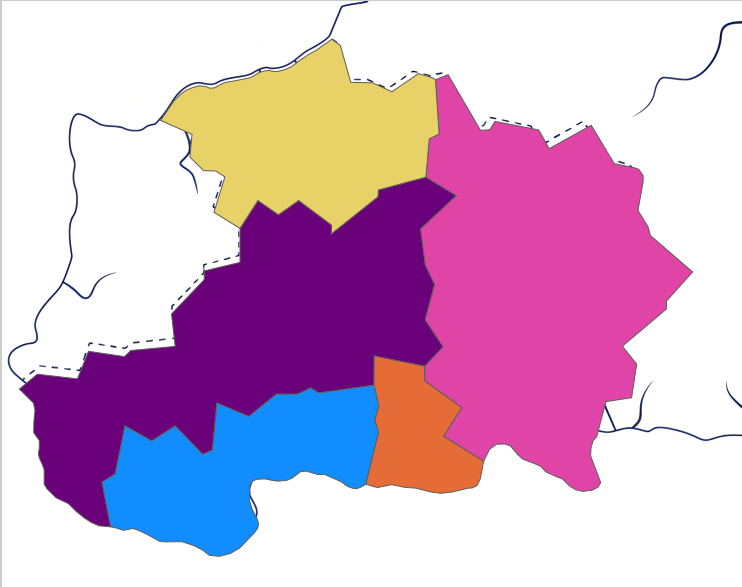
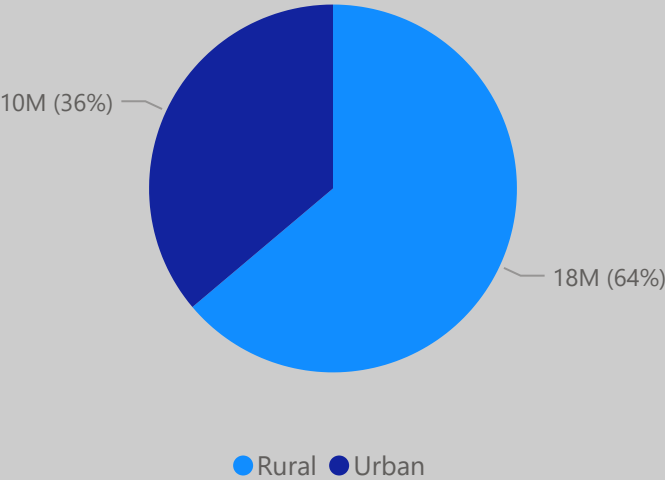



province_name



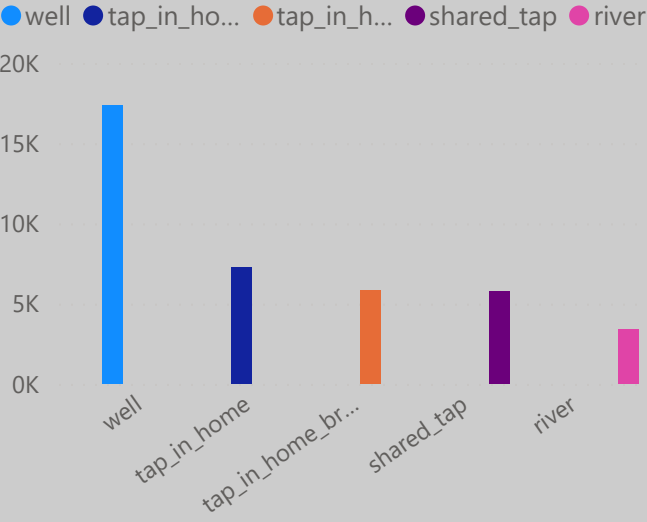
Population



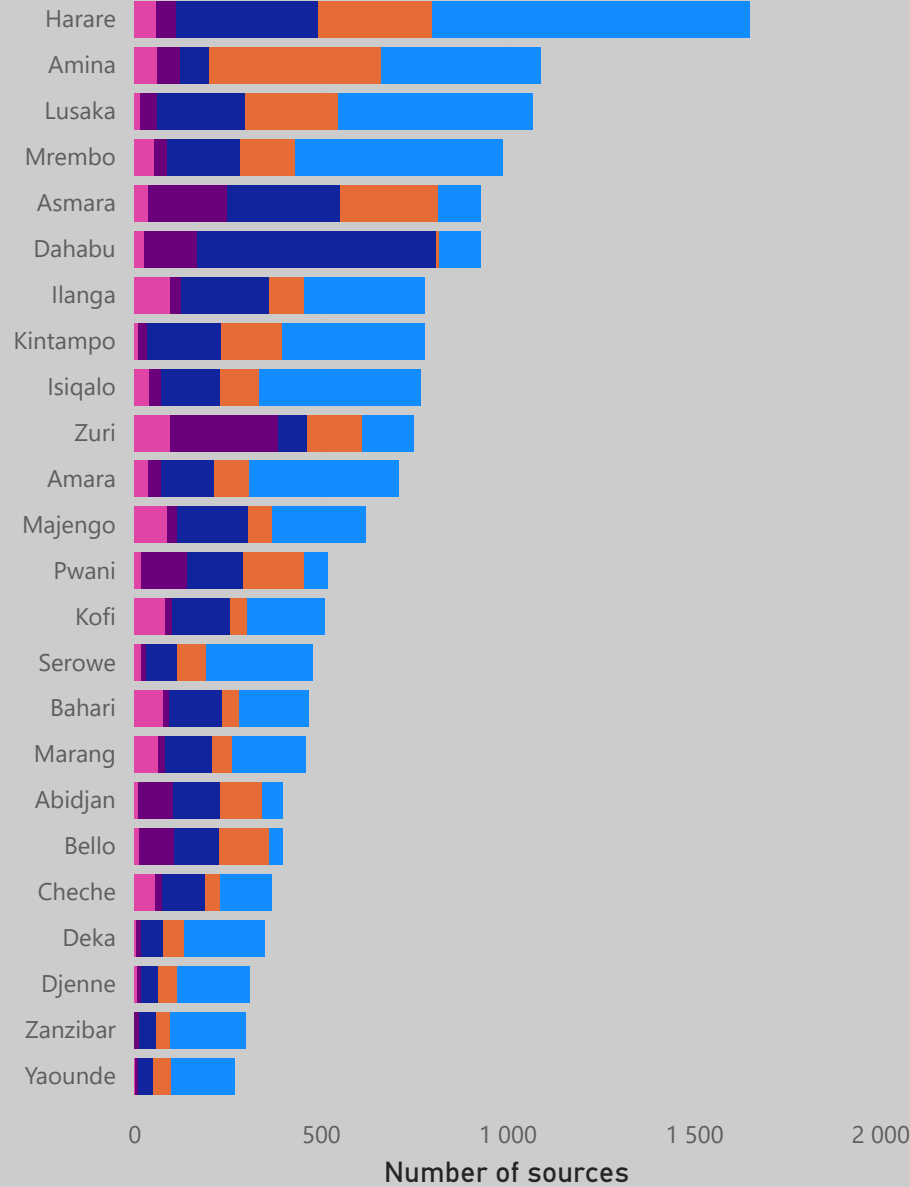
Overview

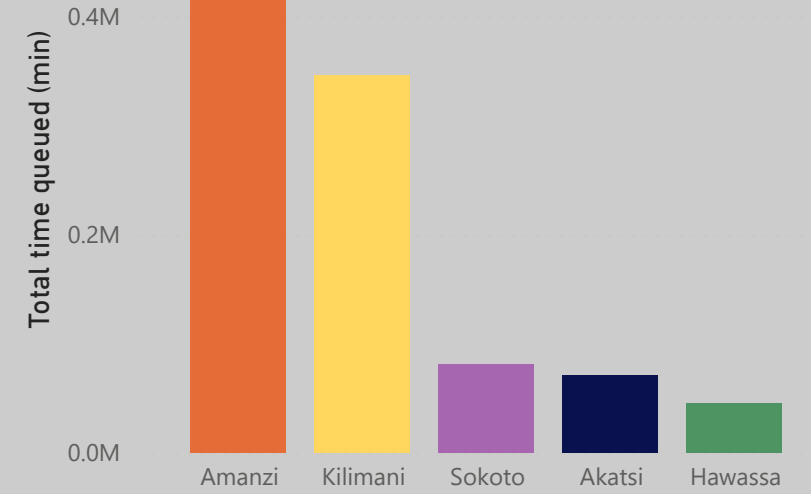
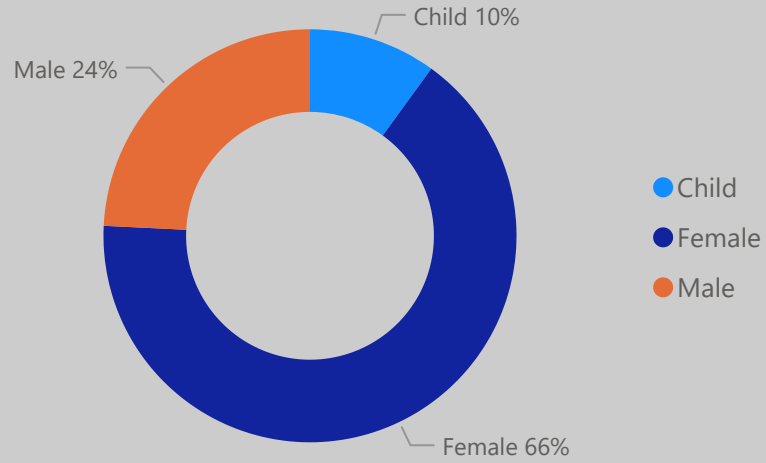
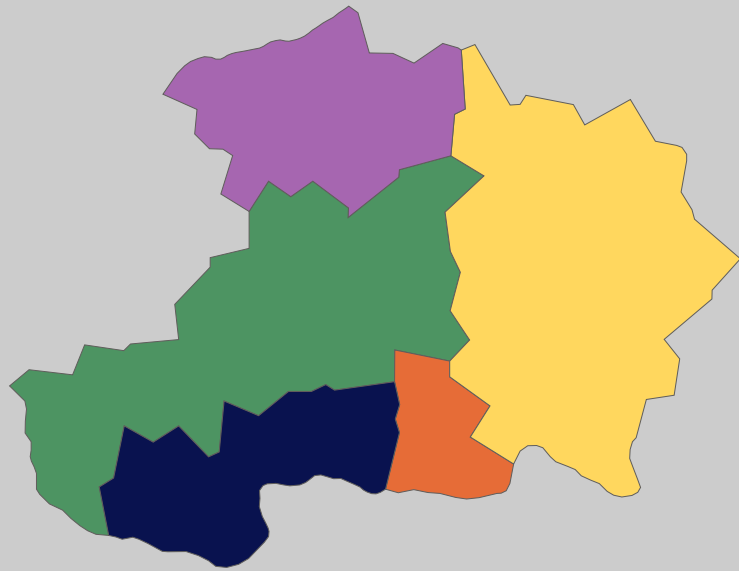


Water Sources (Type)

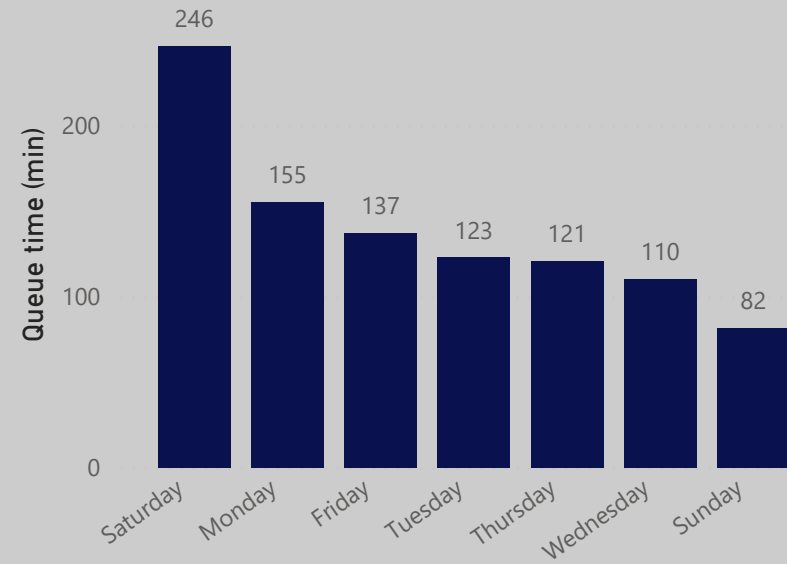


Water Sources (Location)

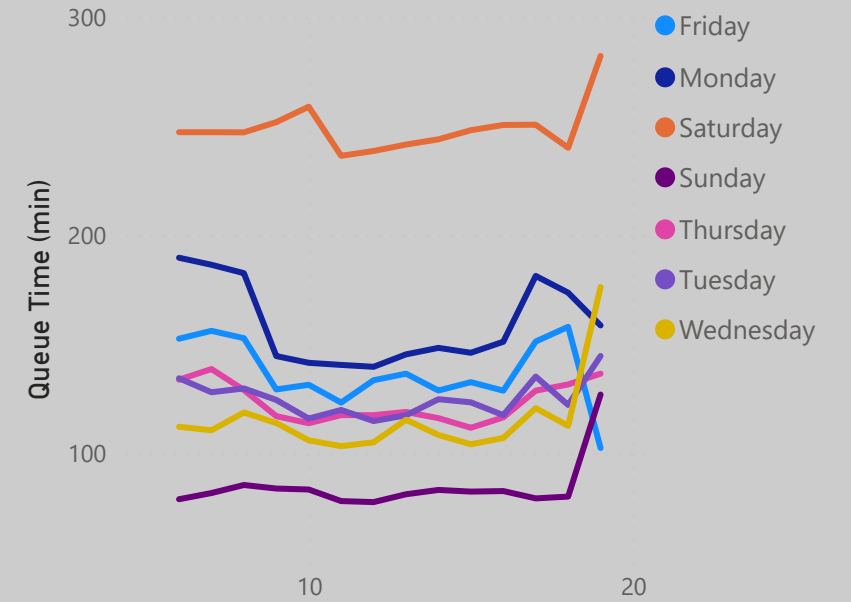




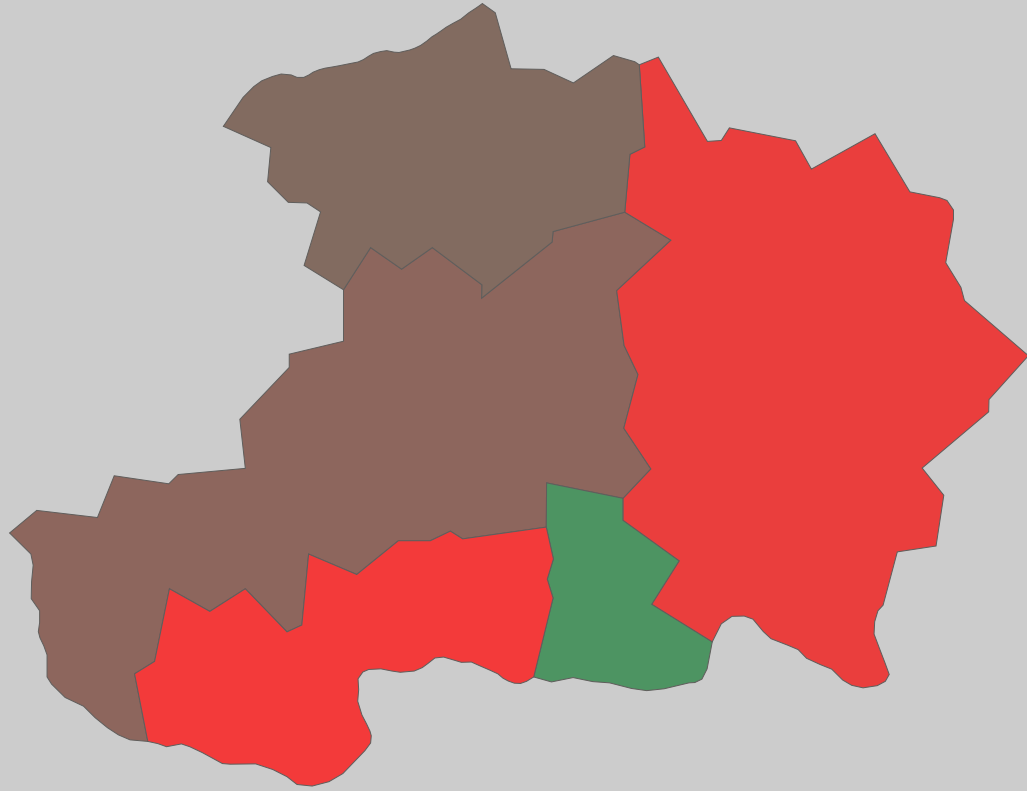
Queue Times per day



Average Queue Time for Shared Taps

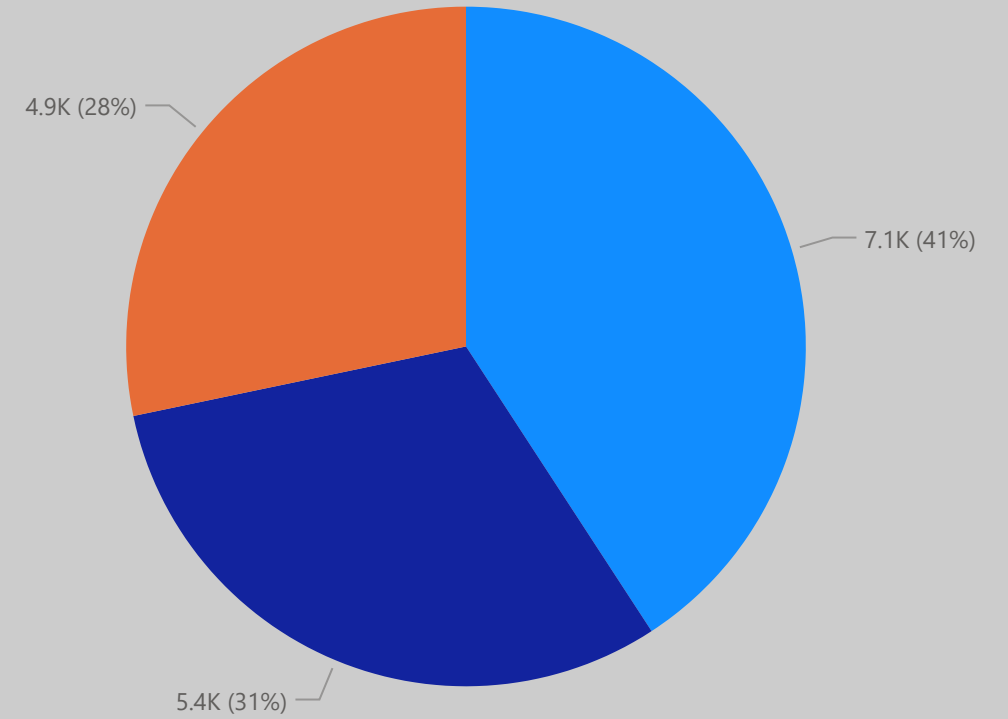


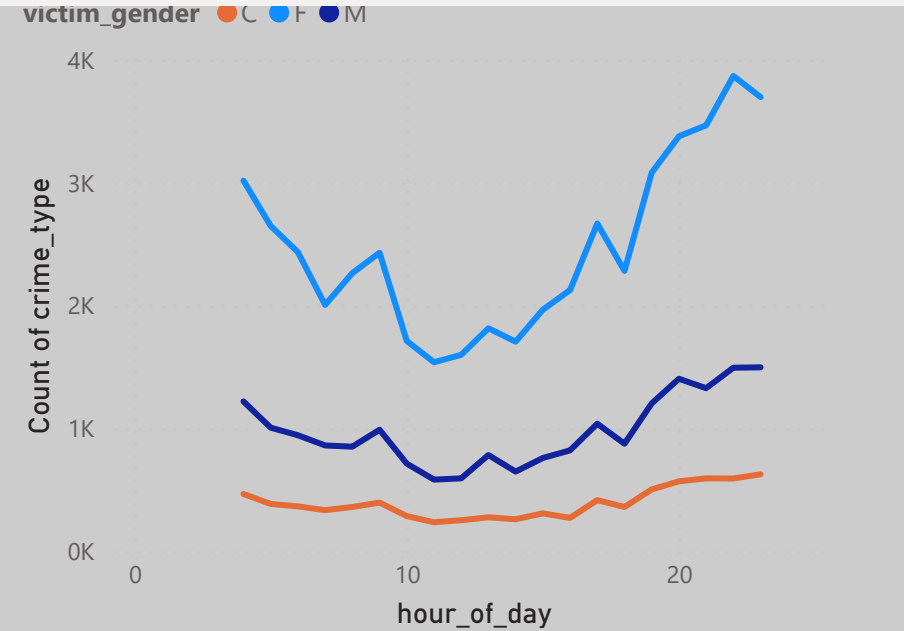
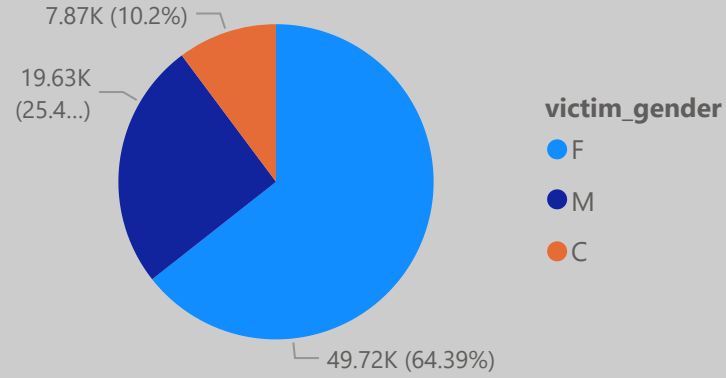
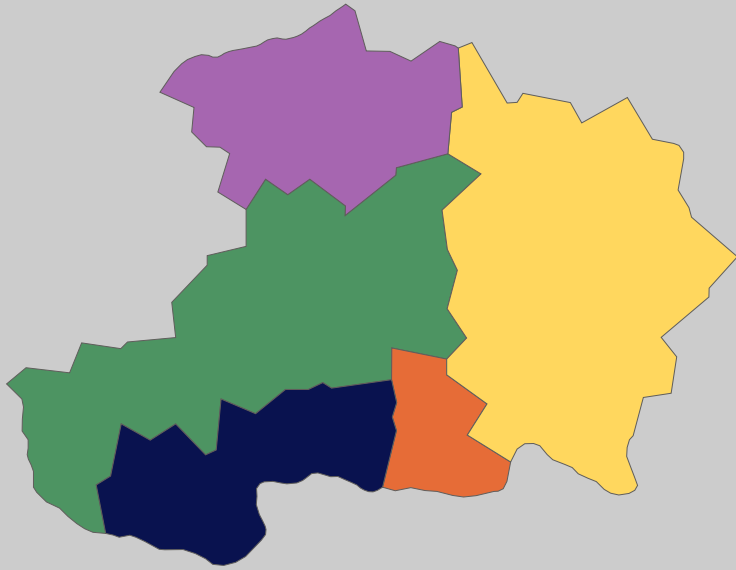
Well Pollution by Province



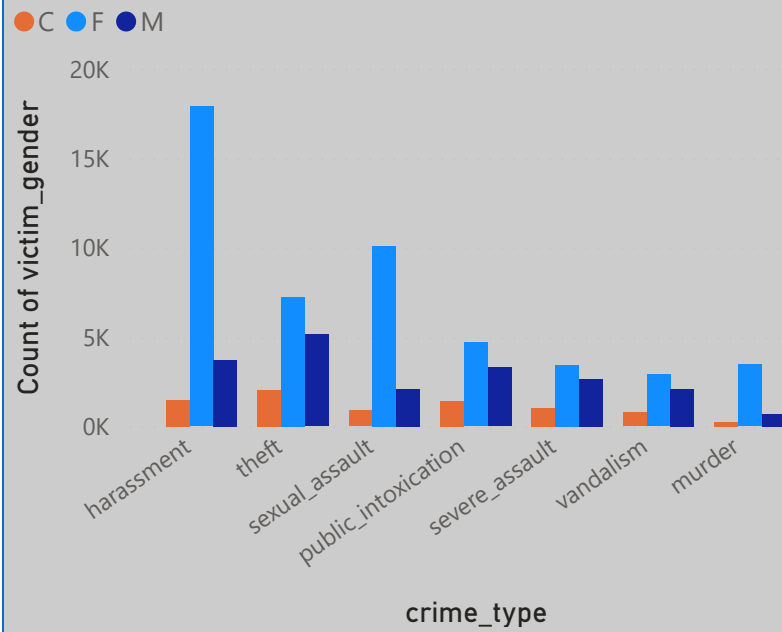
Number of wells and their pollution status

● Contaminated: Chemical ● Contaminated: Biological ● Clean

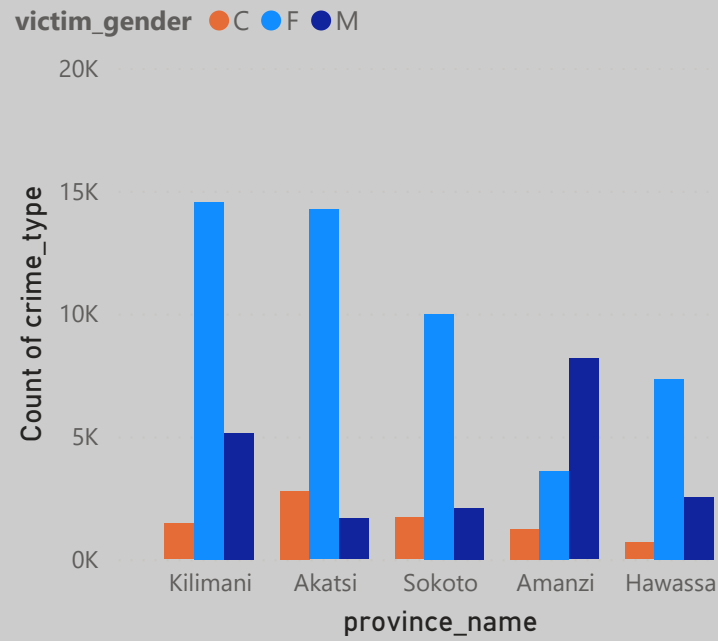




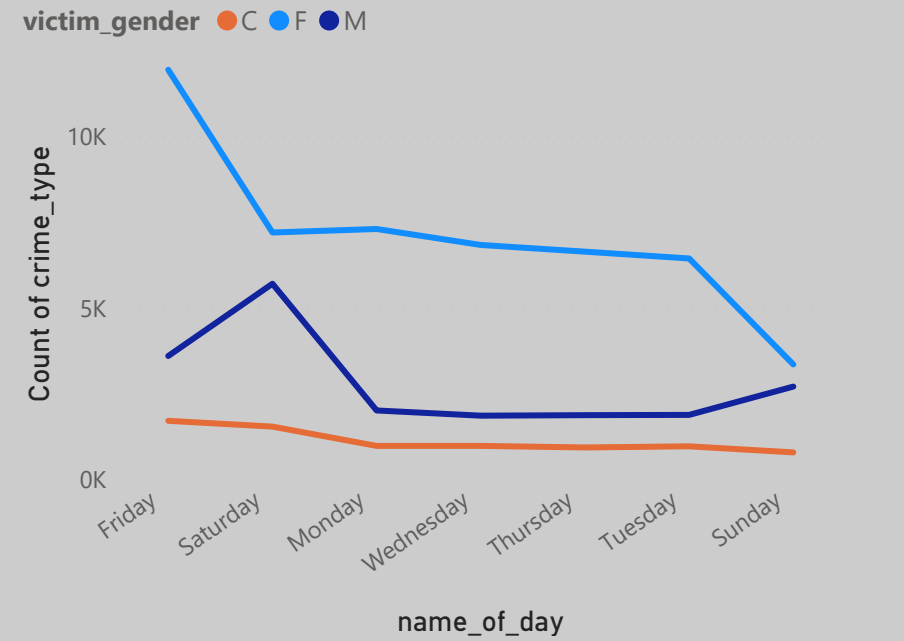
Crime Type by Gender



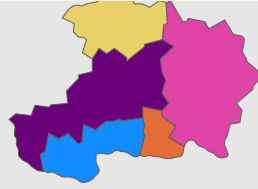
Crime Rate by Province



Crime Rate by Day



National water survey results



34

%pop with water access

146.737M

Total_budget

Akatsi

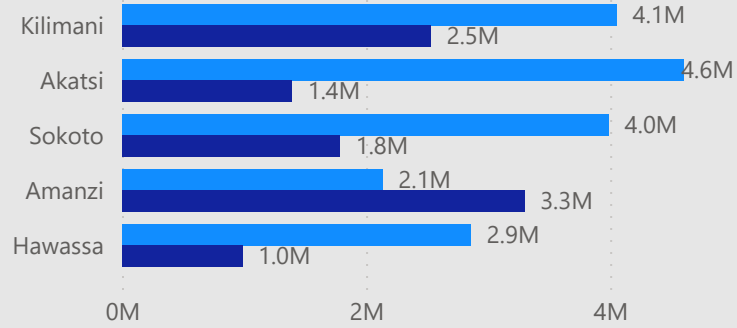
Amanzi

Hawassa

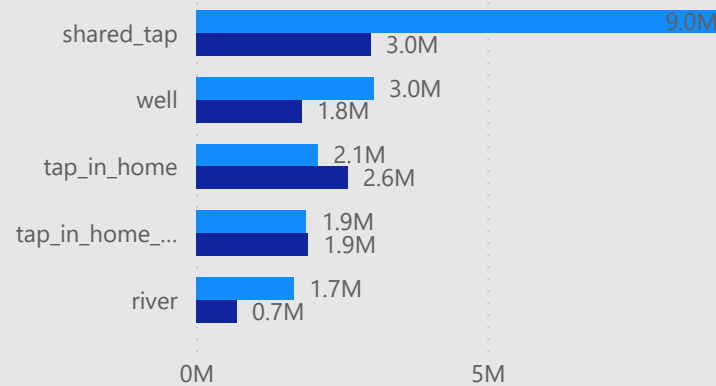
Kilimani

Sokoto

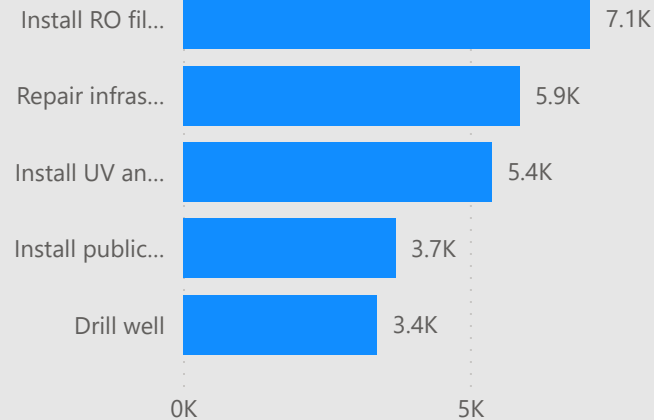
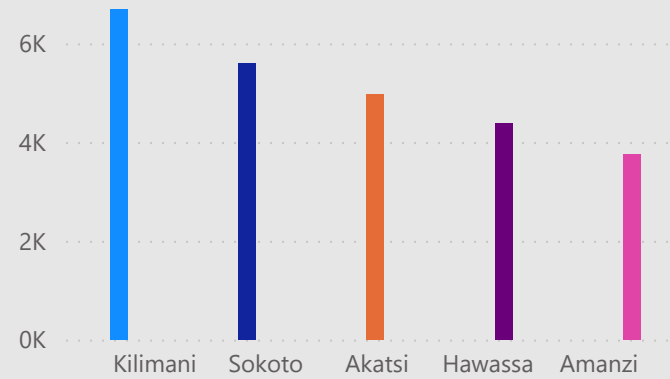
● Rural ● Urban



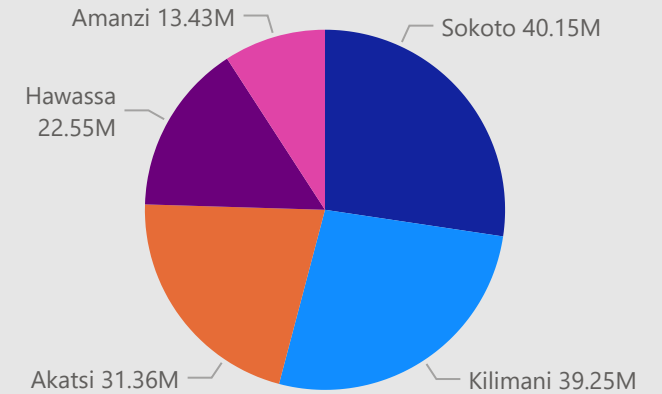
● Rural ● Urban



Improvement Count Per Province



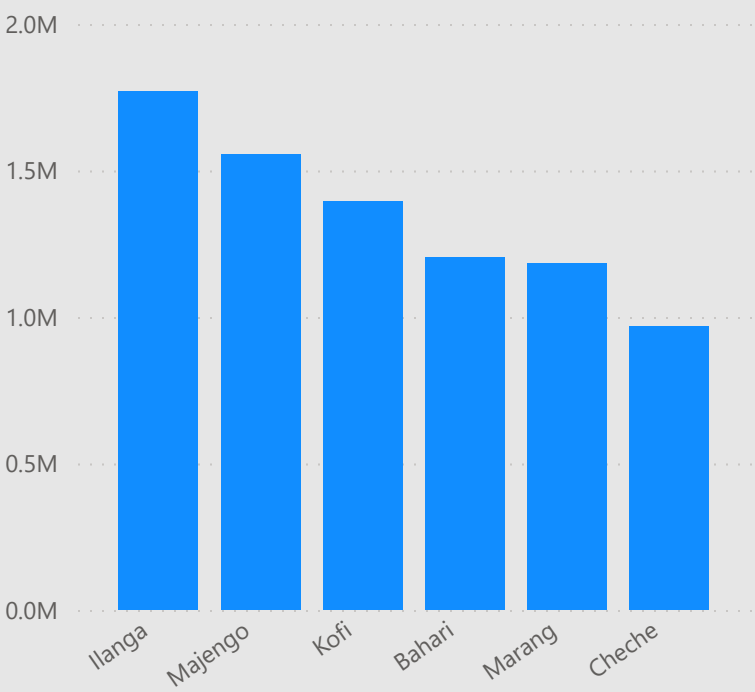
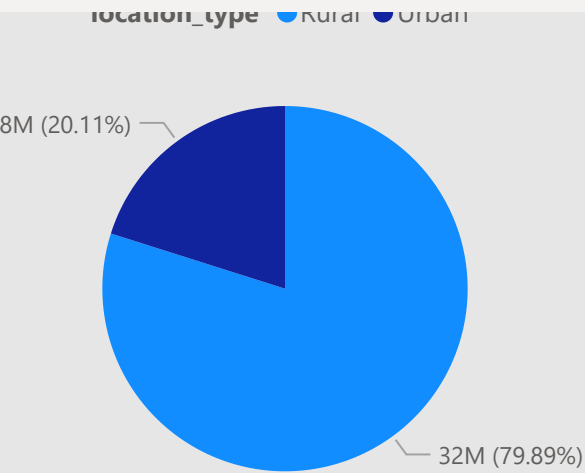
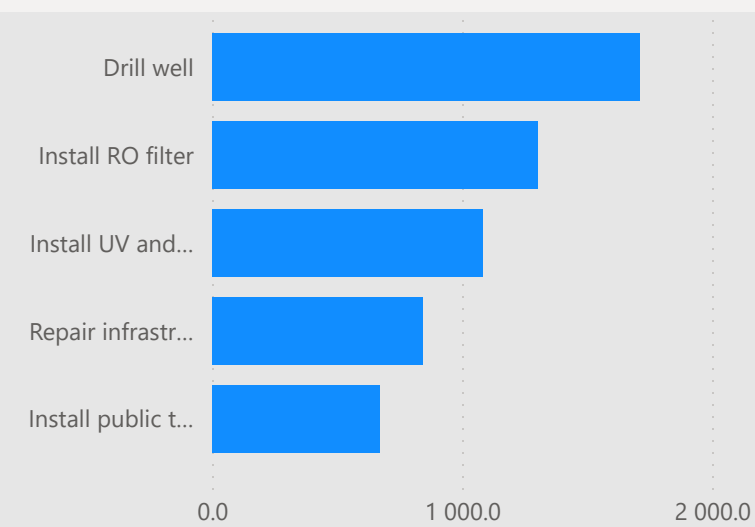
Budgeted Improvement Cost Per Province



40.2M

Sum of Budgeted_improvement_cost

improvement	budget	QTY	cost/citizen
Install RO filter	7 066 500.00	1301	19.55
Drill well	19 796 500.00	1709	16.58
Install UV and RO filter	4 692 800.00	1082	15.79
Install 3 taps nearby	438 000.00	51	7.69
Install 2 taps nearby	248 000.00	45	7.60
Install 4 taps nearby	752 000.00	65	7.45
Install 5 taps nearby	715 000.00	50	7.34
Install 6 taps nearby	822 000.00	48	7.27
Install 7 taps nearby	1 596 000.00	79	7.25
Install 8 taps nearby	3 072 000.00	133	6.58
Install 1 taps nearby	571 000.00	198	1.12
Diagnose local infrastructure	381 675.00	842	0.70
Total	40 151 475.00	5603	6.95

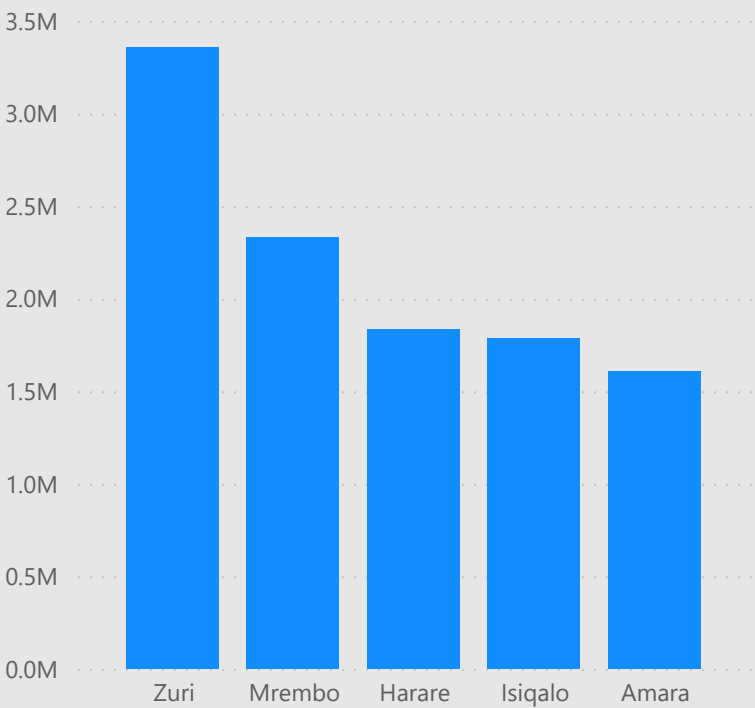
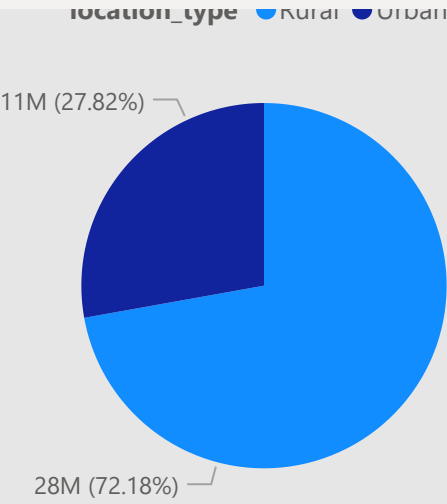
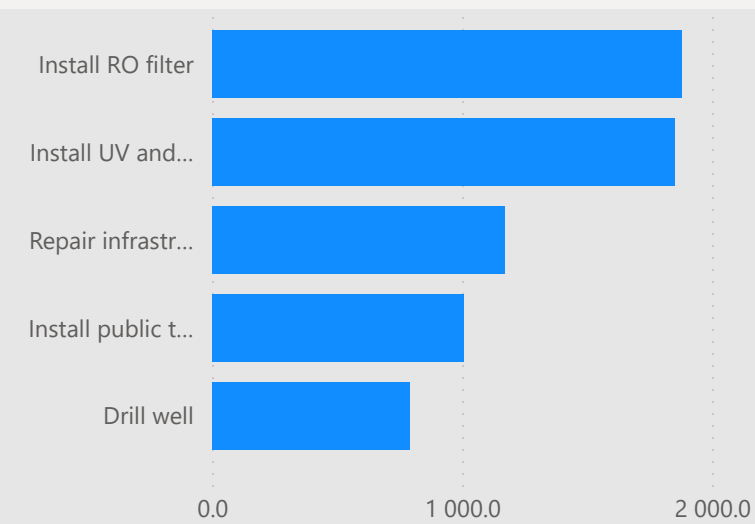


town_name	Pop_count	budget
Bahari	259578	1 204 700.00
Cheche	213922	969 000.00
Ilanga	420790	1 768 950.00
Kofi	295438	1 394 350.00
Majengo	338162	1 555 550.00
Marang	256826	1 183 900.00
Rural	3989718	32 075 025.00
Total	5774434	40 151 475.00

39.2M

Sum of Budgeted_improvement_cost

improvement	budget	QTY	cost/citizen
Install RO filter	10 380 300.00	1879	19.75
Drill well	8 908 000.00	791	16.30
Install UV and RO filter	7 680 000.00	1852	14.84
Install 2 taps nearby	466 000.00	86	7.80
Install 3 taps nearby	738 000.00	91	7.22
Install 4 taps nearby	948 000.00	89	7.02
Install 5 taps nearby	1 335 000.00	99	6.92
Install 6 taps nearby	1 182 000.00	75	6.64
Install 7 taps nearby	1 687 000.00	91	6.63
Install 8 taps nearby	4 728 000.00	224	6.08
Install 1 taps nearby	691 000.00	252	1.05
Diagnose local infrastructure	505 925.00	1171	0.66
Total	39 249 225.00	6700	5.96

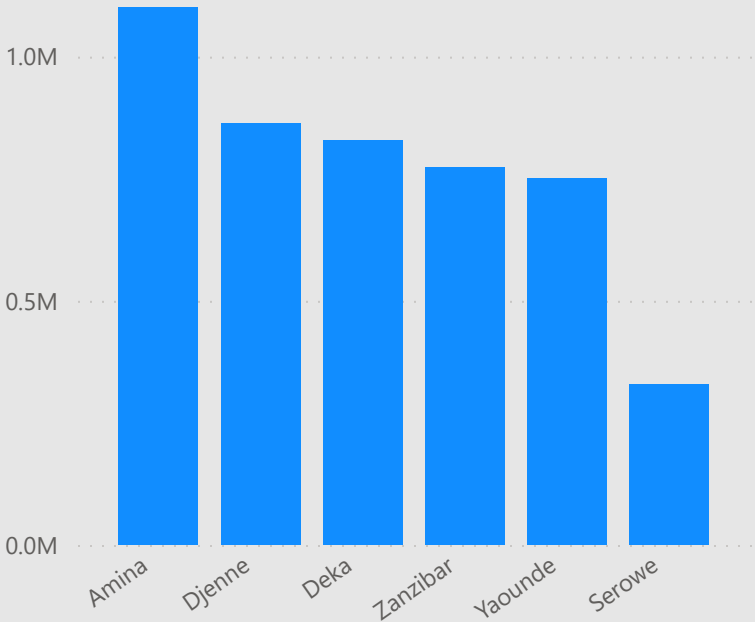
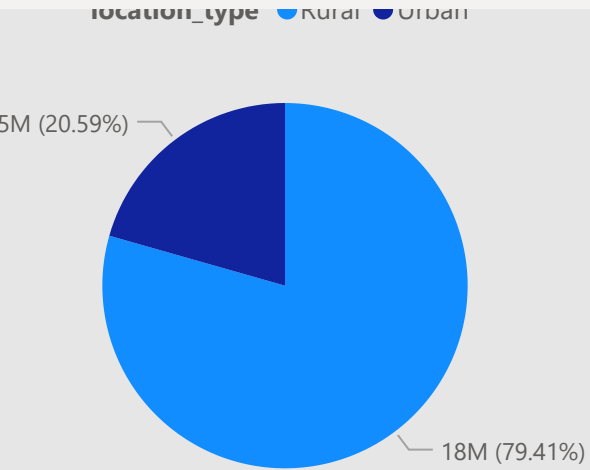
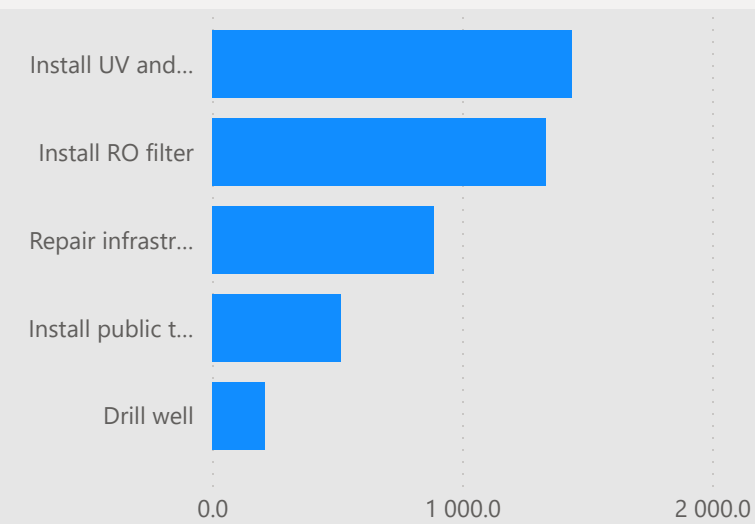


town_name	Pop_count	budget
Amara	370258	1 607 850.00
Harare	416282	1 834 050.00
Isiqalo	392316	1 786 250.00
Mrembo	494438	2 332 650.00
Rural	4054284	28 331 025.00
Zuri	857186	3 357 400.00
Total	6584764	39 249 225.00

22.6M

Sum of Budgeted_improvement_cost

improvement	budget	QTY	cost/citizen
Install RO filter	7 398 300.00	1334	20.00
Drill well	2 494 750.00	210	16.94
Install UV and RO filter	6 036 800.00	1440	15.14
Install 2 taps nearby	226 000.00	39	8.40
Install 3 taps nearby	465 000.00	53	7.68
Install 4 taps nearby	592 000.00	50	7.49
Install 6 taps nearby	804 000.00	46	7.47
Install 7 taps nearby	910 000.00	44	7.47
Install 5 taps nearby	565 000.00	39	7.29
Install 8 taps nearby	2 232 000.00	97	6.68
Install 1 taps nearby	424 000.00	147	1.07
Diagnose local infrastructure	405 475.00	885	0.71
Total	22 553 325.00	4384	5.87

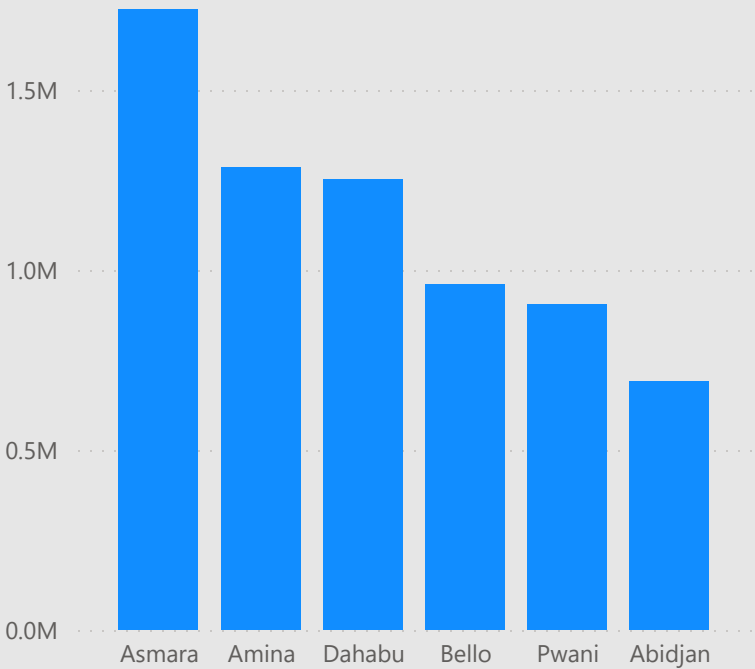
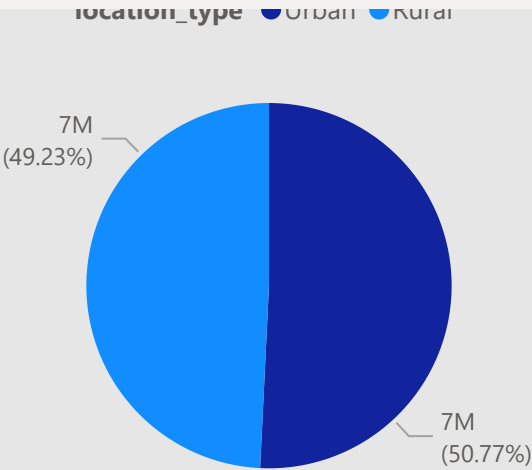
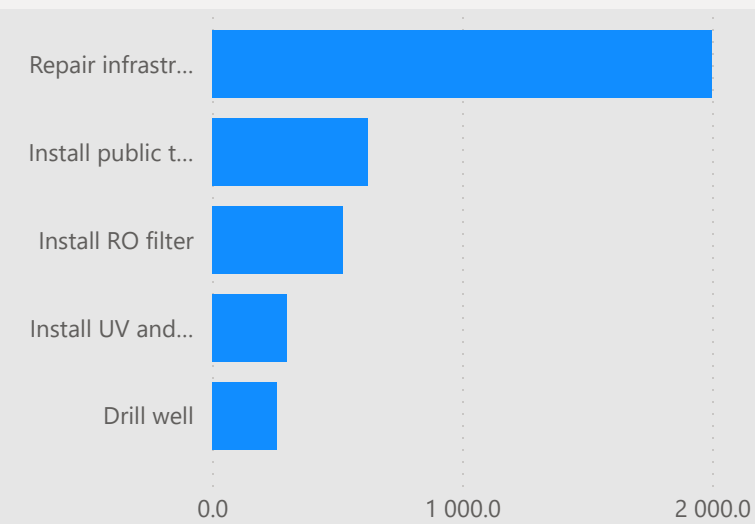


town_name	Pop_count	budget
Amina	179894	1 100 050.00
Deka	163128	827 350.00
Djenne	145316	863 200.00
Rural	2859154	17 909 325.00
Serowe	235050	329 350.00
Yaounde	123312	750 350.00
Zanzibar	137956	773 700.00
Total	3843810	22 553 325.00

13.4M

Sum of Budgeted_improvement_cost

improvement	budget	QTY	cost/citizen
Install RO filter	2 946 300.00	523	19.99
Drill well	2 592 500.00	258	14.20
Install UV and RO filter	1 102 400.00	297	12.97
Install 2 taps nearby	280 000.00	62	6.50
Install 3 taps nearby	279 000.00	39	6.25
Install 4 taps nearby	564 000.00	61	6.03
Install 5 taps nearby	550 000.00	48	5.90
Install 6 taps nearby	630 000.00	45	5.84
Install 7 taps nearby	924 000.00	59	5.65
Install 8 taps nearby	2 248 000.00	124	5.28
Install 1 taps nearby	425 000.00	184	0.88
Diagnose local infrastructure	887 075.00	2048	0.67
Total	13 428 275.00	3748	2.47

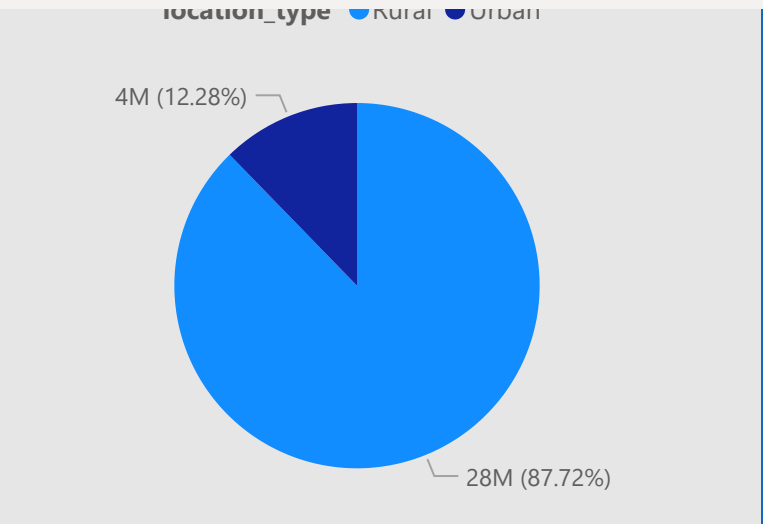
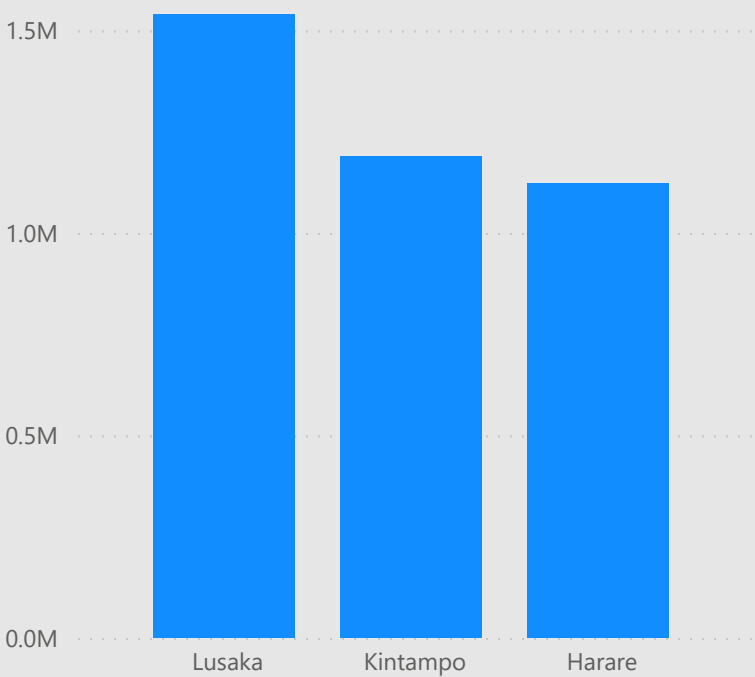
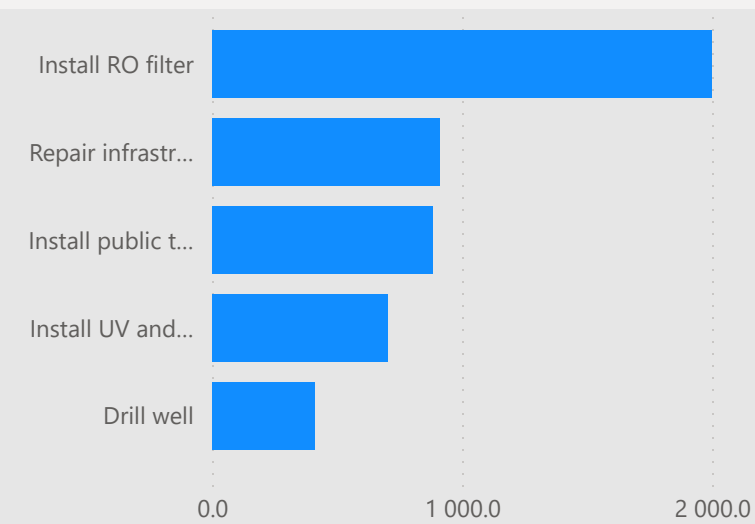


town_name	Pop_count	budget
Abidjan	373650	691 300.00
Amina	458596	1 286 100.00
Asmara	834026	1 722 900.00
Bello	385324	960 300.00
Dahabu	747662	1 251 750.00
Pwani	497522	905 500.00
Rural	2135046	6 610 425.00
Total	5431826	13 428 275.00

31.4M

Sum of Budgeted_improvement_cost

improvement	budget	QTY	cost/citizen
Install RO filter	12 173 700.00	2056	21.23
Drill well	5 070 250.00	411	17.36
Install UV and RO filter	2 820 800.00	703	14.37
Install 2 taps nearby	434 000.00	75	8.44
Install 3 taps nearby	582 000.00	66	7.70
Install 4 taps nearby	904 000.00	77	7.69
Install 5 taps nearby	1 055 000.00	72	7.42
Install 6 taps nearby	1 188 000.00	68	7.35
Install 7 taps nearby	1 778 000.00	87	7.33
Install 8 taps nearby	4 224 000.00	182	6.64
Install 1 taps nearby	751 000.00	256	1.11
Diagnose local infrastructure	374 325.00	910	0.64
Total	31 355 075.00	4963	5.23



town_name	Pop_count	budget
Harare	419920	1 121 200.00
Kintampo	403222	1 188 800.00
Lusaka	568068	1 540 250.00
Rural	4602096	27 504 825.00
Total	5993306	31 355 075.00