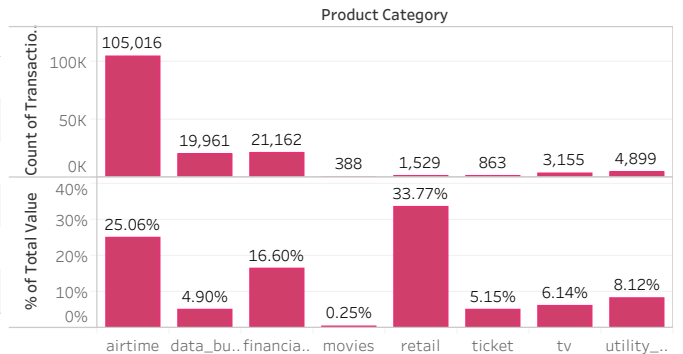


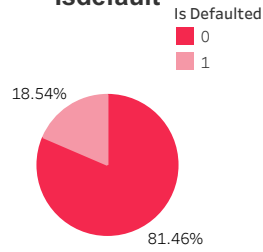
Total Transactions by ProductCategory and SubID

Subscription Id	Product Category							
	airtime	data_bu..	financi..	movies	retail	ticket	tv	utility_...
SubscriptionId_1	4,828	2,799	774	176	27	17	828	1,649
SubscriptionId_2	30							
SubscriptionId_4	4,685	810	1,828	126		799	135	131
SubscriptionId_5	682	20	166	2	47		42	150
SubscriptionId_6	75	47	129		1,455			
SubscriptionId_7	94,716	16,285	18,265	84		47	2,150	2,969
Grand Total	105,016	19,961	21,162	388	1,529	863	3,155	4,899


Total Value by Product Category and TransID



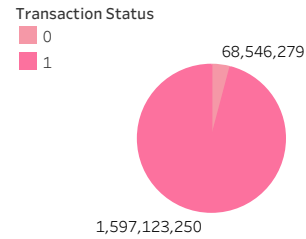
Sum of AmountLoan by Isdefault



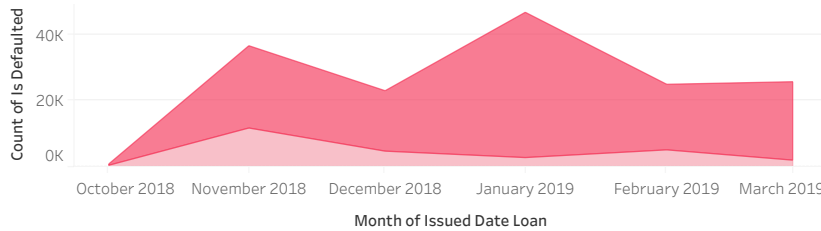
Total Number Of Customers For Every Channel



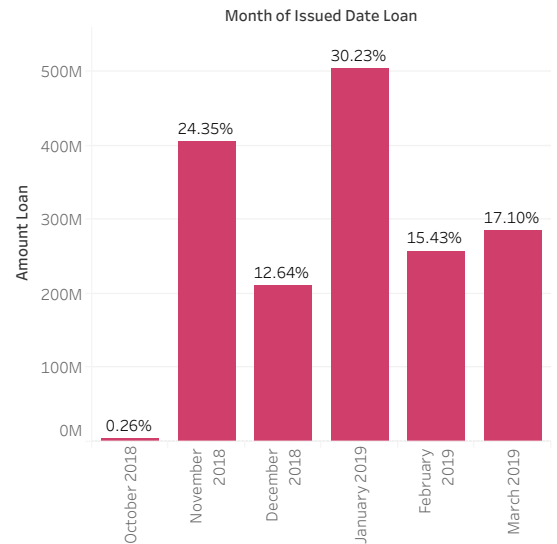
Total Value by Transaction Status



Total Isdefault by Month



Total AmountLoan Issued by Month



Total Number Of Customers PaidOnDate

