

Overview of Sales Report 2014-2017

Overview of Sales Report 2014-2017

Record Count
337
↑ 17.0%

Total Sales
103.7K
↑ 9.6%

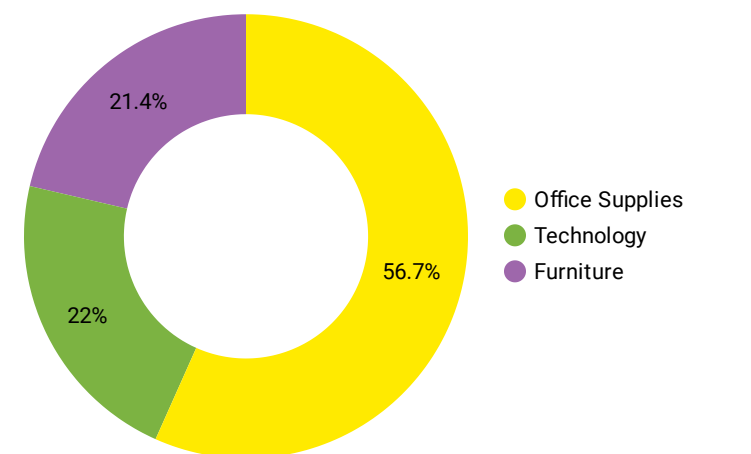
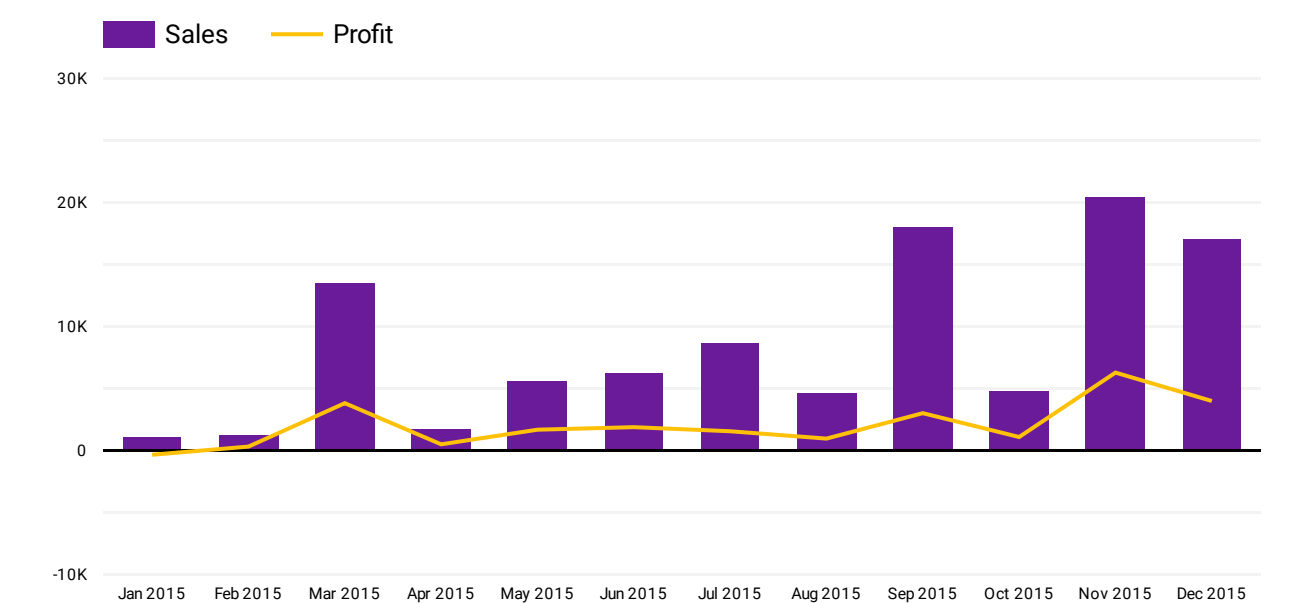
Total Profit
24.6K
↑ 20.9%

%Profit
23.7%
↑ 10.3%

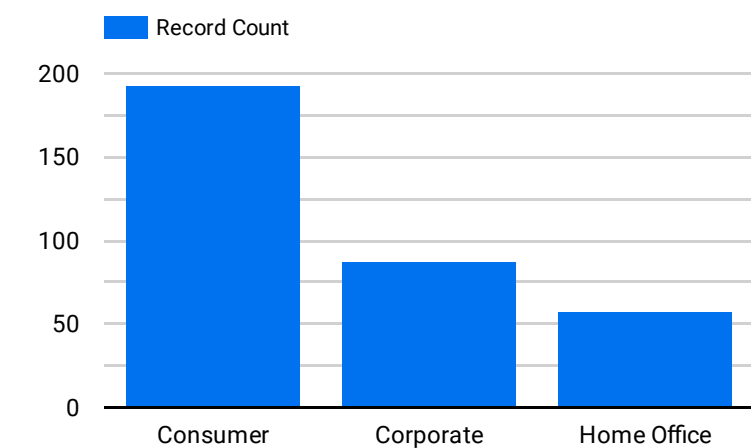
Quantity
1,241
↑ 13.1%

Jan 1, 2015 - Dec 31, 2015

State: Washington, New York (2)

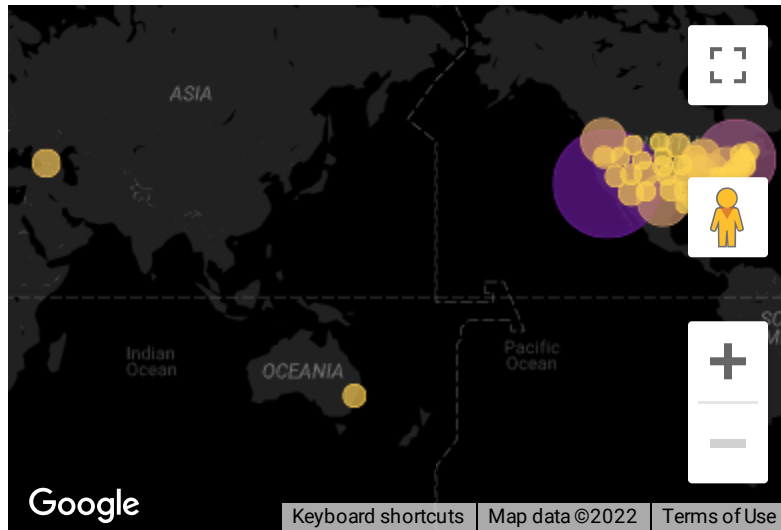


	C...	Pos...	State	City	Record Count	AVG Sales	AVG Profit
1.	Set...	10035	New Yo...	New York ...	14	525.71	112.27
2.	An...	10009	New Yo...	New York ...	12	187.99	24.82
3.	Na...	10024	New Yo...	New York ...	10	338.56	80.01
4.	Pet...	10035	New Yo...	New York ...	10	767.82	54.33
5.	De...	10011	New Yo...	New York ...	9	55.18	15.67
6.	Ch...	10024	New Yo...	New York ...	8	99.5	14.86
7.	Re...	98103	Washin...	Seattle	8	70.22	25.19
8.	Gre...	98105	Washin...	Seattle	7	167.06	42.49



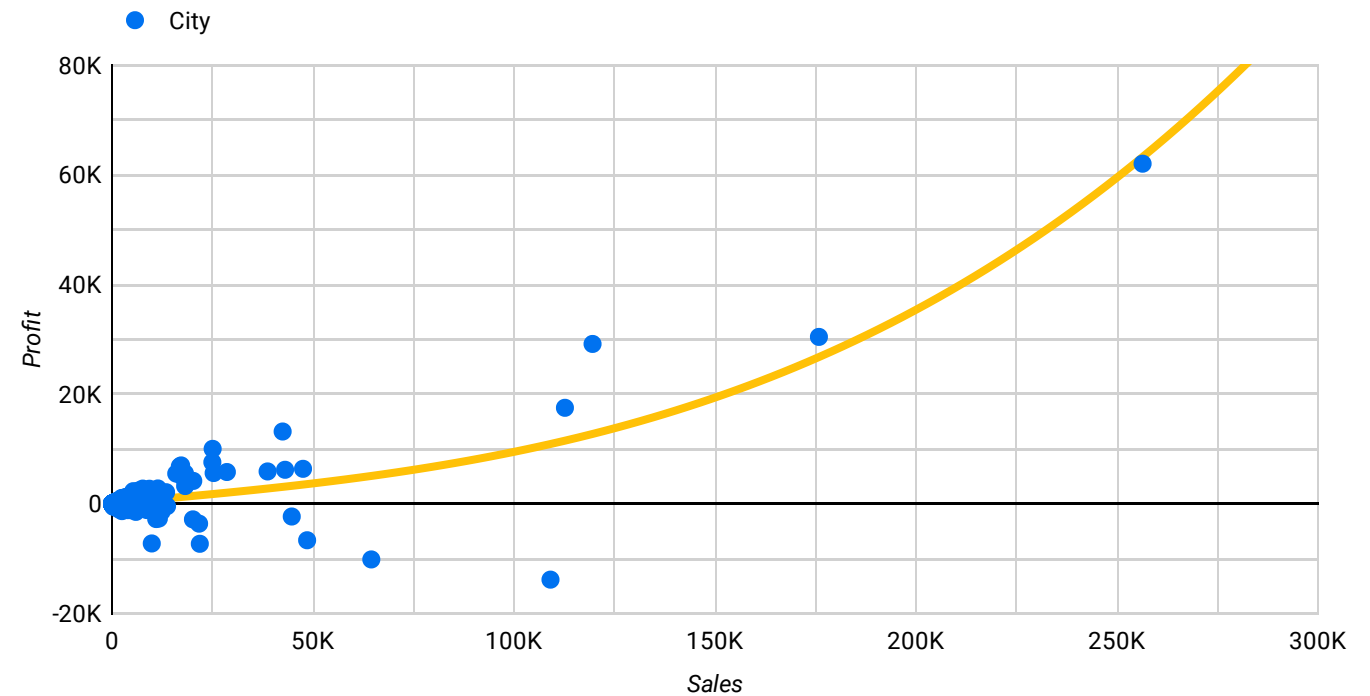
Overview of Sales Report 2014-2017

Segment: Exclude Tennessee, Ma... (3) ▾



Sales
919.91 • 457,687.63

Sales
919.91 457,687.63



Overview of Sales Report 2014-2017