

Delivery Country▼

Product▼

Coupon Code▼

Select date range▼

Total Sales Revenue (\$)

2,068

Ave. Item Price (\$)

29.97

Total Items Sold

69

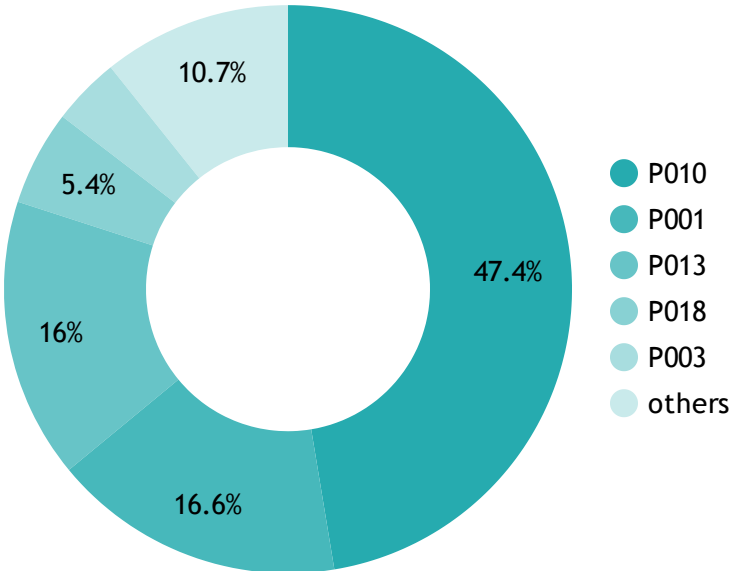
Customer Count

29

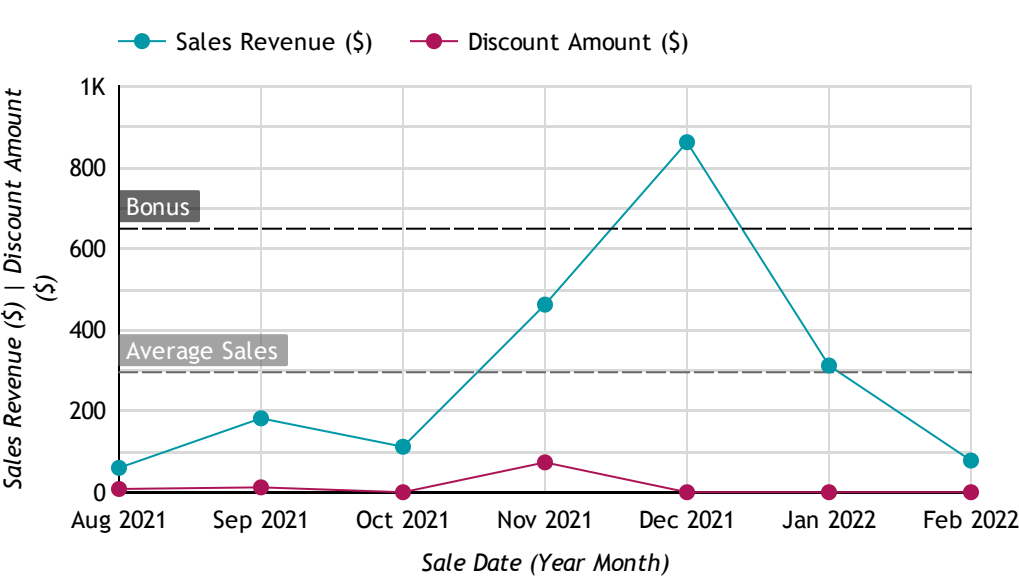
Revenue After Discount (\$)

1,974.5

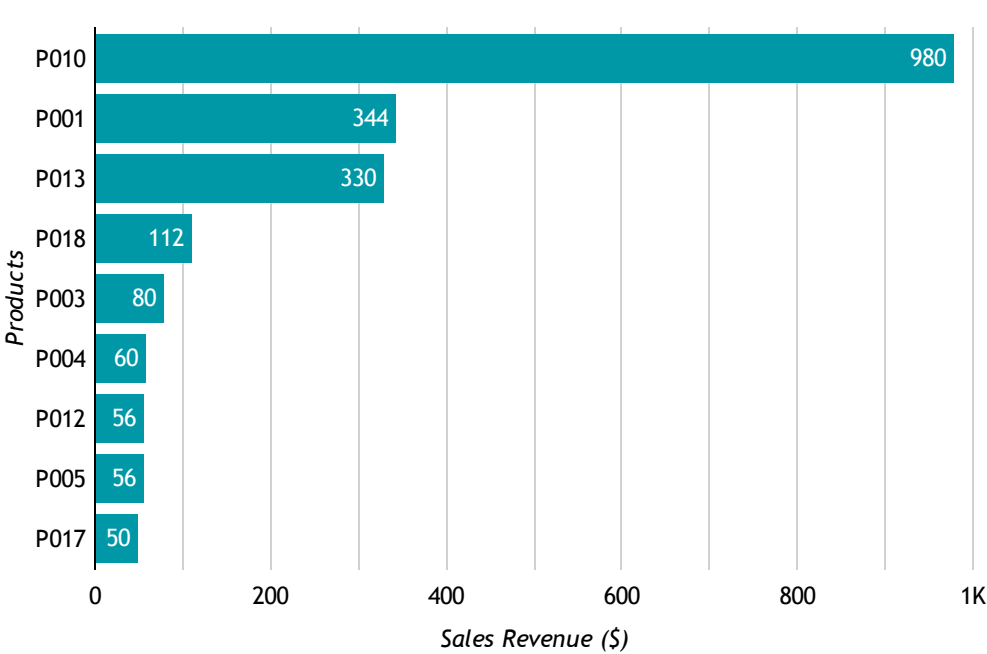
Percentage Distribution of Products Sold



Sales Revenue Vis a Vis Total Discount YTD



Financial Insights: Products Generating Revenue



Campaign Insights

Coupon Code	Sales Revenue (\$) ▼	Discount Amount (\$)	Total Buyers
null	1.7K	0	28
CYBER2021	224	56	8
SALE111121	70	17.5	2
FLASH20	60	12	2
SALE01	20	4	1
OPENINGSALE08082021	20	4	1

1 - 6 / 6

Buyer's Country Vis a Vis Revenue Generated

