

Overview of Sales Report 2014-2017

Record Count

262

⬆ 35.1%

Total Sales

80.3K

⬆ 24.0%

Total Profit

19.3K

⬆ 40.2%

%Profit

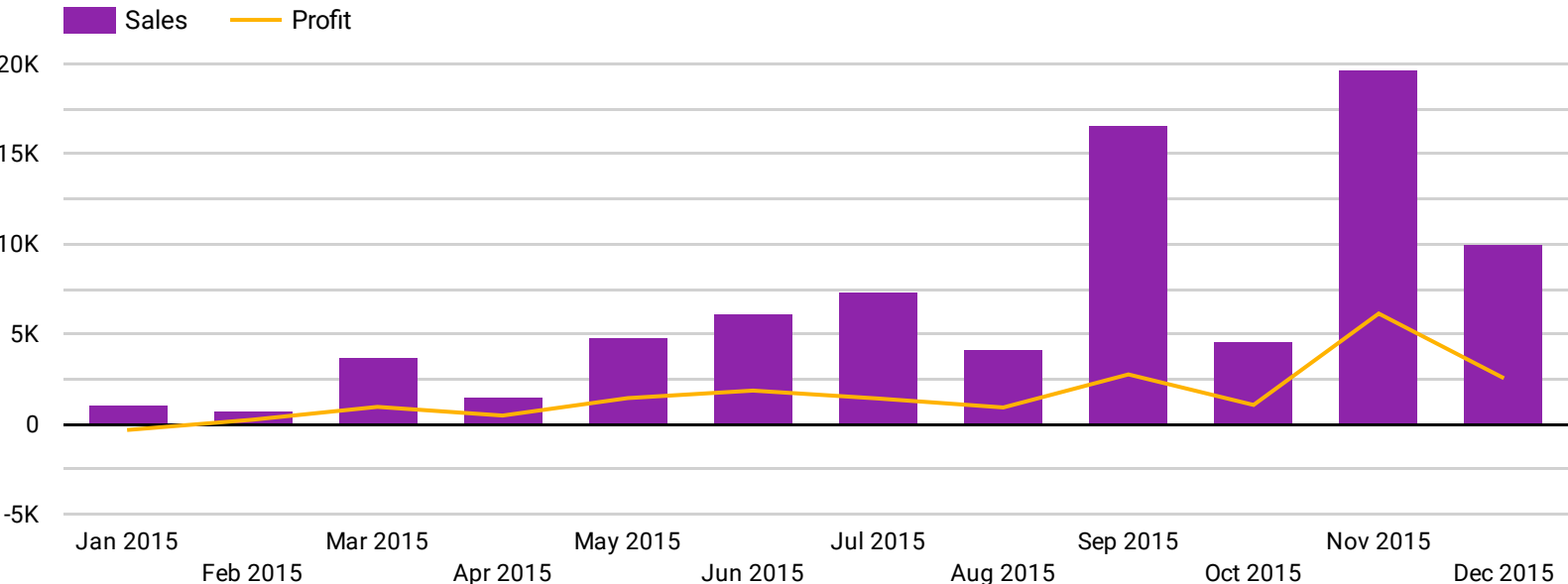
24.00%

⬆ 13.1%

Total Quantity

966

⬆ 29.5%



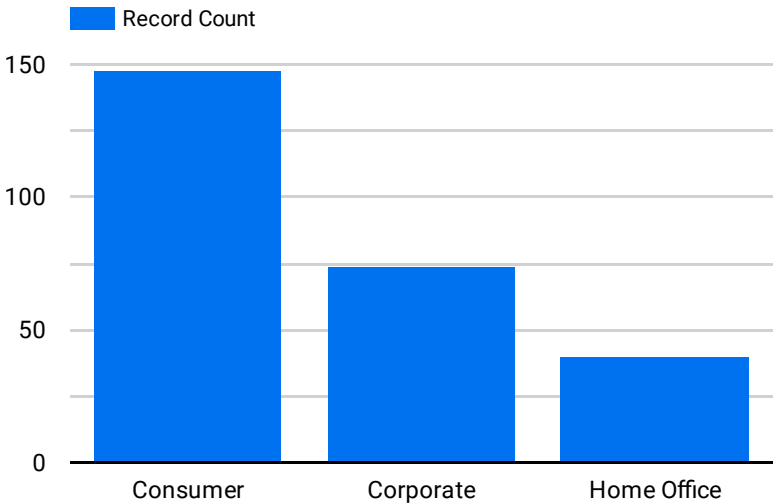
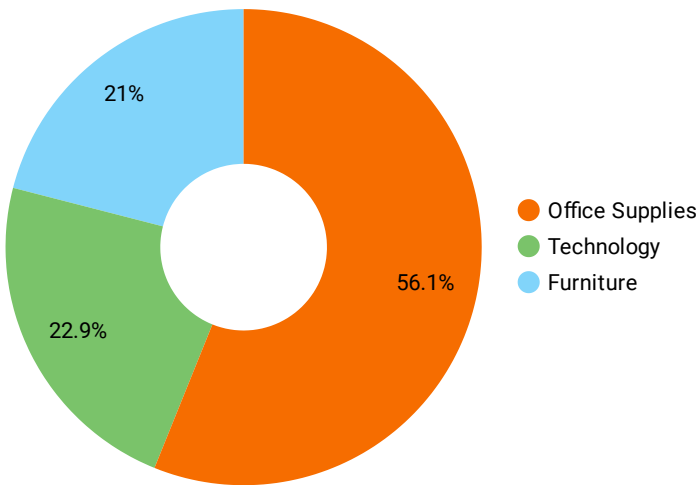
	Customer Name	Postal Code	State	City	Average Sales	Average Profit	#records ▾
1.	Peter Fuller	10035	New York	New York City	767.82	54.33	10
2.	Naresj Patel	10024	New York	New York City	338.56	80.01	10
3.	Tamara Manning	13021	New York	Auburn	32.21	7.46	6
4.	Mark Packer	10035	New York	New York City	333.8	42.18	5
5.	Dave Hallsten	10035	New York	New York City	289.13	91.31	5
6.	Valerie Dominguez	10011	New York	New York City	444.01	168.39	5
7.	Andy Gerbode	10011	New York	New York City	130.95	-16.14	5
8.	Natalie Webber	10024	New York	New York City	676.9	216.59	5

1 - 100 / 125 < >

Jan 1, 2015 - Dec 31, 2015 ▾

State: Washiton, New York

(2) ▾



Overview of Sales Report 2014-2017

Segment

