




SPORT ANALYSIS-PSL



GROUP MEMBERS:
NEETA CHOUDHRY
NAVEERA KAMAL
NOOR UL AIN




TABLE OF CONTENTS

- Introduction
- Problem Statement
- Objectives
- Data Overview
- Exploratory Data Analysis
- Key Findings
- Recommendation

INTRODUCTION

- ❑ Pakistanis deeply passionate about cricket, integral to culture.
- ❑ Pakistan Super League (PSL) pivotal, gains massive attention.
- ❑ "SPORTS Analysis - PSL 2016-2022 Data Analysis" project: Comprehensive PSL data analysis 2016-2022.



PROBLEM STATEMENT

- ❑ The "SPORTS Analysis - PSL" initiative is focused on addressing the challenges in extracting insights from vast PSL dataset
- ❑ The need for effective approach to derive valuable information.
- ❑ Enhancing data utilization for improved decision-making in PSL.

OBJECTIVES

- ☐ Teams Performance Analysis
- ☐ Top runs scorer of the Season
- ☐ Impact of Players Age on their Performance
- ☐ Top Players with 100s and 50s
- ☐ Top Bowler and Batsman Averages
- ☐ Performance of All Rounder Players
- ☐ Top players with most Catches
- ☐ Top players with most Stumps
- ☐ Number of 50s scored by teams
- ☐ Players Age Distribution

DATA OVERVIEW

- ❑ We obtained the dataset from Kaggle, which includes:
<https://www.kaggle.com/datasets/ibadkhanml/psl-matches-2016-to-2022?select=matches.csv>
- ❑ The PSL dataset encapsulates a comprehensive record of the Pakistan Super League cricket tournament, spanning from 2016 to 2022.
- ❑ It consists of multiple teams representing different cities in Pakistan.
- ❑ Notable venues include Dubai, Sharjah, Lahore, Rawalpindi and Karachi.
- ❑ PSL has witnessed international and local player participation.

KEY ATTRIBUTES

- ❑ **Match Details:**

- ☐ Match date and time.
- ☐ Venue and location of the match.
- ☐ Match outcome (win/loss/tie/abandoned).
- ☐ Match result summary (scores, wickets, overs, and run rates).

- ❑ **Team Information:**

- ☐ Names of the participating teams.
- ☐ Team abbreviations or codes.

KEY ATTRIBUTES

Cont..

- **Player Details:**
 - Names of players participating in each match.
 - Player roles (batsman, bowler, all-rounder, etc.).
- **Player Performance:**
 - Batting statistics (runs scored, balls faced, boundaries, etc.).
 - Bowling statistics (overs bowled, wickets taken, economy rate, etc.).
 - Fielding contributions (catches, run-outs).
- **Player Ratings:**
 - Player ratings that reflect performance and impact.

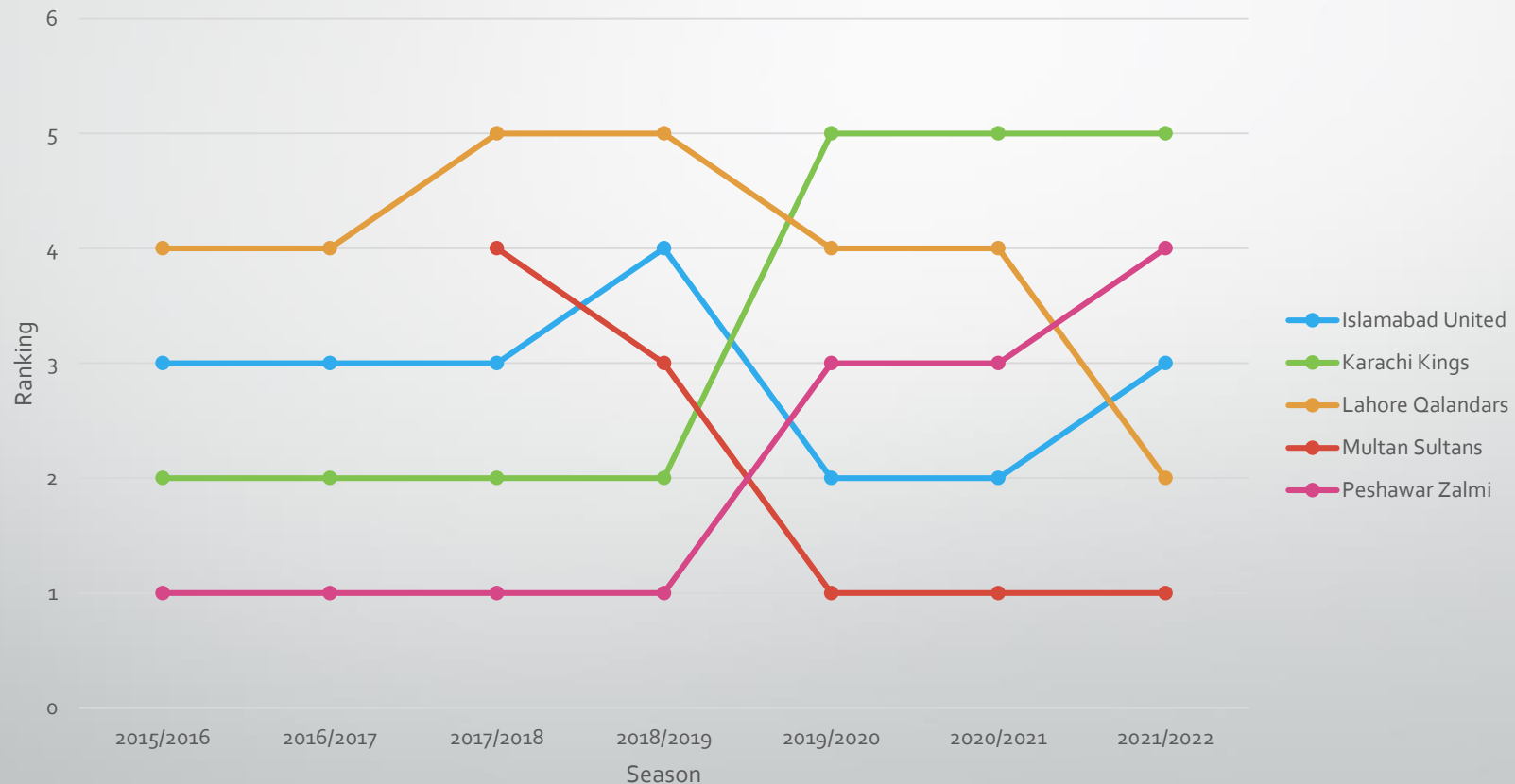
EXPLORATORY DATA ANALYSIS

- ❑ EDA is an approach in data analysis.
- ❑ It involves systematic examination, summarization, visualization, and interpretation of data sets.
- ❑ The goal is to extract meaningful insights, patterns, and relationships from the data.
- ❑ EDA helps analysts explore data from different angles and perspectives.



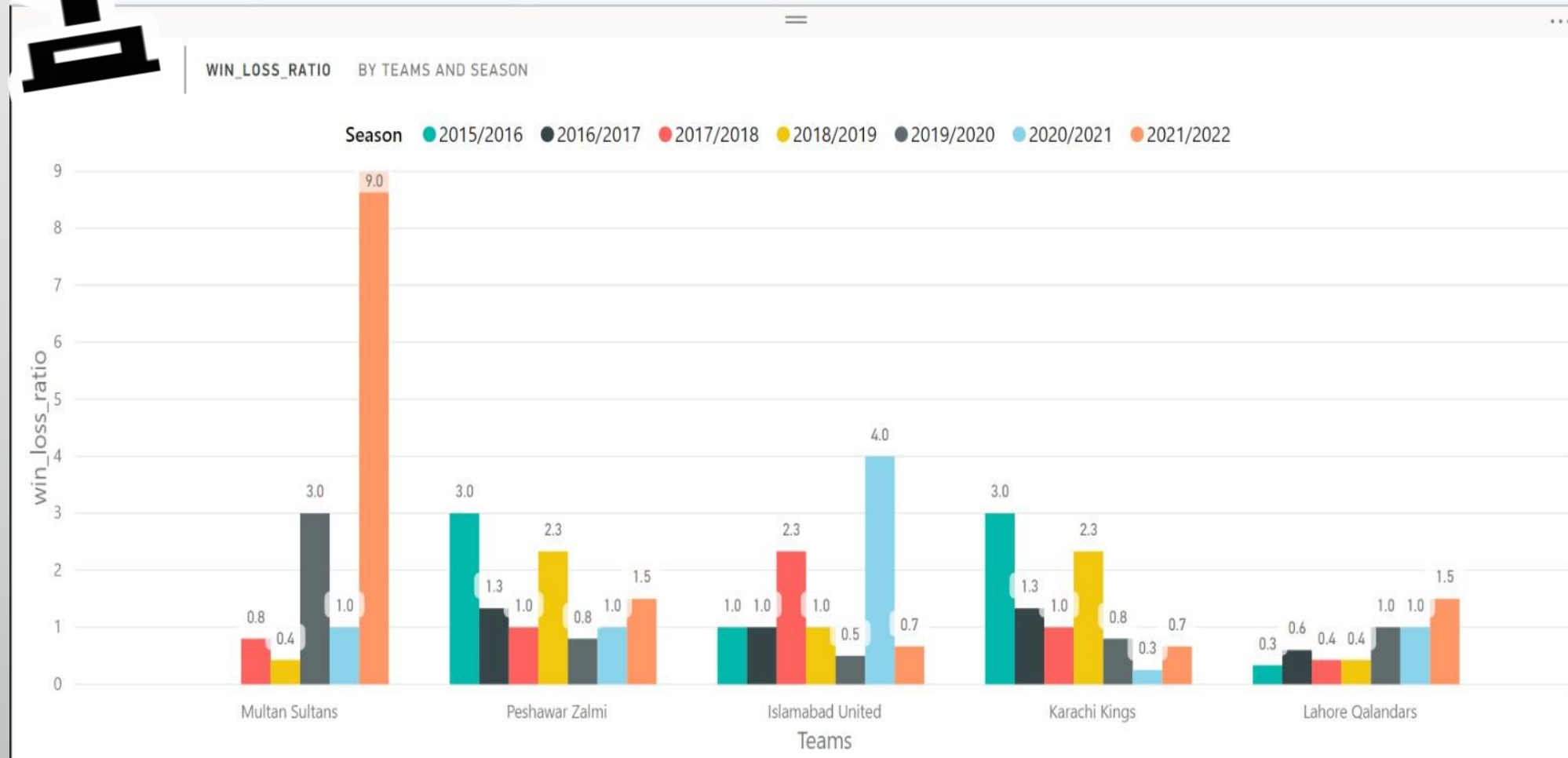
KEY FINDINGS

Correlating Team Performance, Points, NRR, and Ranks Across Seasons





Team Win-Loss Ratios by Season



In the period of 2021/2022, Multan Sultans achieved an impressive win percentage of 90%, marking the highest rate of victories among all teams.

Top Run Scorers In Each Season



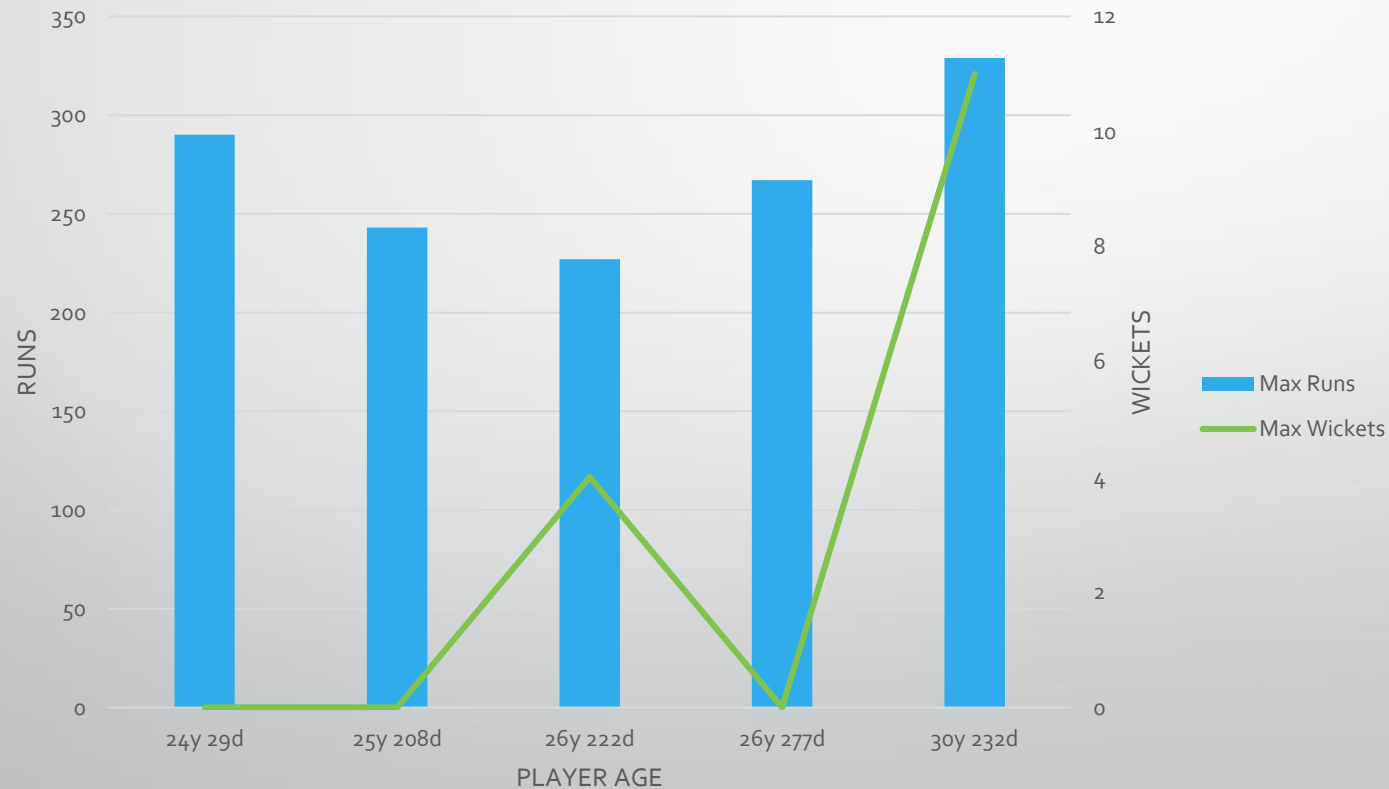
Fakhar Zaman, representing Lahore Qalandars, stands as the foremost top scorer in the Pakistan Super League (PSL), boasting an impressive tally of 588 runs.



Impact of Player Age on Performance in Each Season


psl_session

2015/20... 2016/20... 2017/20... 2018/20... 2019/20... 2020/20... 2021/20...



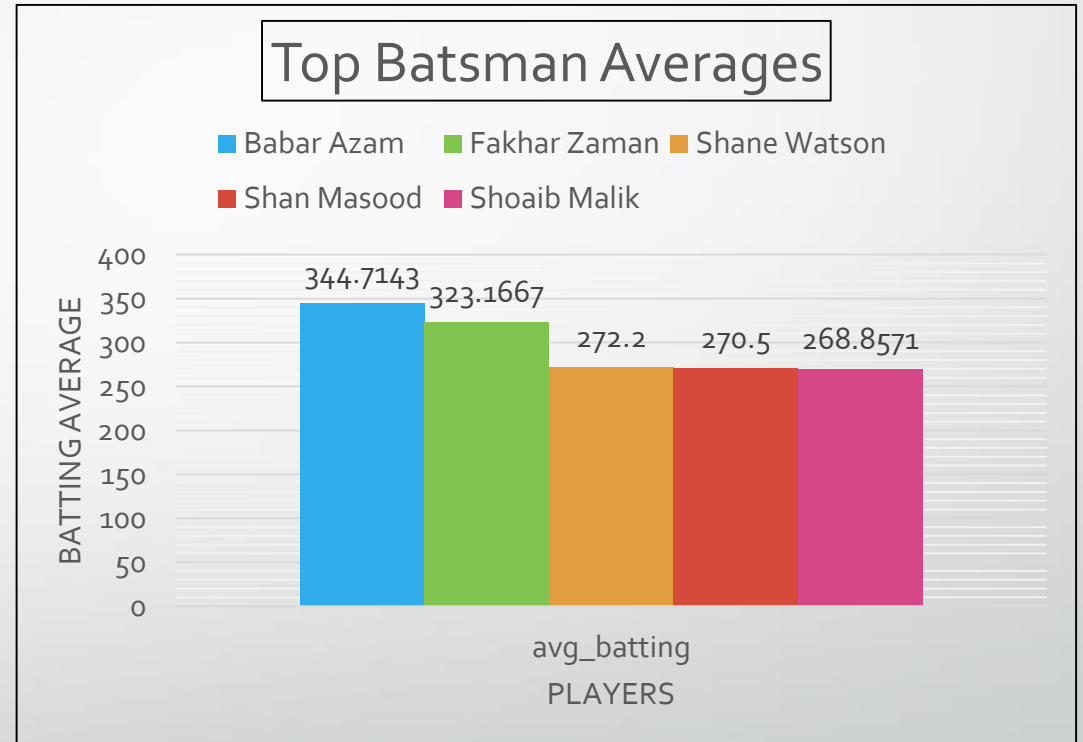


Top Bowling Averages in PSL:



Jofra Archer holds the distinction of having the highest bowling average of 2.5 in the Pakistan Super League.

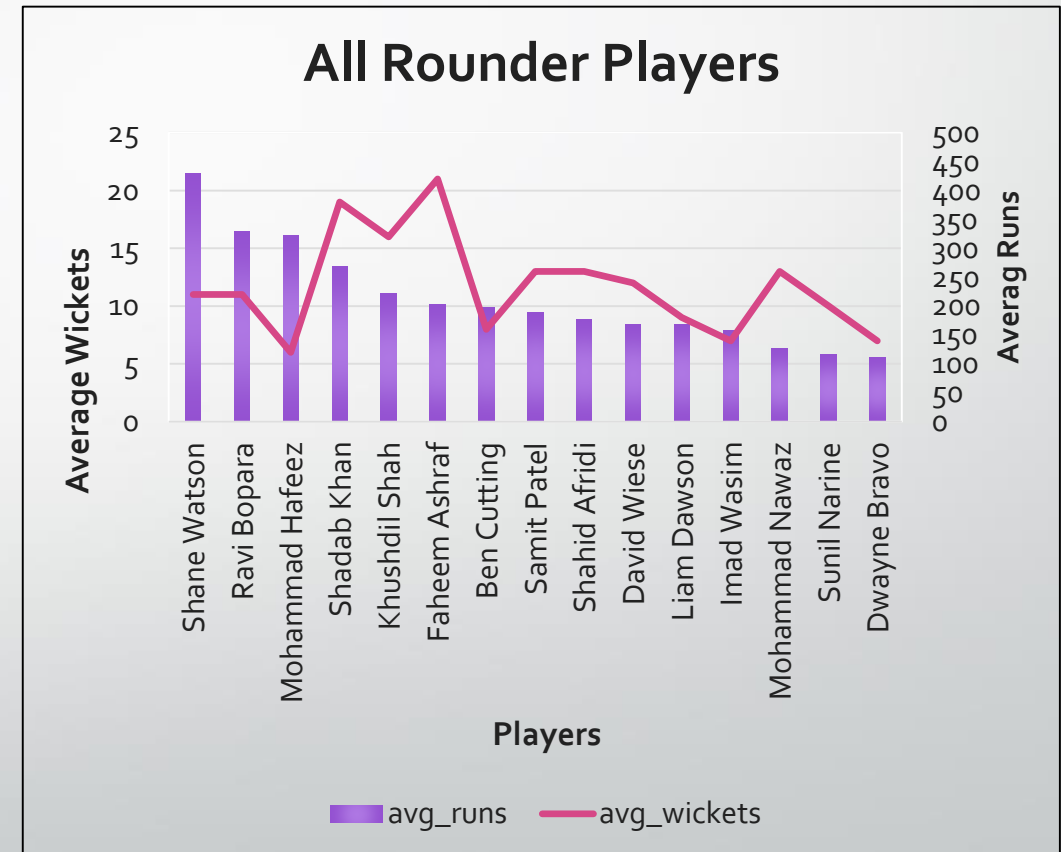
Top Batsmen Averages in PSL:



Babar Azam holds the distinction of having the highest batting average of 344.7143 in the Pakistan Super League.

Prominent All-Rounders and Their Impact on Batting and Bowling Performances:

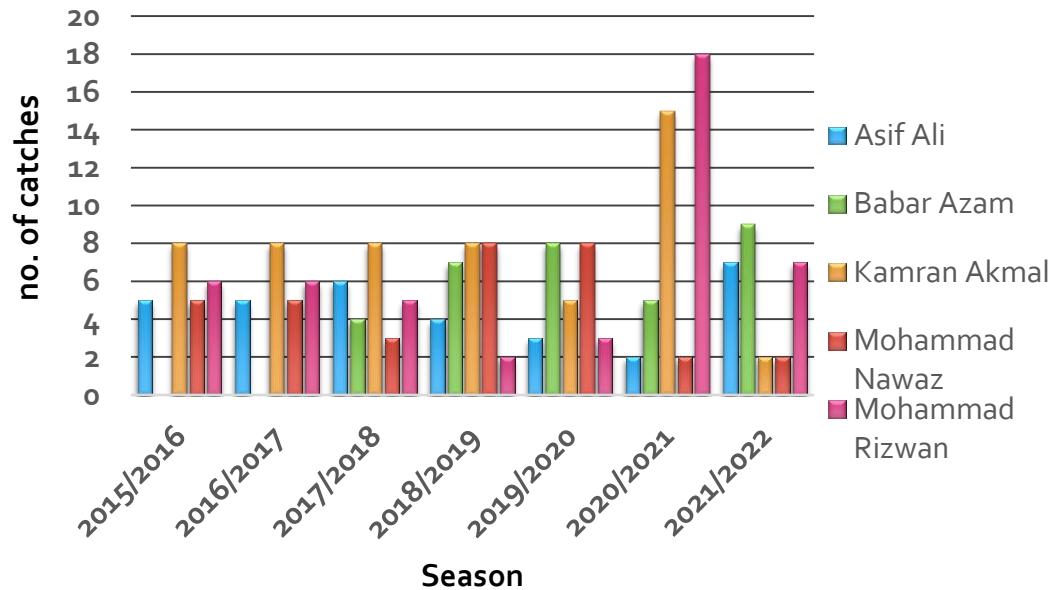
- ❑ Analyzing the all-rounder players in the PSL offers valuable insights into their multifaceted contributions to the league.
- ❑ Shane Watson stands out as the leading all-rounder in the Pakistan Super League, boasting both the highest run total and the most wickets among players who excel in both batting and bowling roles





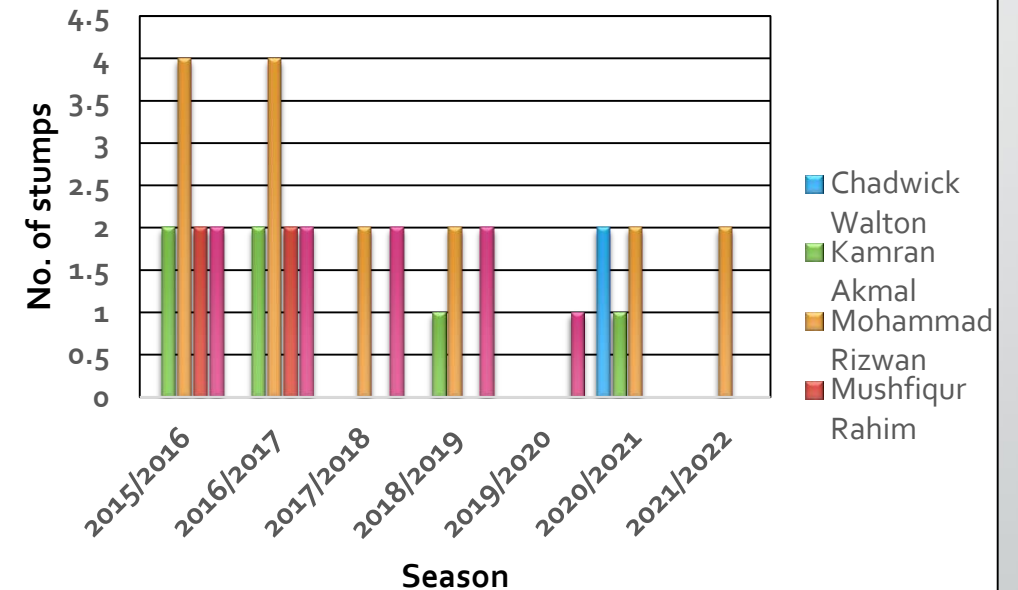
Top Fielders : Most Catches and Stumpings by Players

Top Player with most catches



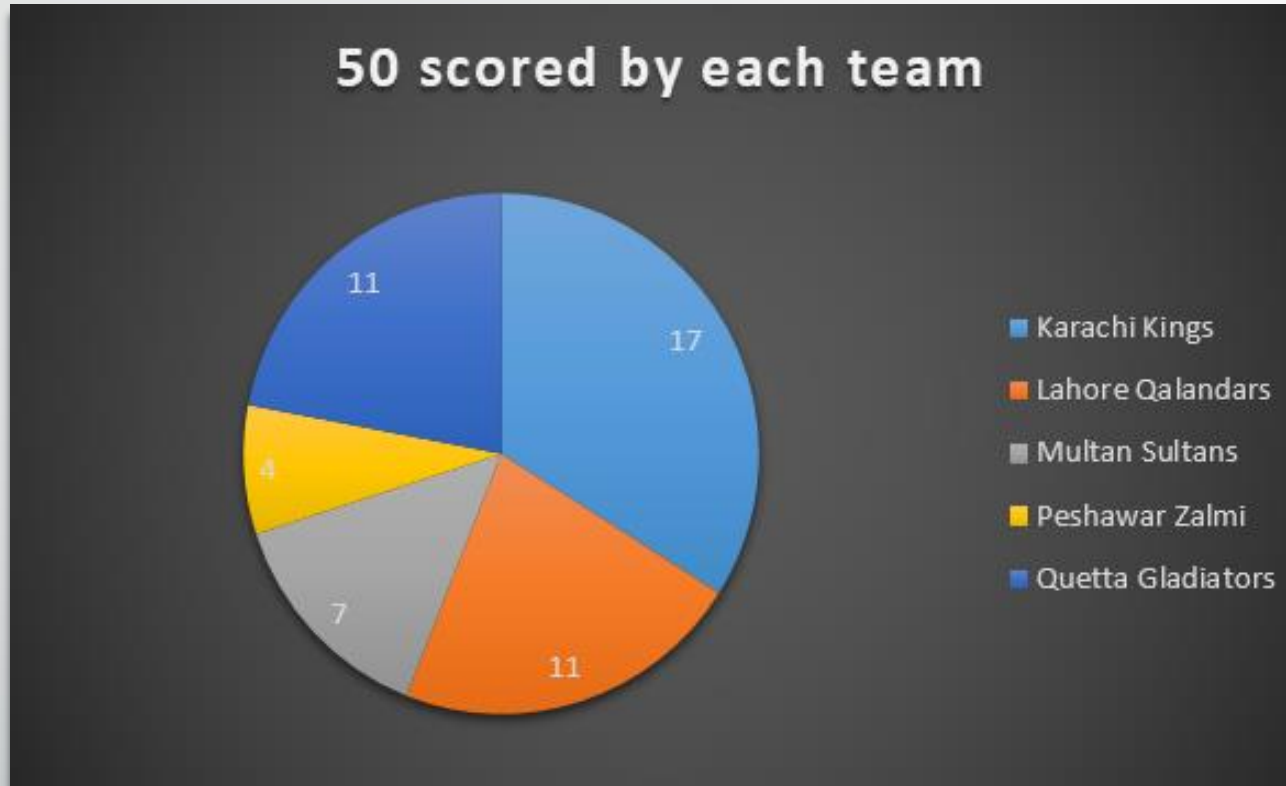
Kamran Akmal stands out for holding the distinction of having the most catches across all seasons in the Pakistan Super League.

Top Players with Most Stumps



Muhammad Rizwan stands out for holding the distinction of having the most stumpings across all seasons in the Pakistan Super League.

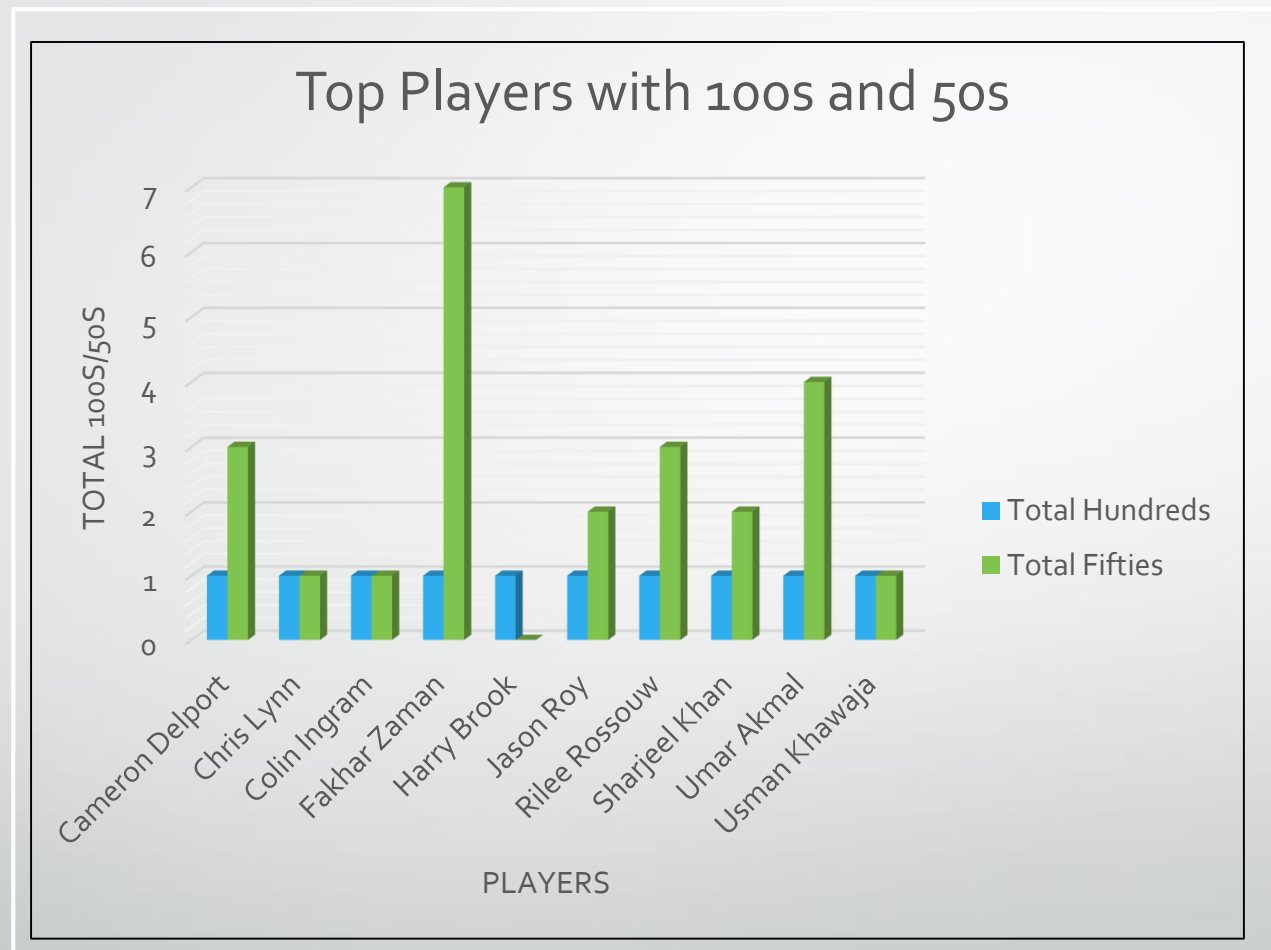
Team-Wise Analysis: Total Number of Half-Centuries (50s) Scored Across All Seasons



psl_session
2015/2016
2016/2017
2017/2018
2018/2019
2019/2020
2020/2021
2021/2022

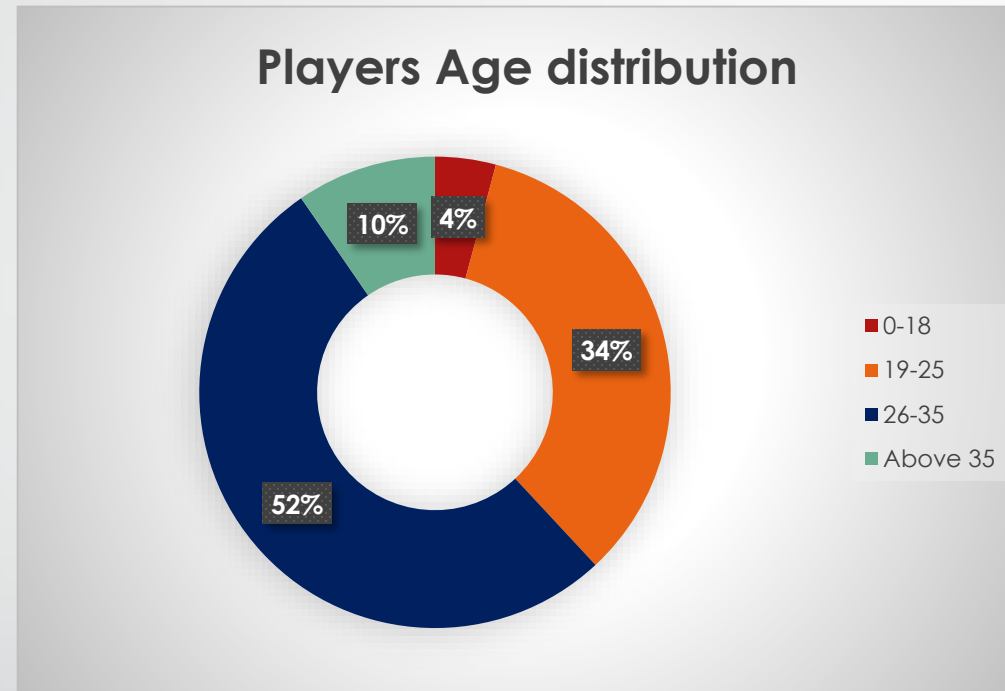
Karachi Kings has achieved the highest number of 50s scored, while Peshawar Zalmi has the lowest count of 50s scored among the teams.

Most Centuries and Half-Centuries Across All Seasons




Fakhar Zaman has achieved the milestone of scoring 7 half-centuries (50s) and 1 century (100) in the Pakistan Super League.

Age Distribution of Players A Comprehensive Overview



The age group distribution reveals a balanced mix of players across various stages, with a majority aged 19 to 35, signifying the core impactful players



RECOMMENDATION

- ❖ The dataset reveals a batsman's struggle against certain bowling styles through their strike rate, allowing us to propose focused practice against those bowlers for improvement.
- ❖ After evaluating the bowler's performance data, it's evident that suboptimal outcomes exist. To address this, we suggest focusing on targeted enhancements in physical conditioning and strength training to unleash their full potential.
- ❖ Strategically assemble player combinations that balance batting and bowling strengths while ensuring a suitable allocation of all-rounders. This approach enables the team to effectively adapt to match conditions and drive favorable outcomes.



THANKS!

**DO YOU HAVE
ANY QUESTIONS?**

