

HR DATA

HR

R&D

Sales

Employee count

Left Employee

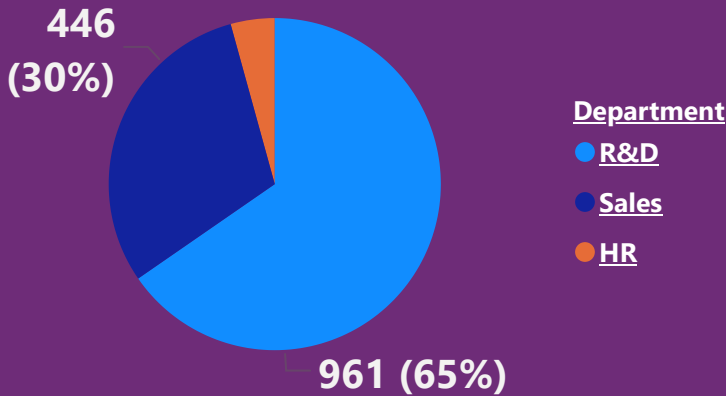
Working Employee

1470

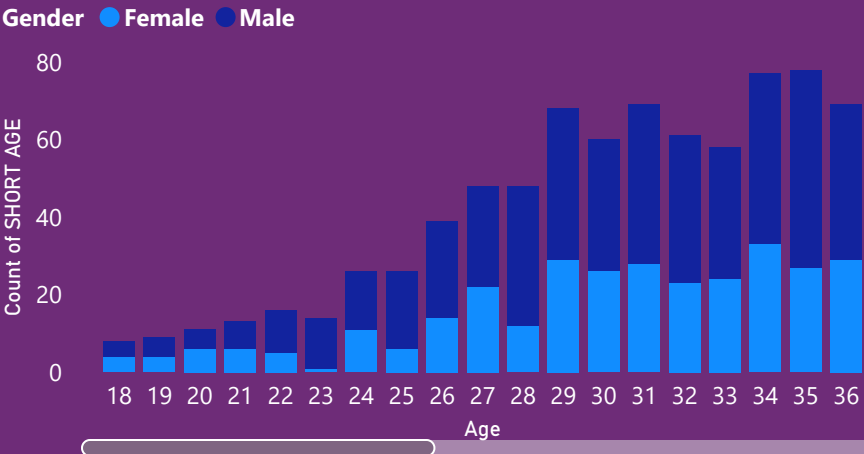
1233

237

Employee Count by Department

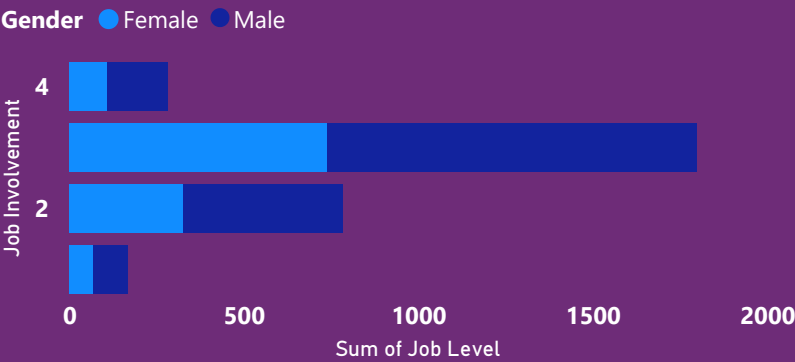


Count of Age by Gender

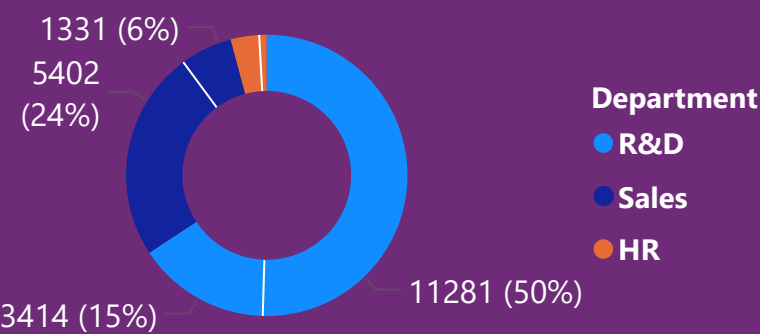


Department	Job Role	Sum of Employee Count	Employee
HR	Human Resources	1	103
HR	Human Resources	1	1049
HR	Human Resources	1	1098
HR	Human Resources	1	1152
HR	Human Resources	1	1164
HR	Human Resources	1	1207
HR	Human Resources	1	1231
HR	Human Resources	1	1289
HR	Human Resources	1	1314
HR	Human Resources	1	133
Total		1470	

Gender wise job profile



Performance Rating wise salary



AGE WISE EMPLOYEE

