

OBSERVATION #1

TOTAL NUMBER OF UNIQUE
PLAYERS: **1275**

TOTAL NUMBER OF
ROUNDS: **842,765**

AVERAGE SPIN PER
PLAYER: **661 SPIN**

MAX SPIN: **25,438 SPIN**
MIN SPIN: **1 SPIN**

OBSERVATION # 2

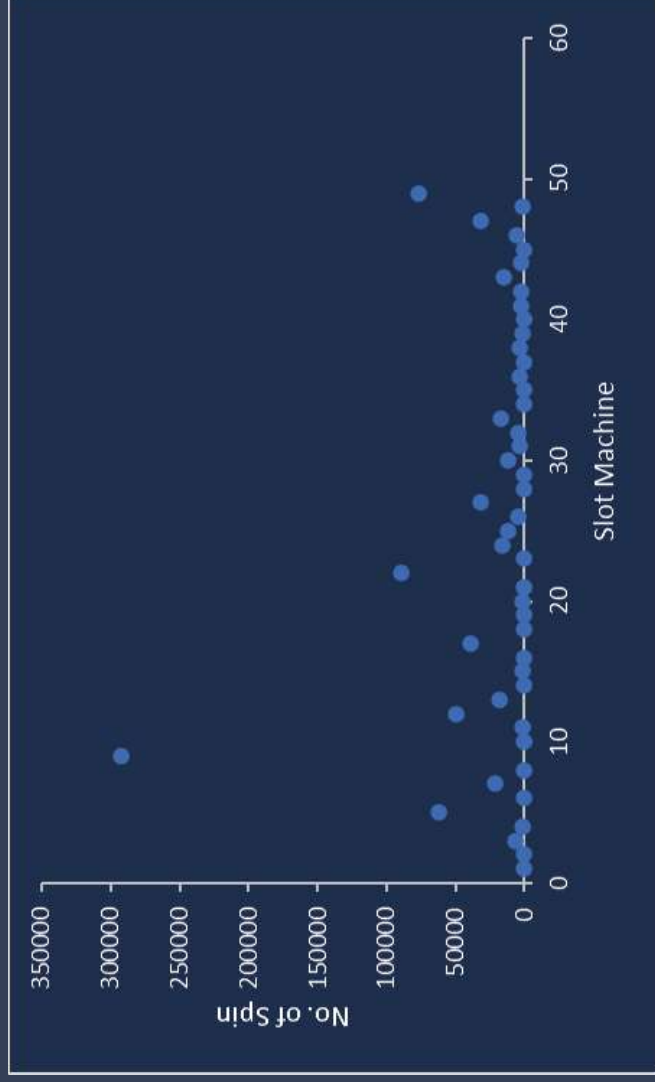
MEAN SLOTMACHINE USAGE
PER SESSION: **1.5752**

TOTAL NUMBER OF SLOT
MACHINES: **49**

TOTAL NUMBER OF
UNIQUE SESSION: **5377**

HIGHEST RECORDED
SESSION OF A PLAYER: **54**

OBSERVATION # 2



AVERAGE SPIN PER
MACHINE: **17,199**

HIGHEST SPIN:
CLEOPATRA

LOWEST SPIN:
CASINO CLASSIC SEVENS

OBSERVATION #3

THE PROBABILITY OF HITTING
THE VARIOUS WIN_TYPES IN
ANY GIVEN ROUND?

$$\frac{1}{7} \text{ (Hitting one in a round)} \\ \text{(Total Outcome)}$$

$$= 0.1429 \text{ or } 14.29 \%$$

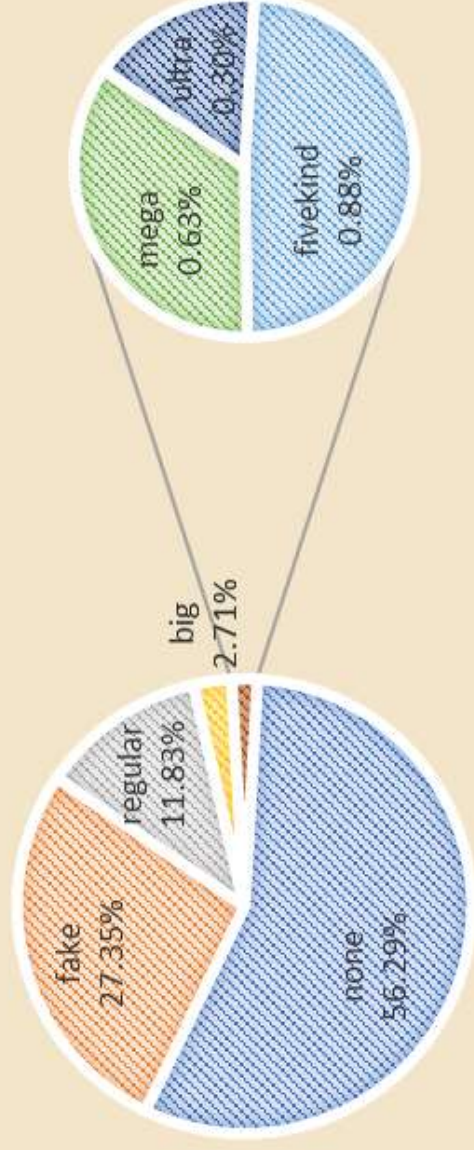
OBSERVATION #3

Probability of Losing and Winning

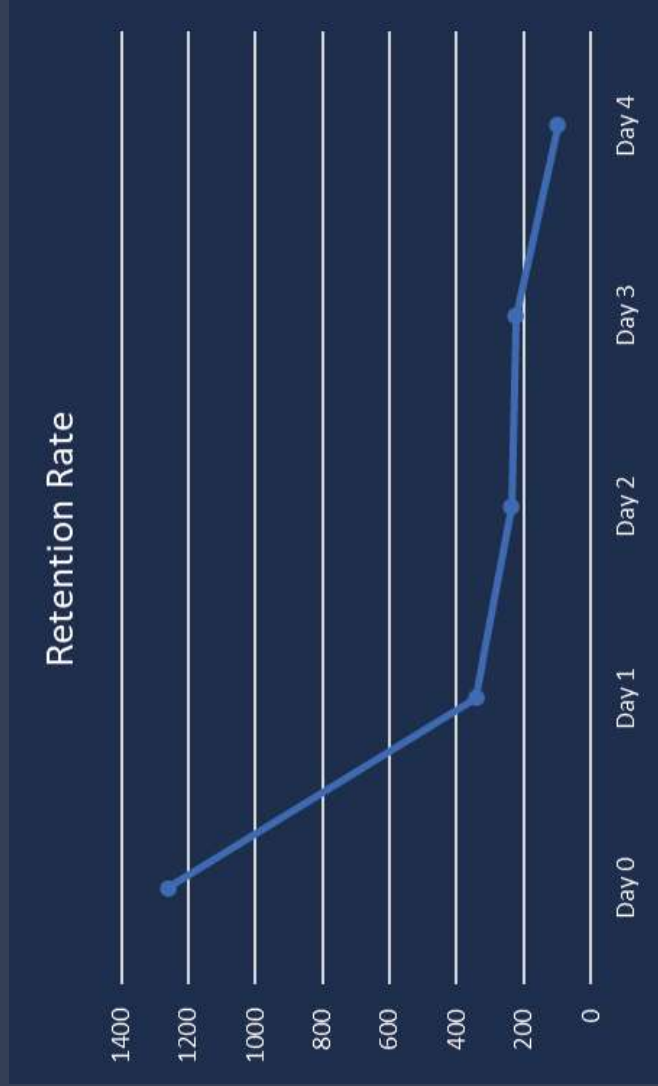


OBSERVATION #3

Win types distribution



OBSERVATION # 4



Day 0	1261
Day 1	341
Day 2	235
Day 3	223
Day 4	98

OBSERVATION #5

RTP per slot machine

