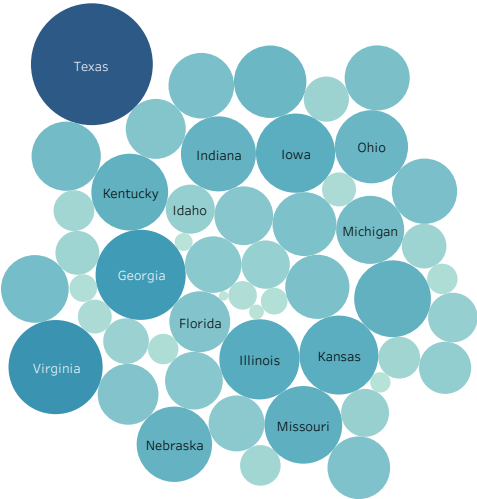
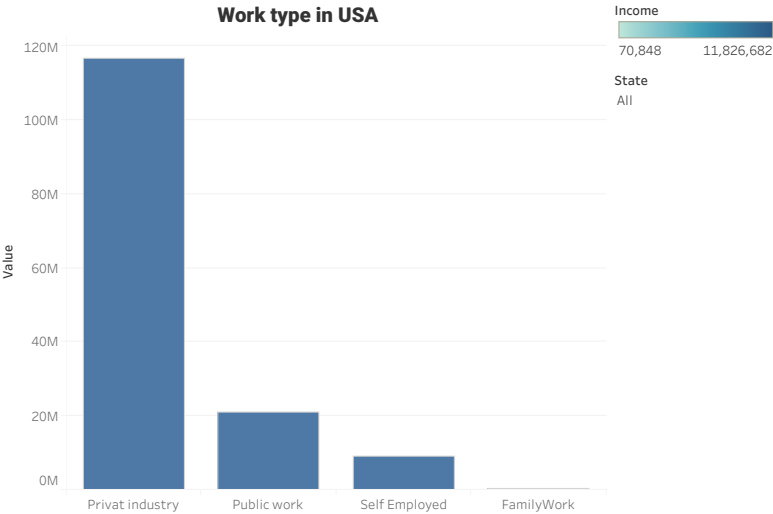


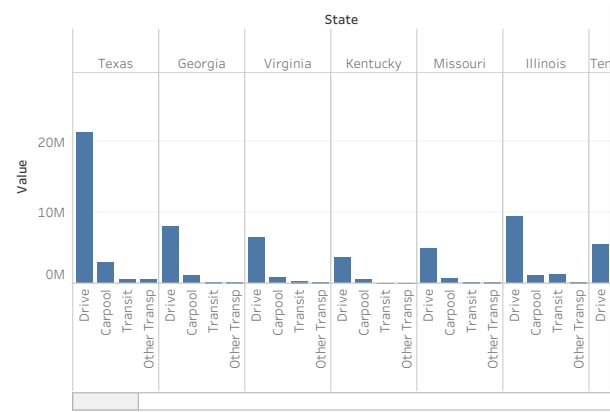
Total Income per state



Work type in USA

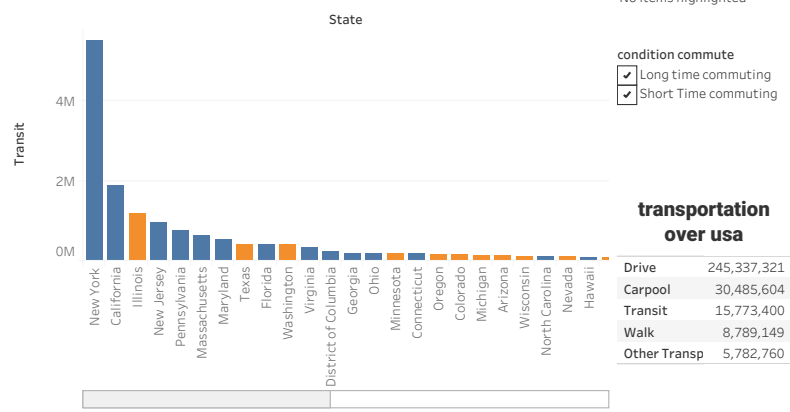


Which states have the most transportation?



Drive : percent commuting alone in a car
carpool : percent carpooling in a car
Transit : percent commuting on public transportation
Other Transp : percent commuting via other means

Commuting on public transportation in each state



Highlight State
No items highlighted

condition commute
☒ Long time commuting
☒ Short Time commuting

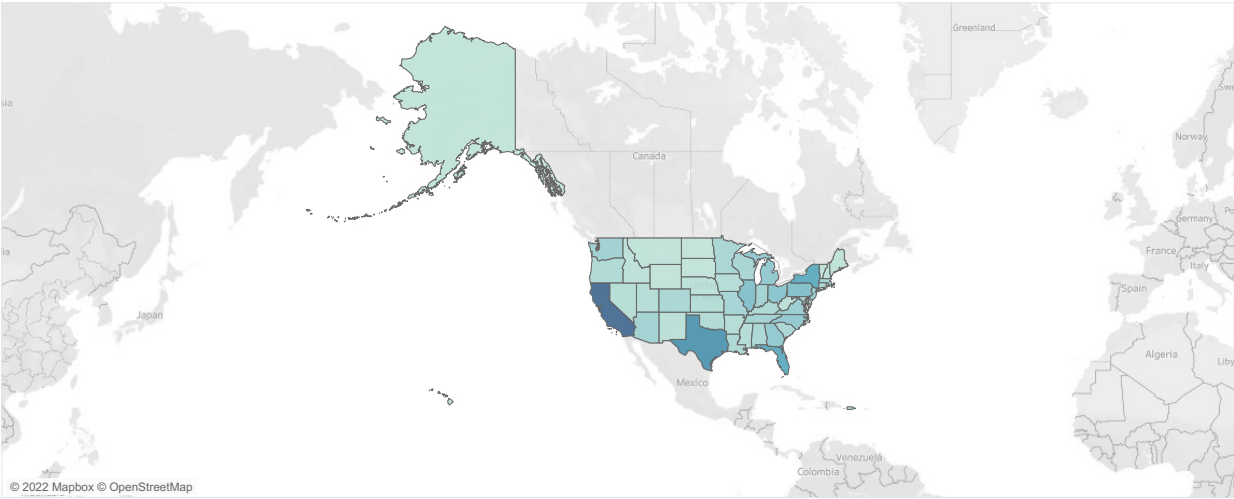
transportation over usa

Drive	245,337,321
Carpool	30,485,604
Transit	15,773,400
Walk	8,789,149
Other Transp	5,782,760

Sum of Transit for each State. Colors indicate whether a commute is short or long for each state

"for professionals only ignore it if you don't " => the condition : IIF(AVG([Mean Commute])> 24, "Long time commuting", "Short Time commuting")

Population per State

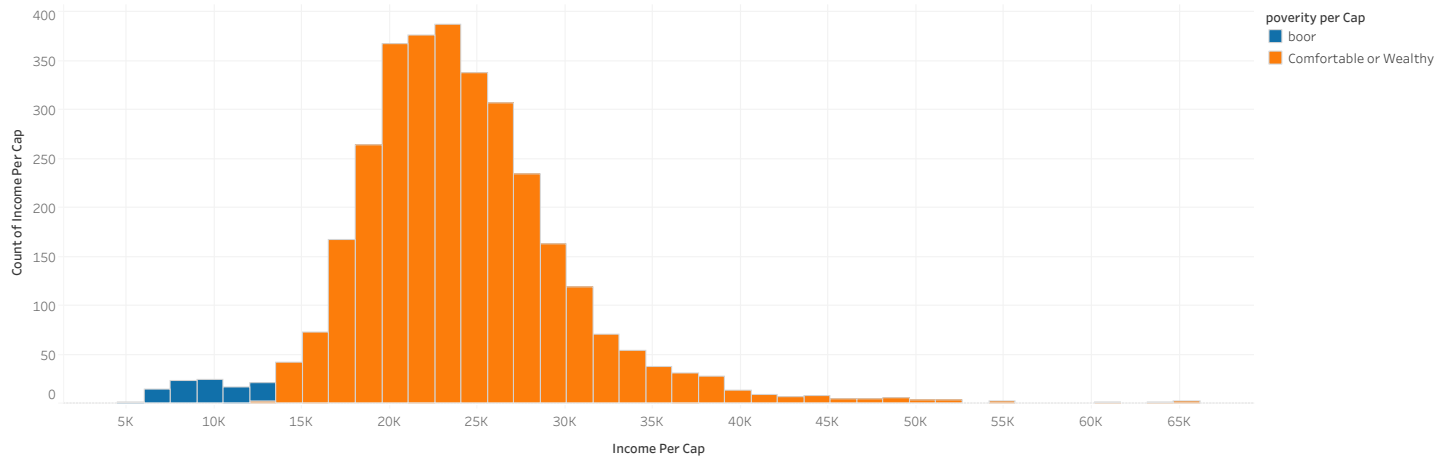


State
All

Authenticity in
USA

White	197,280,127
Hispanic	57,770,272
Black	38,789,021
Native	2,084,729
Pacific	469,538
Asian	3,936

How does income and poverty look across America?



Poverty per capita based on Aspe 2015 poverty guidelines (<http://bit.ly/3rfzk1T>)

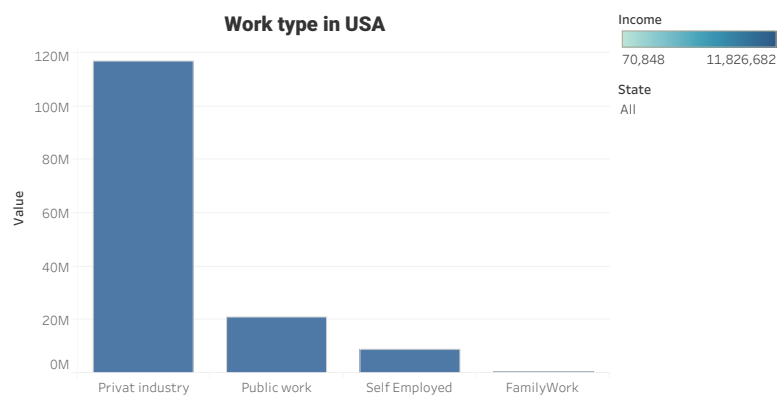
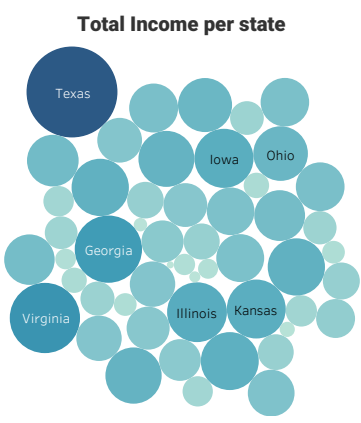
*for professionals only ignore it if you don't * => the condition : IIF([Income Per Cap] > 13500, "Comfortable or Wealthy", "poor")

The dashboard shows the information on in..

Using a car is the most common way of trans..

It can be seen that White Authenticity is ..

According to ASPE 2015 poverty guide, l..



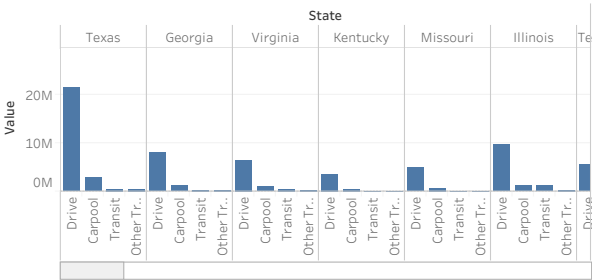
The dashboard shows the information on in..

Using a car is the most common way of trans..

It can be seen that White Authenticity is ..

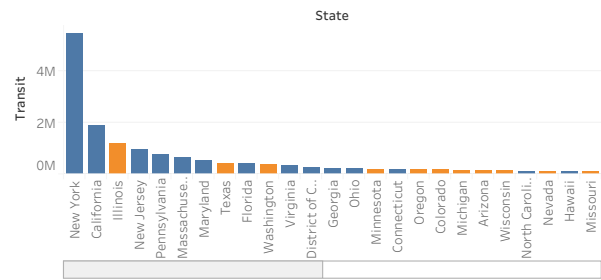
According to ASPE 2015 poverty guide, l..

Which states have the most transportation?



Drive : percent commuting alone in a car
carpool : percent carpooling in a car
Transit : percent commuting on public transportation
Other Transp : percent commuting via other means

Commuting on public transportation in each state



Sum of Transit for each State. Colors indicate whether a commute is short or long for each state

"for professionals only ignore it if you don't " => the condition : IIF(AVG([Mean Commute]) > 24, "Long time commuting", "Short Time commuting")

Highlight State
No items highlighted

condition commute
☒ Long time commuting
☒ Short Time commuting

transportation over usa

Drive	245,337,321
Carpool	30,485,604
Transit	15,773,400
Walk	8,789,149
Other Transp	5,782,760

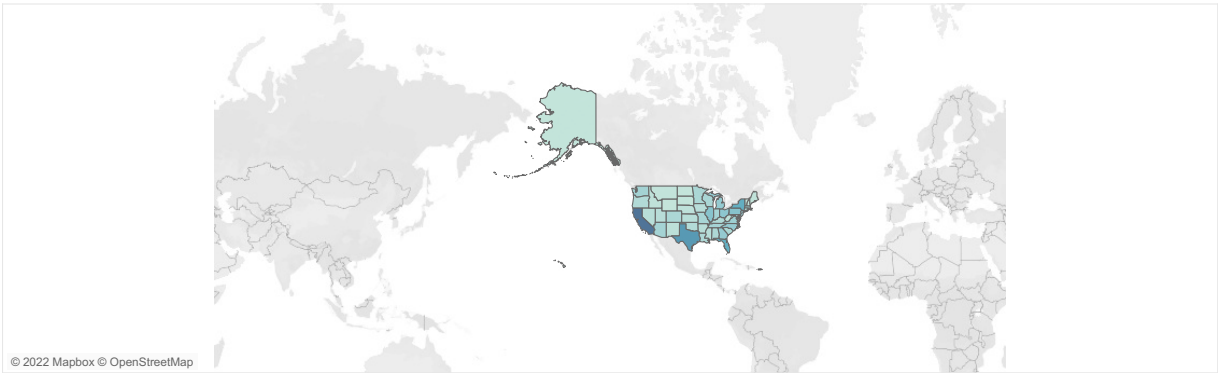
The dashboard shows the information on in..

Using a car is the most common way of trans..

It can be seen that White Authenticity is ..

According to ASPE 2015 poverty guide, l..

Population per State



State
All

Authenticity in USA

White	197,280,127
Hispanic	57,770,272
Black	38,789,021
Native	2,084,729
Pacific	469,538
Asian	3,936

The dashboard shows the information on in..

Using a car is the most common way of trans..

It can be seen that White Authenticity is ..

According to ASPE 2015 poverty guide, l..

