

Super Store Profit Report

- ☐ Alabama
- ☐ Arizona
- ☐ Arkansas
- ☐ California
- ☐ Colorado
- ☐ Connecticut
- ☐ Delaware
- ☐ District of Columbia
- ☐ Florida
- ☐ Georgia
- ☐ Idaho
- ☐ Illinois
- ☐ Indiana
- ☐ Iowa
- ☐ Kansas
- ☐ Kentucky
- ☐ Louisiana
- ☐ Maine
- ☐ Maryland
- ☐ Massachusetts
- ☐ Michigan
- ☐ Minnesota
- ☐ Mississippi
- ☐ Missouri

Sales

2.30M

Quantity

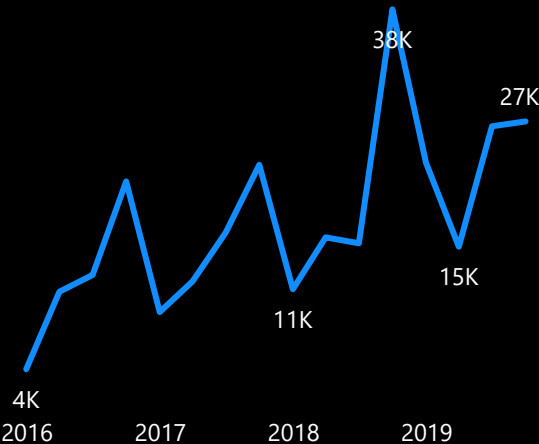
38K

Profit

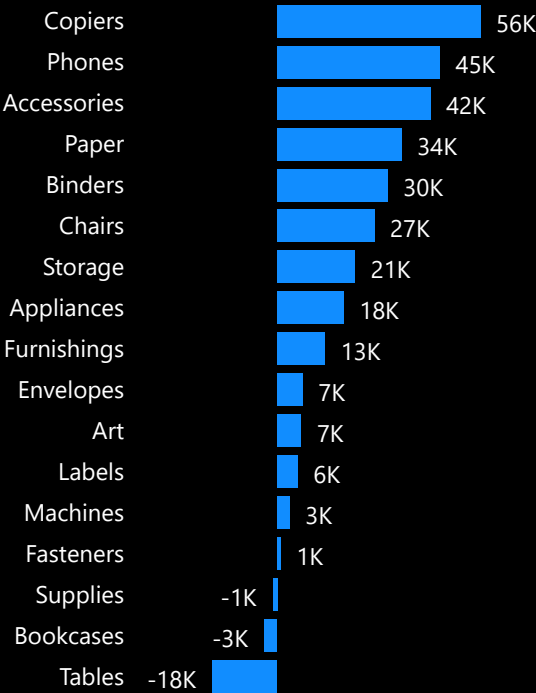
286.40K

Sub-Category	Central	East	South	West	Total
Accessories	33,956.08	45,033.37	27,276.75	61,114.12	167,380.32
Appliances	23,582.03	34,188.47	19,525.33	30,236.34	107,532.17
Art	5,765.34	7,485.76	4,655.62	9,212.07	27,118.79
Binders	56,923.28	53,498.00	37,030.34	55,961.11	203,412.73
Bookcases	24,157.18	43,819.33	10,899.36	36,004.12	114,880.00
Chairs	85,230.65	96,260.68	45,176.45	101,781.33	328,448.11
Copiers	37,259.57	53,219.46	9,299.76	49,749.24	149,528.03
Envelopes	4,636.87	4,375.87	3,345.56	4,118.10	16,476.40
Fasteners	778.03	819.72	503.32	923.22	3,030.29
Furnishings	15,254.37	29,071.38	17,306.68	30,072.73	91,705.16
Labels	2,451.47	2,602.93	2,353.18	5,078.73	12,486.31
Total	501,239.89	678,781.24	391,721.91	725,457.82	2,297,200.86

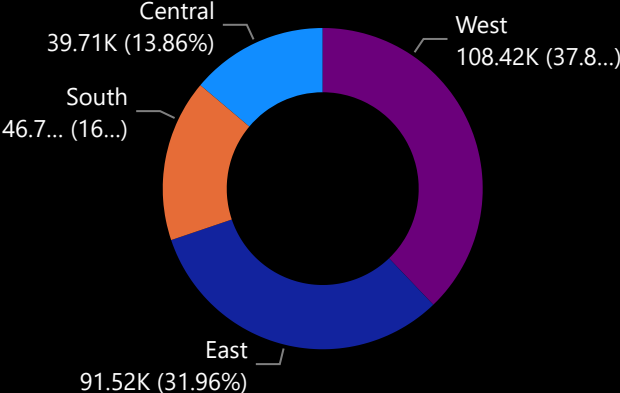
Profit by Year and Quarter



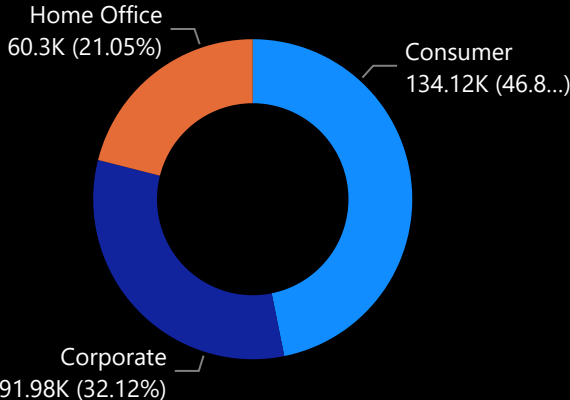
Profit by Sub-Category



Profit by Region



Profit by Segment



Profit by Category

