



Madji Ndogo Water

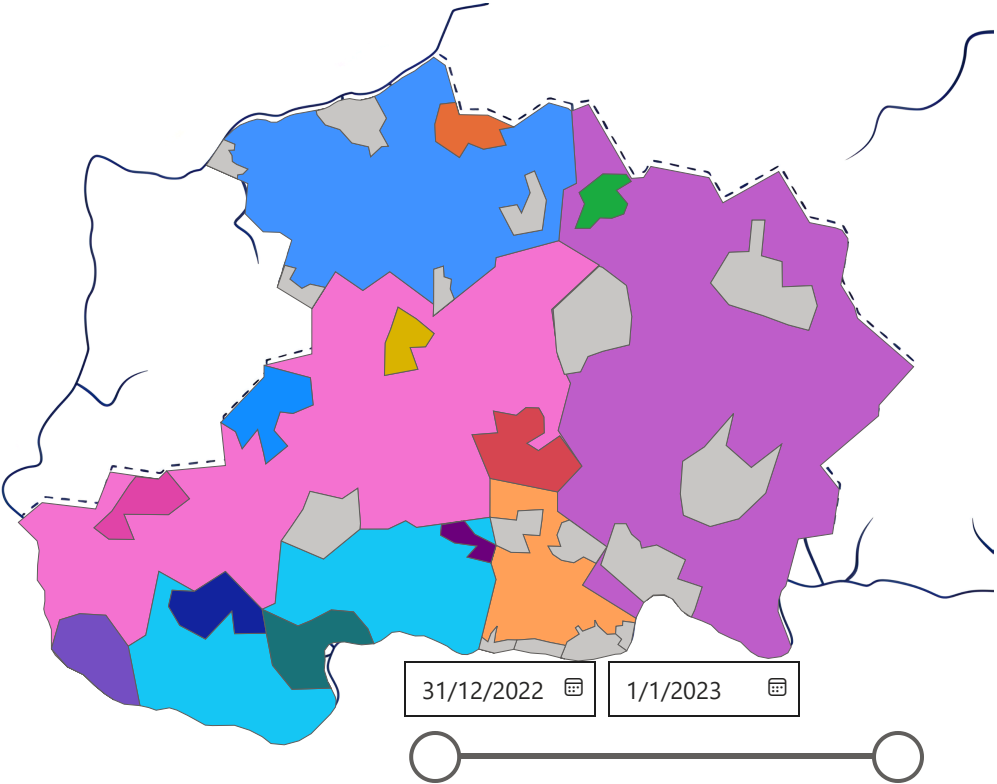
National Water Survey Results

33.59%

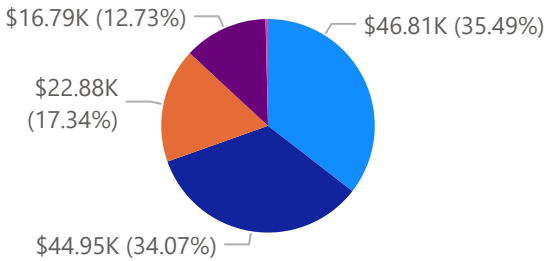
Basic_access_to_water

11K

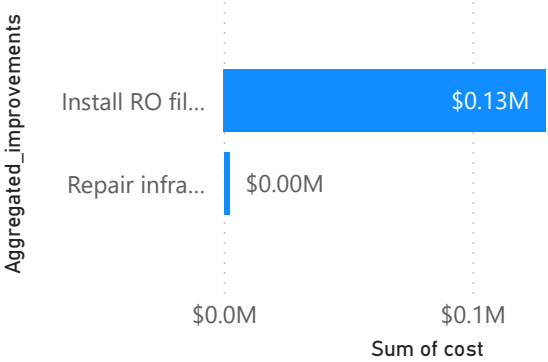
People_helped



Costs



Sum of cost by Aggregated_improvements



cumulative_cost and cumulative_budget by date_of_completion

131,915!

Goal: 128,450 (-2.7%)

0%

pct_project_complete

25369

more_to_go

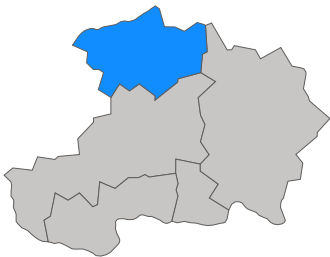
province_name

Akatsi	Kilimani
Amanzi	Sokoto
Hawassa	

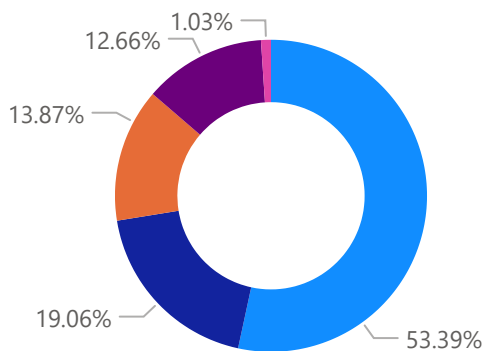


Sokoto Water

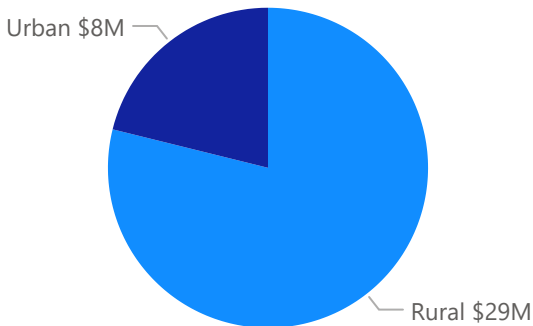
Water Survey Results



Budget Allocation

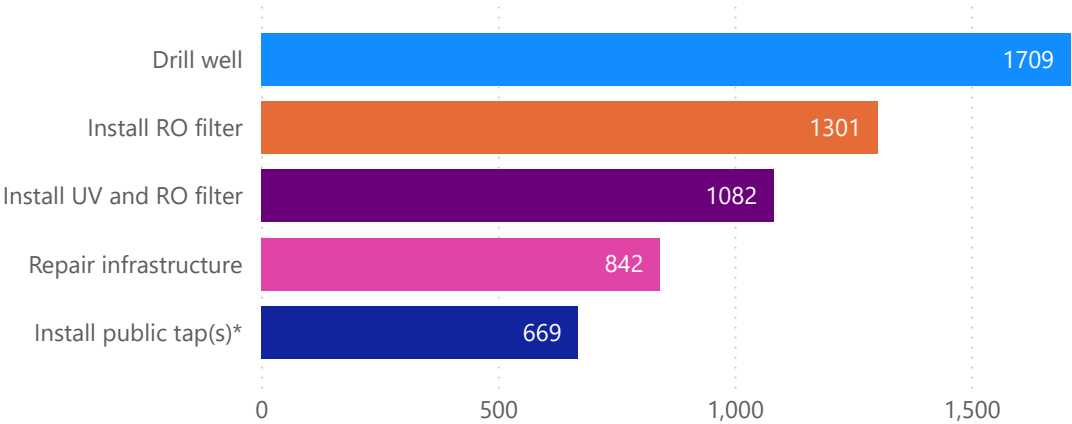


Rural/Urban Spending



town_name	Population	Count of improvement	Budget	cost/citizen
Rural_Sokoto	3989718	3852	\$29,243,025	7.33
Ilanga	420790	415	\$1,752,950	4.17
Majengo	338162	332	\$1,523,550	4.51
Kofi	295438	278	\$1,330,350	4.50
Bahari	259578	254	\$1,188,700	4.58
Marang	256826	265	\$1,119,900	4.36
Cheche	213922	207	\$921,000	4.31
Total	5774434	5603	\$37,079,475	6.42

Improvements



Aggregated_improvements	Count of improvement	Sum of Budgeted_improvement_cost
Drill well	1709	\$19,796,500
Install public tap(s)*	669	\$5,142,000
Install RO filter	1301	\$7,066,500
Install UV and RO filter	1082	\$4,692,800
Repair infrastructure	842	\$381,675
Total	5603	\$37,079,475

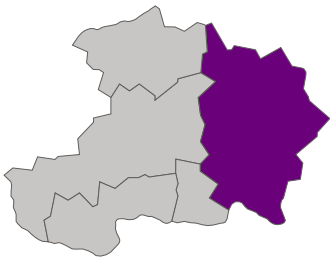
Total Budget

\$37,079,475.00

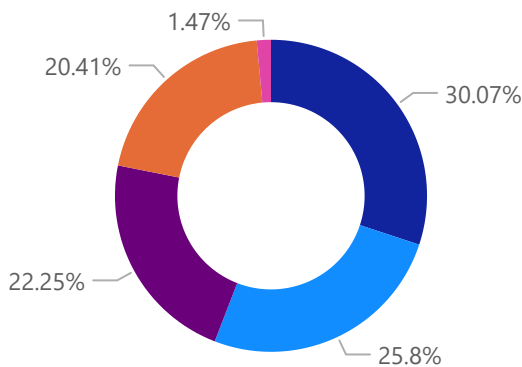


Kilimani Water

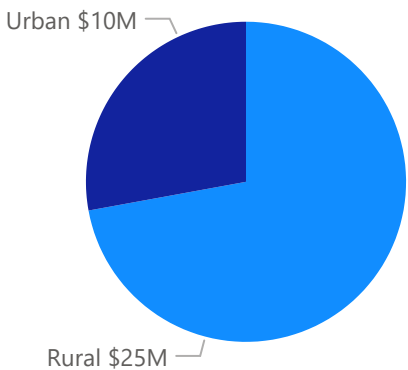
Water Survey Results



Budget Allocation

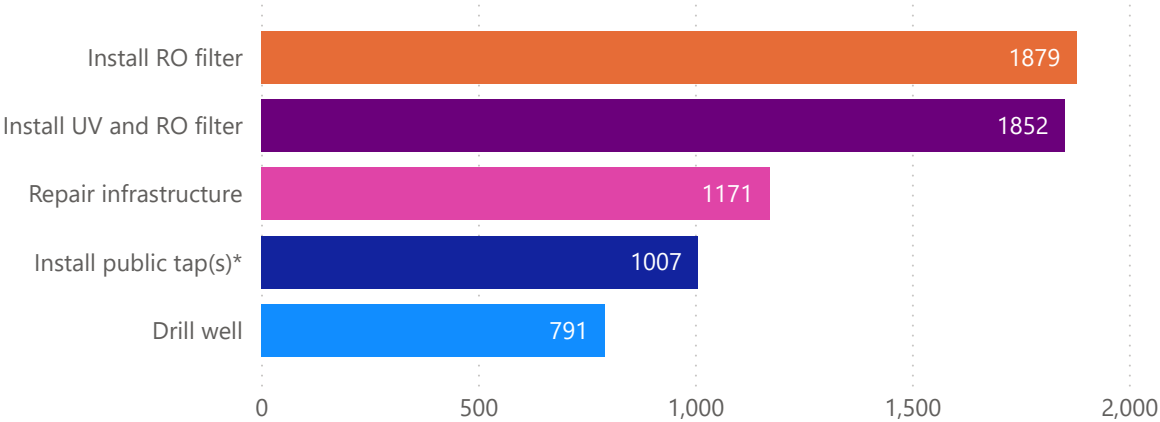


Rural/Urban Spending



town_name	Population	Count of improvement	Budget	cost/citizen
Rural_Kilimani	4054284	4033	\$24,899,025	6.14
Zuri	857186	540	\$2,429,400	2.83
Mrembo	494438	655	\$2,220,650	4.49
Harare-K	416282	533	\$1,786,050	4.29
Isiqalo	392316	499	\$1,658,250	4.23
Amara	370258	440	\$1,527,850	4.13
Total	6584764	6700	\$34,521,225	5.24

Improvements



Aggregated_improvements	Count of improvement	Sum of Budgeted_improvement_cost
Drill well	791	\$8,908,000
Install public tap(s)*	1007	\$7,047,000
Install RO filter	1879	\$10,380,300
Install UV and RO filter	1852	\$7,680,000
Repair infrastructure	1171	\$505,925
Total	6700	\$34,521,225

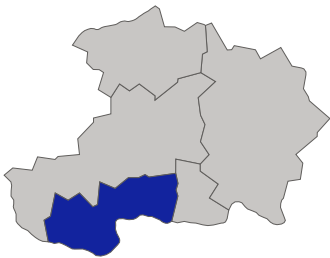
Total Budget

\$34,521,225.00

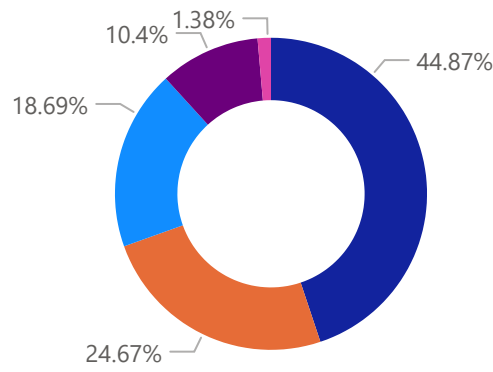


Kilimani Water

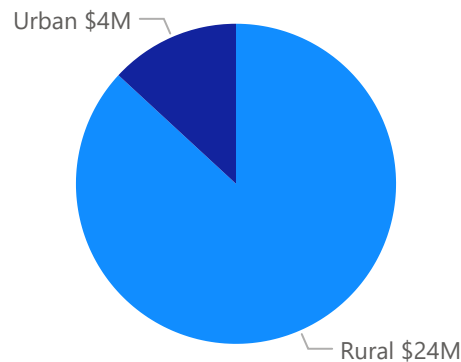
Water Survey Results



Budget Allocation

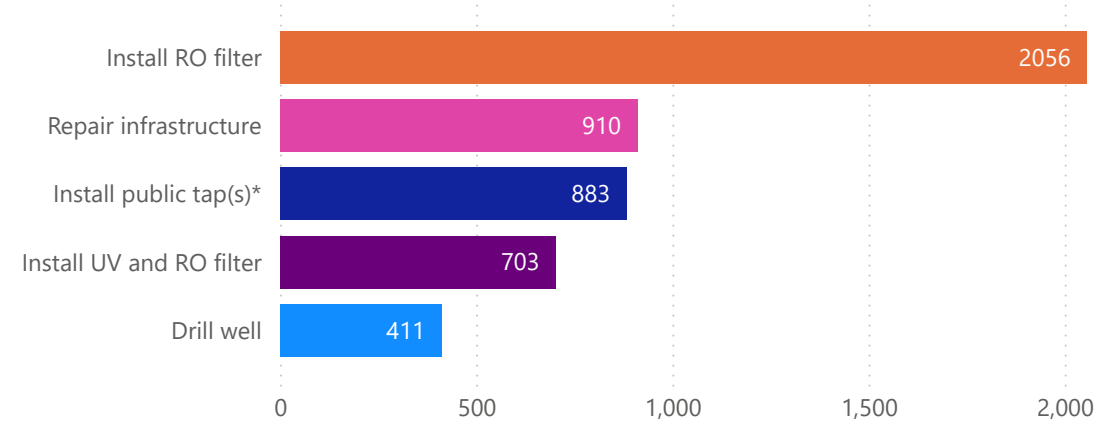


Rural/Urban Spending



town_name	Population	Count of improvement	Budget	cost/citizen
Rural_Akatsi	4602096	3545	\$23,568,825	5.12
Lusaka	568068	575	\$1,428,250	2.51
Harare-A	419920	422	\$1,025,200	2.44
Kintampo	403222	421	\$1,108,800	2.75
Total	5993306	4963	\$27,131,075	4.53

Improvements



Aggregated_improvements	Count of improvement	Sum of Budgeted_improvement_cost
Drill well	411	\$5,070,250
Install public tap(s)*	883	\$6,692,000
Install RO filter	2056	\$12,173,700
Install UV and RO filter	703	\$2,820,800
Repair infrastructure	910	\$374,325
Total	4963	\$27,131,075

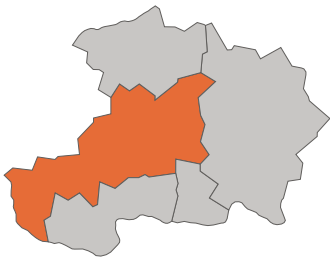
Total Budget

\$27,131,075.00

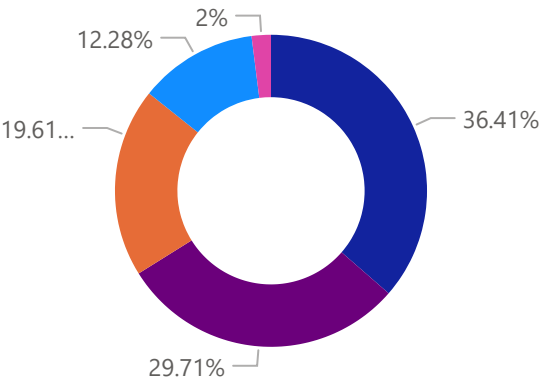


Kilimani Water

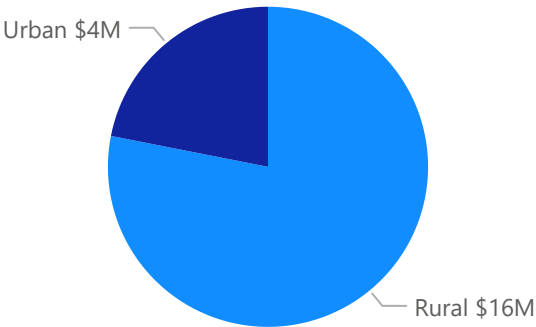
Water Survey Results



Budget Allocation



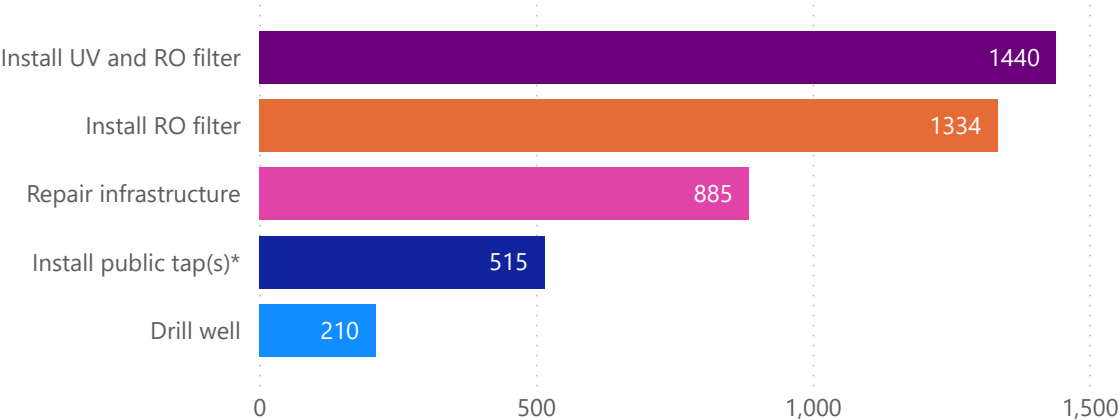
Rural/Urban Spending



town_name	Population	Count of improvement	Budget	cost/citizen
Rural_Hawassa	2859154	2928	\$15,869,325	5.55
Amina-H	179894	342	\$1,052,050	5.85
Djenne	145316	256	\$815,200	5.61
Deka	163128	277	\$811,350	4.97
Zanzibar	137956	235	\$741,700	5.38
Yaounde	123312	217	\$734,350	5.96
Serowe	235050	129	\$297,350	1.27
Total	3843810	4384	\$20,321,325	5.29

Aggregated_improvements	Count of improvement	Sum of Budgeted_improvement_cost
Drill well	210	\$2,494,750
Install public tap(s)*	515	\$3,986,000
Install RO filter	1334	\$7,398,300
Install UV and RO filter	1440	\$6,036,800
Repair infrastructure	885	\$405,475
Total	4384	\$20,321,325

Improvements



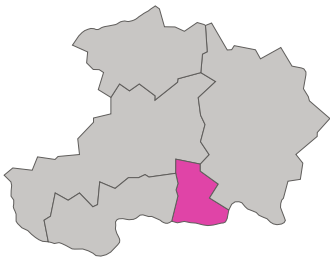
Total Budget

\$20,321,325.00

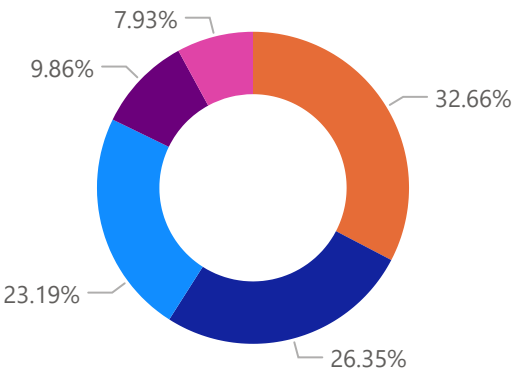


Kilimani Water

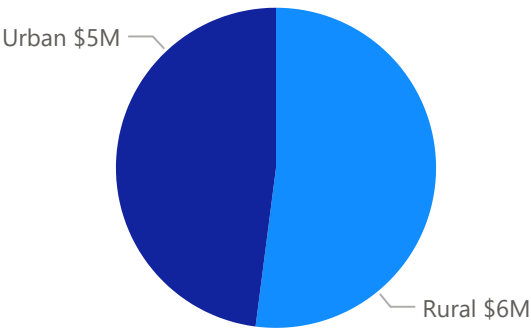
Water Survey Results



Budget Allocation

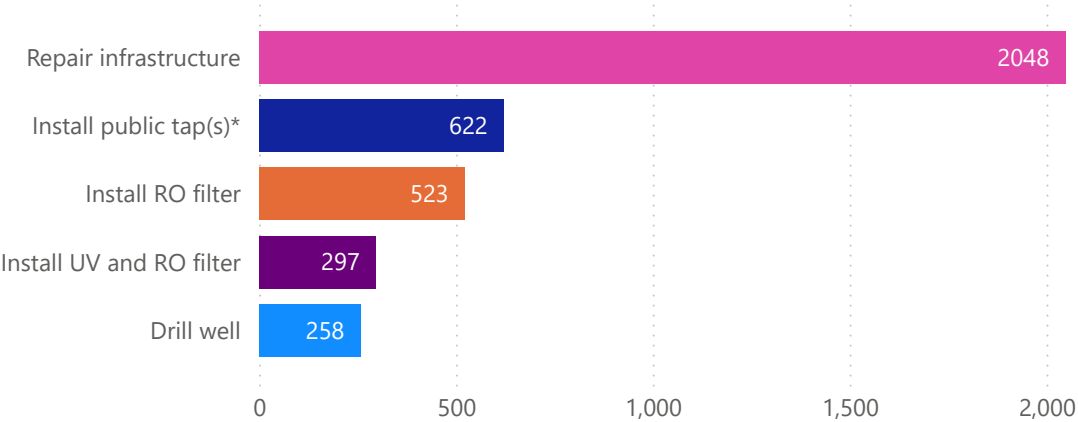


Rural/Urban Spending



town_name	Population	Count of improvement	Budget	cost/citizen
Rural_Amanzi	2135046	1702	\$5,818,425	2.73
Asmara	834026	503	\$1,386,900	1.66
Dahabu	747662	200	\$899,750	1.20
Pwani	497522	296	\$665,500	1.34
Amina-A	458596	589	\$1,142,100	2.49
Bello	385324	246	\$736,300	1.91
Abidjan	373650	212	\$531,300	1.42
Total	5431826	3748	\$11,180,275	2.06

Improvements



Aggregated_improvements	Count of improvement	Sum of Budgeted_improvement_cost
Drill well	258	\$2,592,500
Install public tap(s)*	622	\$3,652,000
Install RO filter	523	\$2,946,300
Install UV and RO filter	297	\$1,102,400
Repair infrastructure	2048	\$887,075
Total	3748	\$11,180,275

Total Budget

\$11,180,275.00