



Customers



Accounts



Transactions



Loans

City

- ☐ Chicago
- ☐ Houston
- ☐ Los Angeles
- ☐ New York
- ☐ Phoenix

Gender

- ☐ Female
- ☐ Male

Overview of Customers

Total Customers

500

This Year Customers

46

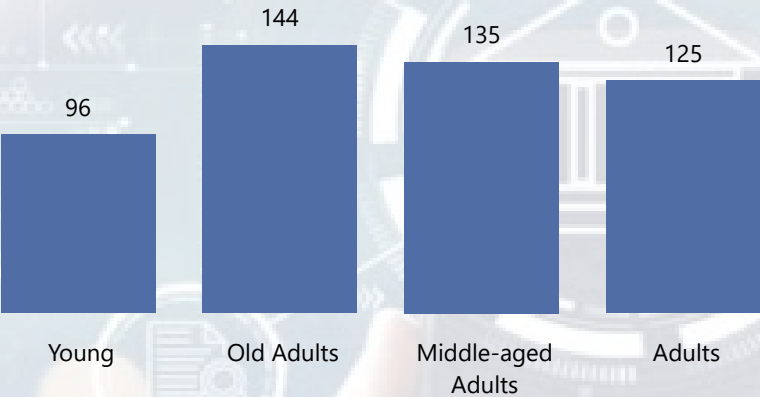
Female

246


Male

254

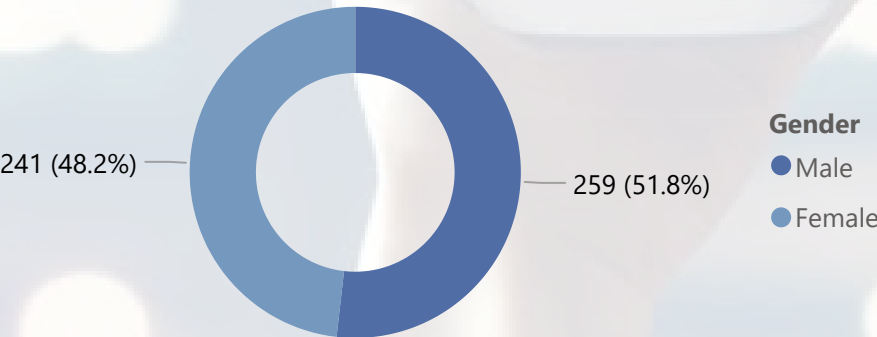
Age Distribution of Customers



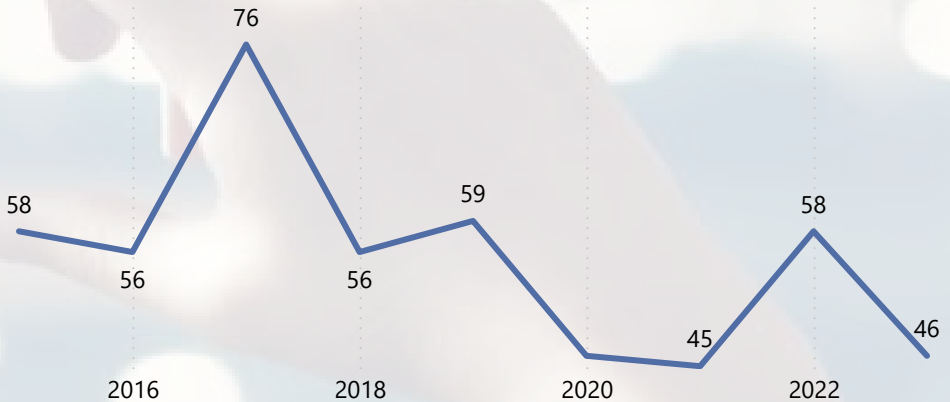
Customer Location Distribution



Gender vs Loan Availment



Customer Acquisition Over Time





Customers



Accounts



Transactions



Loans

Account_Type

- ☐ Checking
- ☐ Credit
- ☐ Savings

Gender

- ☐ Female
- ☐ Male

Overview of Accounts

Number of Accounts

500

Average Account Balance

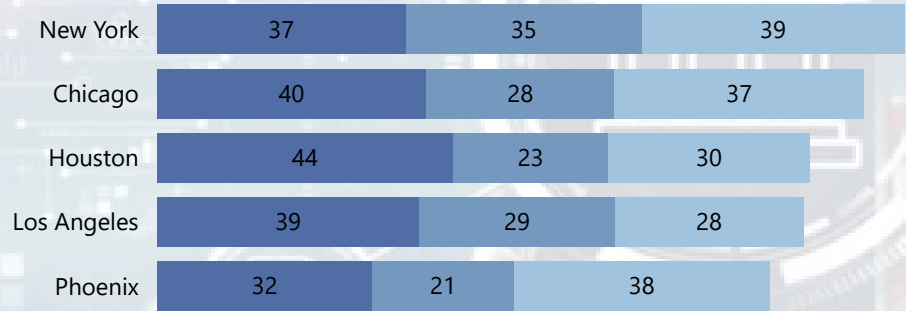
4.97K

Number of Account Types

3

Account Types by City

Account_Type ● Checking ● Credit ● Savings

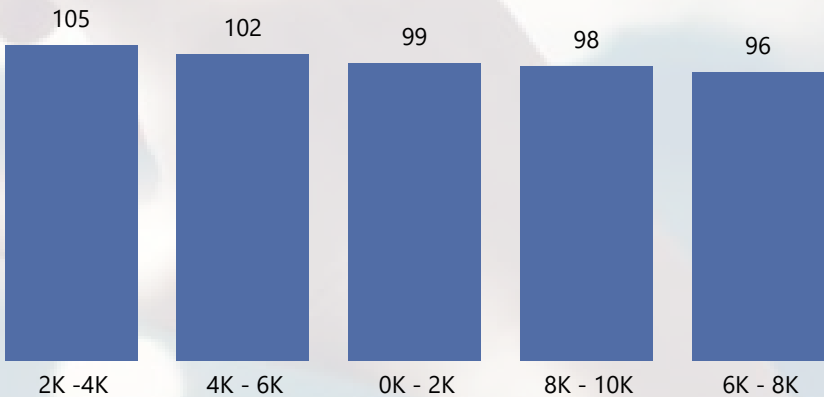


Customer Balance Distribution by City



Account_ID	Count of Transaction_ID	Transaction_Type	Sum of Amount
2466	4	Transfer	6,812.98
2101	3	Payment	6,336.14
2137	3	Withdrawal	11,010.60
2323	3	Payment	7,370.72
2371	3	Deposit	10,338.35
2012	2	Payment	6,011.52
2053	2	Transfer	7,158.65
2100	2	Withdrawal	7,626.15
2106	2	Transfer	6,649.01
Total	500		1,235,794.77

Number of Accounts by Account Balance





Customers



Accounts



Transactions



Loans

Transaction Type

- ☐ Deposit
- ☐ Payment
- ☐ Transfer
- ☐ Withdrawal

City

- ☐ Chicago
- ☐ Houston
- ☐ Los Angeles
- ☐ New York

Overview of Transactions

Transaction Types

4

Avg Transaction Amount

2.47K


Average Transaction Amount by Account Type



Number of Transactions by Transaction Amount



Monthly Transaction Trends





Customers



Accounts



Transactions



Loans

Loan Type

- ☐ Auto
- ☐ Education
- ☐ Home
- ☐ Personal

City

- ☐ Chicago
- ☐ Houston
- ☐ Los Angeles
- ☐ New York

Overview of Loans

Average Interest Rate

6.38

Average Loan Amount

51.12K

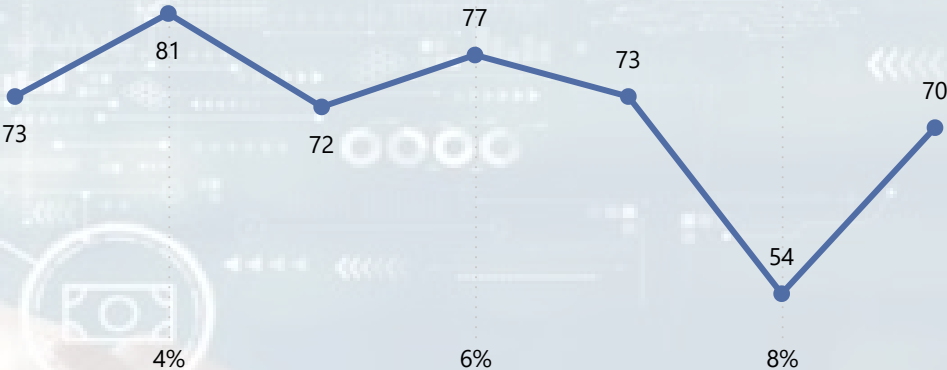
Total Profit from interest

1.63M

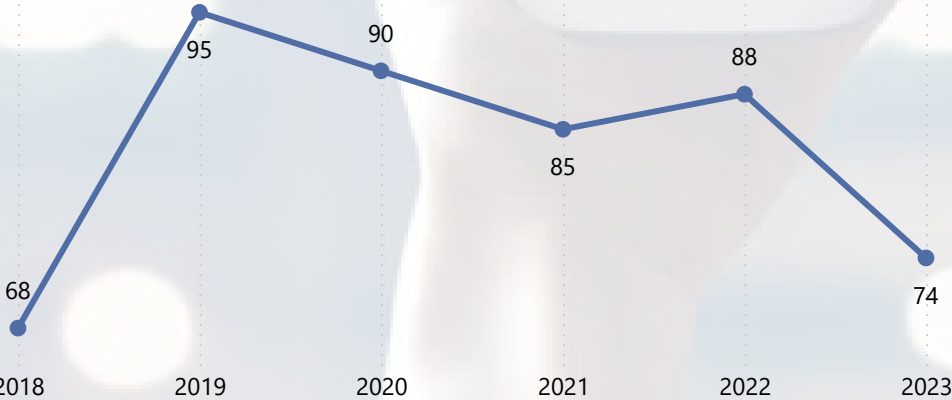
Loan Type Distribution



Loan Performance by Interest Rate



Loan Approval Trend Over Time



Average Loan Amount by Loan Type

