

New Account Form

TC Customer ID 01

Expected : error msg :customer id must not be blank

Actual : no error msg

The screenshot shows the 'Gtpl bank' interface. On the left is a 'Manager' sidebar with links: New Customer, Edit Customer, Delete Customer, New Account, Edit Account, Delete Account, and Mini Statement. The main area is titled 'Add new account form' and contains three input fields: 'Customer id (*)' (empty), 'Account type (*)' (set to 'savings'), and 'Initial deposit (*)' (set to '21'). Below these fields are 'submit' and 'reset' buttons, with a note '* mandatory fields'. A 'home' link is in the bottom right corner.

TC Customer ID 02

Expected : error msg :customer id cannot have special chars

Actual : no error msg

This screenshot is similar to the previous one but shows the 'Customer id (*)' field containing the text '12@@23'. The browser's address bar at the top shows the URL 'demo.guru99.com/V1/html/addAccount.php'. The rest of the form, including the sidebar, other input fields, and buttons, remains the same.

TC Customer ID 03

Expected : error msg :customer id cannot have chars

Actual : no error msg

Gtpl bank add new account x +

demo.guru99.com/V1/html/addAccount.php

testing Selenium Live Project Java

Selenium Insurance Project Agile Project Bank Project Security Project Telecom Project Payment Gateway Project New Tours

SEO

Gtpl bank

Manager

- New Customer
- Edit Customer
- Delete Customer
- New Account
- Edit Account
- Delete Account
- Mini Statement
- Customised Statement
- Log out

Add new account form

Customer id (*) ADCE

Account type (*) savings

Initial deposit (*) 21

* mandatory fields submit reset

home

TC Customer ID 04

Expected : error msg :customer id cannot start with space

Actual : no error msg

Gtpl bank add new account x +

demo.guru99.com/V1/html/addAccount.php

testing Selenium Live Project Java

Selenium Insurance Project Agile Project Bank Project Security Project Telecom Project Payment Gateway Project New Tours

SEO

Gtpl bank

Manager

- New Customer
- Edit Customer
- Delete Customer
- New Account
- Edit Account
- Delete Account
- Mini Statement
- Customised Statement
- Log out

Add new account form

Customer id (*) 1234

Account type (*) savings

Initial deposit (*) 21

* mandatory fields submit reset

home

New Customer Form

ID : TC_cstname_04

Expected Result :
error msg :
"spaces are not
allowed"

Actual Result
error msg:"Numbers
are not allowed"

The screenshot displays a web browser window with the URL <https://demo.guru99.com/V1/html/addcust...>. The browser's top navigation bar lists several projects: Selenium, Insurance Project, Agile Project, Bank Project, Security Project, Telecom Project, Payment Gateway Project, and New Tours. Below this, a sidebar on the left contains a menu for 'Gtpl Bank' with options like New Customer, Edit Customer, Delete Customer, New Account, Edit Account, Delete Account, Mini Statement, Customised Statement, and Log out. The main content area is titled 'Gtpl Bank' and features a section for 'Add New Customer'. The form fields are as follows:

- Customer Name*: Nour Gaad (highlighted with a yellow box and the error message "Numbers are not allowed")
- Gender*: ☒ male ☐ female
- Date of Birth*: yyyy-mm-dd (with a calendar icon)
- Address*: (empty text area)
- City*: (empty text field)
- State*: (empty text field)
- PIN*: (empty text field)
- Telephone Number: (empty text field)
- E-mail*: (empty text field)

At the bottom of the form, there is a note: "* mandatory fields" followed by 'Submit' and 'Reset' buttons. The Windows taskbar at the bottom shows the date and time as 10:53 PM on 2023-08-15, along with system icons for temperature, network, and battery.

ID: TC_address_01

Expected: error msg"address cannot be blank"

Actual : no error message

The screenshot displays a web application interface for 'Gtpl Bank'. The main heading is 'Gtpl Bank' in orange. Below it, there is a 'Manager' section with a list of actions: New Customer, Edit Customer, Delete Customer, New Account, Edit Account, Delete Account, Mini Statement, Customised Statement, and Log out. The 'Add New Customer' form is visible, with the following fields and values:

- Customer Name*: Nour Gaad (Numbers are not allowed)
- Gender*: ☒ male ☐ female
- Date of Birth *: yyyy-mm-dd
- Address*: (Empty field, highlighted with a black circle)
- City*: (Empty field)
- State*: (Empty field)
- PIN*: (Empty field)
- Telephone Number: (Empty field)
- E-mail*: (Empty field)

At the bottom of the form, there is a note: '* mandatory fields' followed by 'Submit' and 'Reset' buttons. The browser's address bar shows the URL 'https://demo.guru99.com/V1/html/addcust...' and the page title is 'Gtpl Bank'. The Windows taskbar at the bottom shows the date and time as '10:55 PM 2023-08-15'.

ID: TC_address_02

Expected Result: error message “address cannot start with space”

Actual Result: no error message

The screenshot displays a web browser window with the URL <https://demo.guru99.com/v1/html/addcust...>. The browser's top navigation bar includes links for Selenium, Insurance Project, Agile Project, Bank Project, Security Project, Telecom Project, Payment Gateway Project, and New Tours. The main content area is titled 'Gtpl Bank' and features a sidebar menu with options like Manager, New Customer, Edit Customer, Delete Customer, New Account, Edit Account, Delete Account, Mini Statement, Customised Statement, and Log out. The 'Add New Customer' form is active, showing the following fields and values:

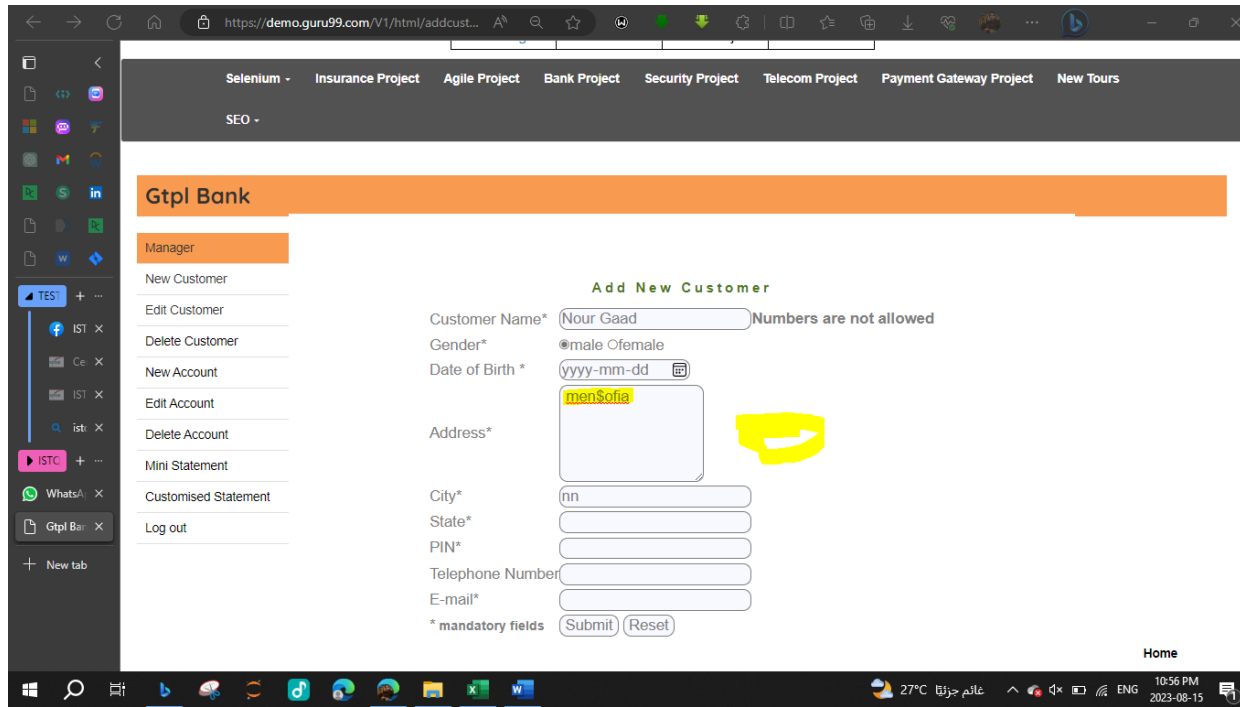
- Customer Name*: Nour Gaad (Validation message: Numbers are not allowed)
- Gender*: ☒ male ☐ female
- Date of Birth*: yyyy-mm-dd
- Address*: menofia
- City*: nn
- State*:
- PIN*:
- Telephone Number:
- E-mail*:

At the bottom of the form, there is a note: * mandatory fields, followed by 'Submit' and 'Reset' buttons. The Windows taskbar at the bottom shows the time as 10:56 PM on 2023-08-15.

ID: TC_address_03

Expected: error msg “address cannot have special chars ”

Actual : no error message



ID : TC_city_04

Expected: error msg "city cannot start with space "

Actual : error message"numbers not allowed"

https://demo.guru99.com/V1/html/addcust...

Selenium - Insurance Project Agile Project Bank Project Security Project Telecom Project Payment Gateway Project New Tours

SEO -

Gtpl Bank

Manager

- New Customer
- Edit Customer
- Delete Customer
- New Account
- Edit Account
- Delete Account
- Mini Statement
- Customised Statement
- Log out

Add New Customer

Customer Name* Nour Gaad Numbers are not allowed

Gender* ☒ male ☐ female

Date of Birth * yyyy-mm-dd

Address*

City* shibin Numbers are not allowed.

State*

PIN*

Telephone Number

E-mail*

* mandatory fields

Home

27°C غائم جزئيًا 10:57 PM 2023-08-15

ID: TC_State_04

Expected: error msg "State cannot start with space "

Actual : error message"numbers not allowed"

https://demo.guru99.com/V1/html/addcust...

Selenium - Insurance Project Agile Project Bank Project Security Project Telecom Project Payment Gateway Project New Tours

SEO -

Gtpl Bank

Manager

- New Customer
- Edit Customer
- Delete Customer
- New Account
- Edit Account
- Delete Account
- Mini Statement
- Customised Statement
- Log out

Add New Customer

Customer Name* Nour Gaad Numbers are not allowed

Gender* ☒ male ☐ female

Date of Birth * yyyy-mm-dd

Address*

City* shibin

State* mosattihali Numbers are not allowed

PIN*

Telephone Number

E-mail*

* mandatory fields

Home

27°C غائم جزئيًا 10:58 PM 2023-08-15

TC_PIN_05

Expected: error msg "PIN cannot start with space"

Actual : no error message

https://demo.guru99.com/V1/html/addcust...

Selenium - Insurance Project Agile Project Bank Project Security Project Telecom Project Payment Gateway Project New Tours

SEO -

Gtpl Bank

Manager

- New Customer
- Edit Customer
- Delete Customer
- New Account
- Edit Account
- Delete Account
- Mini Statement
- Customised Statement
- Log out

Add New Customer

Customer Name* Nour Gaad Numbers are not allowed

Gender* ☒ male ☐ female

Date of Birth * yyyy-mm-dd

Address*

City* shibin

State* mosailihah

PIN* 12345

Telephone Number

E-mail*

* mandatory fields

Home 27°C غائم جزئيًا 11:00 PM 2023-08-15

ID : TC_Mobile Number_04

Expected: error msg "Phone cannot start with space "

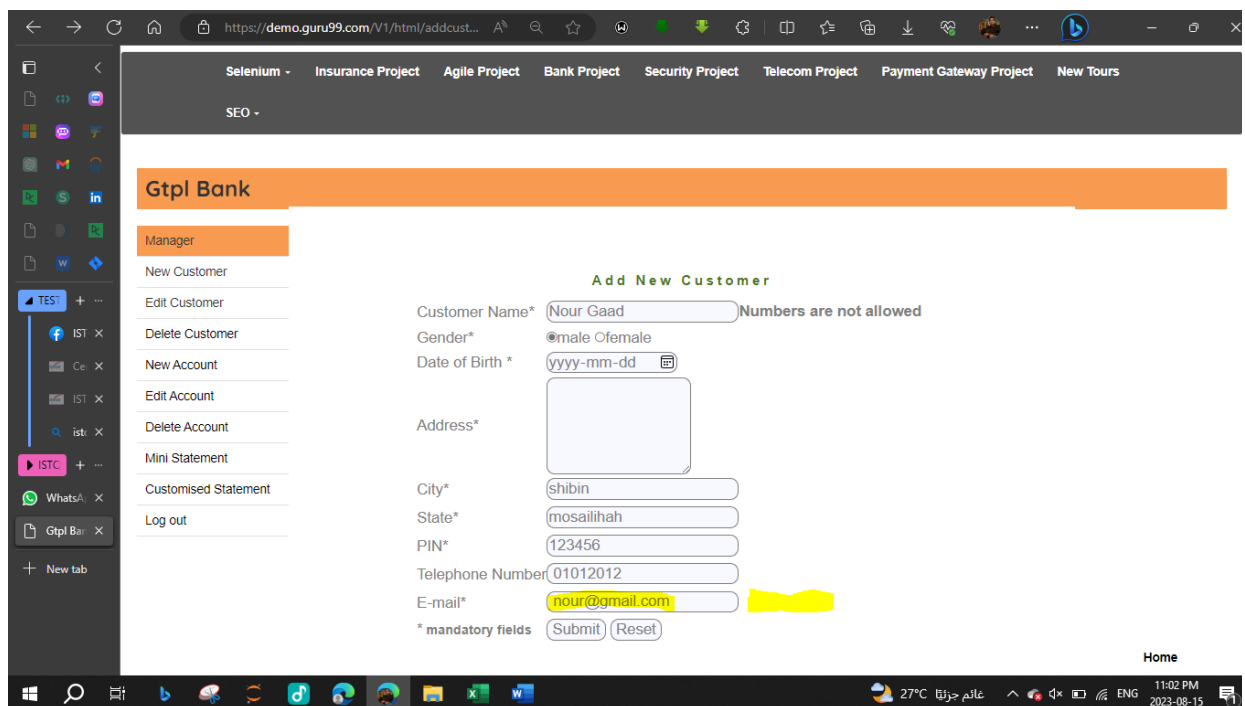
Actual : no error message

The screenshot shows a web browser window displaying the Gtpl Bank website. The browser's address bar shows the URL <https://demo.guru99.com/V1/html/addcust...>. The website has a dark navigation bar with links to various projects: Selenium, Insurance Project, Agile Project, Bank Project, Security Project, Telecom Project, Payment Gateway Project, and New Tours. Below this is a sub-navigation bar with 'SEO'. The main content area is titled 'Gtpl Bank' and features a 'Manager' sidebar with options like New Customer, Edit Customer, Delete Customer, New Account, Edit Account, Delete Account, Mini Statement, Customised Statement, and Log out. The 'Add New Customer' form is displayed, with fields for Customer Name (Nour Gaad), Gender (male), Date of Birth (yyyy-mm-dd), Address, City (shibin), State (mosailihah), PIN (123456), Telephone Number (01012012), and E-mail. A yellow highlight is placed over the Telephone Number field. A message 'Numbers are not allowed' is visible next to the Customer Name field. The form includes 'Submit' and 'Reset' buttons. The bottom of the browser window shows the Windows taskbar with the date and time as 11:01 PM on 2023-08-15.

ID: TC_Email_03

Expected: error msg "Email cannot start with space "

Actual : no error message



Customized Statement Form

TC Minimum Trans Value 04

Expected: error msg : Special characters are not allowed

Actual : no error msg

The screenshot shows a web browser window with the URL `demo.guru99.com/V1/html/CustomisedStatementInput.php`. The page has a navigation bar with links: Selenium, Insurance Project, Agile Project, Bank Project, Security Project, Telecom Project, Payment Gateway Project, and New Tours. Below the navigation bar is a sidebar with links: Manager, New Customer, Edit Customer, Delete Customer, New Account, Edit Account, Delete Account, Mini Statement, Customised Statement, and Log out. The main content area is titled "Gtpl Bank" and contains a form titled "Customized Statement Form". The form fields are: Account No* (1234), From Date (yyyy-mm-dd), To Date (yyyy-mm-dd), Amount Lower Limit (12@#23), and Number of Transaction (12). The Amount Lower Limit field is highlighted in yellow. Below the form are "Submit" and "Reset" buttons. A "Home" link is also present. The browser's taskbar at the bottom shows the date and time as 12:59 PM on 2023-08-16.

TC Minimum Trans Value 05

Expected: error msg : error msg : Minimum trans value must not be blank

Actual : no error msg

The screenshot shows the same web browser window as the previous one, but with the Amount Lower Limit field in the "Customized Statement Form" highlighted in yellow and containing a blank space. The other fields remain the same: Account No* (1234), From Date (yyyy-mm-dd), To Date (yyyy-mm-dd), and Number of Transaction (12). The "Submit" and "Reset" buttons are still visible. The browser's taskbar at the bottom shows the date and time as 1:00 PM on 2023-08-16.

TC Minimum Trans Value 06

Expected: error msg : characters are not allowed

Actual : no error msg

The screenshot shows a web browser window with the URL demo.guru99.com/V1/html/CustomisedStatementInput.php. The page has a navigation bar with links: Selenium, Insurance Project, Agile Project, Bank Project, Security Project, Telecom Project, Payment Gateway Project, and New Tours. Below the navigation bar is a sidebar with links: Manager, New Customer, Edit Customer, Delete Customer, New Account, Edit Account, Delete Account, Mini Statement, Customised Statement, and Log out. The main content area is titled "Gtpl Bank" and contains a "Customized Statement Form". The form fields are: Account No* (1234), From Date (yyyy-mm-dd), To Date (yyyy-mm-dd), Amount Lower Limit (12WWEW11), and Number of Transaction (12). The Amount Lower Limit field is highlighted with a yellow box. Below the form fields are buttons for Submit and Reset. The page also has a "Home" link.

TC NumOf Trans 07

Expected: error msg : Special chars are not allowed

Actual : no error msg

The screenshot shows the same web browser window as the previous one, but with the Number of Transaction field containing the value "12@31". This field is also highlighted with a yellow box. The other fields and the overall layout of the page remain the same.

TC NumOf Trans 08

Expected: error msg : NumOf Trans must not be blank

Actual : no error msg

GTPL Bank Statement Page

demo.guru99.com/V1/html/CustomisedStatementInput.php

testing Selenium Live Project Java

Selenium Insurance Project Agile Project Bank Project Security Project Telecom Project Payment Gateway Project New Tours

SEO

Gtpl Bank

Manager

- New Customer
- Edit Customer
- Delete Customer
- New Account
- Edit Account
- Delete Account
- Mini Statement
- Customised Statement
- Log out

Customized Statement Form

Account No* 1234

From Date yyyy-mm-dd

To Date yyyy-mm-dd

Amount Lower Limit 1212

Number of Transaction

*mandatory field Submit Reset

Home

TC NumOf Trans 09

Expected: error msg :chars are not allowed

Actual : no error msg

GTPL Bank Statement Page

demo.guru99.com/V1/html/CustomisedStatementInput.php

testing Selenium Live Project Java

Selenium Insurance Project Agile Project Bank Project Security Project Telecom Project Payment Gateway Project New Tours

SEO

Gtpl Bank

Manager

- New Customer
- Edit Customer
- Delete Customer
- New Account
- Edit Account
- Delete Account
- Mini Statement
- Customised Statement
- Log out

Customized Statement Form

Account No* 1234

From Date yyyy-mm-dd

To Date yyyy-mm-dd

Amount Lower Limit 1212

Number of Transaction 10dfa21

*mandatory field Submit Reset

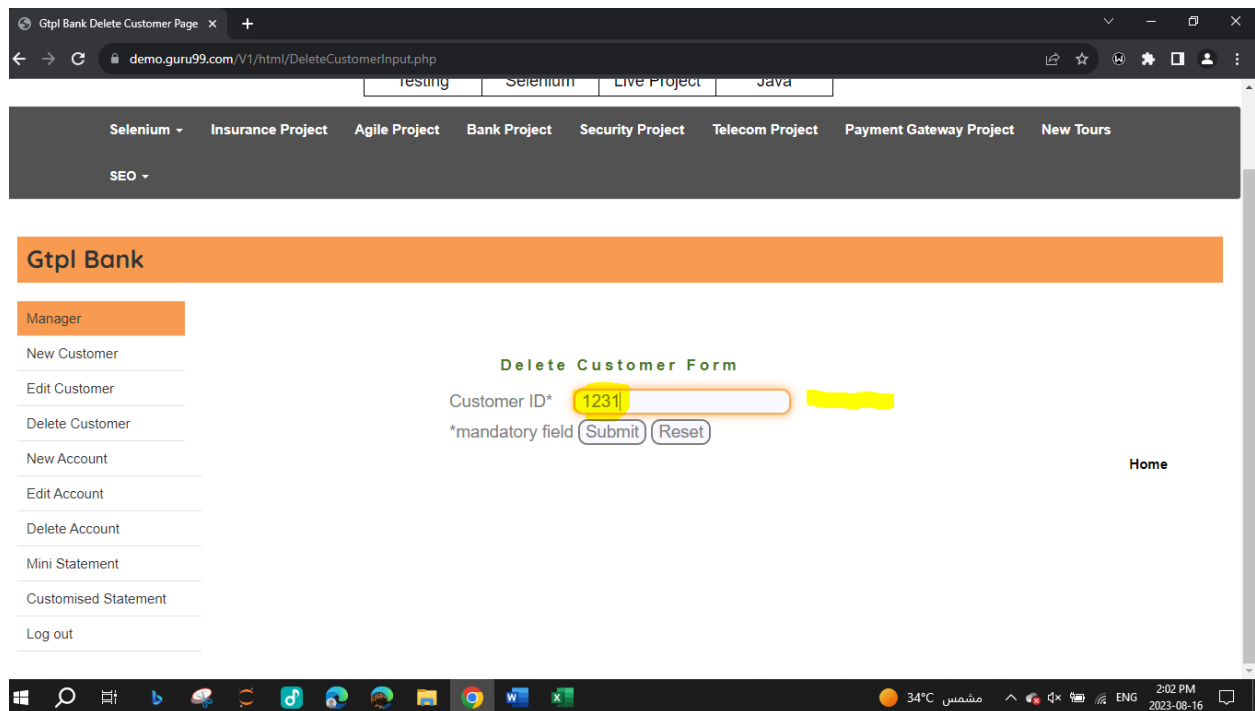
Home

Delete Customer Form

TC Customer ID 04

Expected: error msg : first char cannot be space

Actual : no error msg



The screenshot shows a web browser window with the URL `demo.guru99.com/V1/html/DeleteCustomerInput.php`. The browser's address bar and tabs are visible. The page has a dark navigation bar with links: Selenium, Insurance Project, Agile Project, Bank Project, Security Project, Telecom Project, Payment Gateway Project, and New Tours. Below this is a light orange header with the text "Gtpl Bank". On the left, there is a sidebar menu with the following items: Manager (highlighted), New Customer, Edit Customer, Delete Customer, New Account, Edit Account, Delete Account, Mini Statement, Customised Statement, and Log out. The main content area is titled "Delete Customer Form" and contains a form with a label "Customer ID*" and a text input field containing the value "1231". Below the input field, there is a label "*mandatory field" and two buttons: "Submit" and "Reset". A "Home" link is located on the right side of the form. The Windows taskbar is visible at the bottom of the screen, showing the date and time as 2:02 PM on 2023-08-16.

TC Customer ID 04

Expected: error msg : first char cannot be space

Actual : no error msg

The screenshot displays a web application titled "Gtupi Bank Edit Customer Form". The page layout includes a sidebar on the left with a "Manager" section containing links: "New Customer", "Edit Customer", "Delete Customer", "New Account", "Edit Account", "Delete Account", and "Mini Statement". The main content area features a form titled "Edit Customer Form" with a "Customer ID*" field containing the value "1231". Below the field is a note "*mandatory field" and two buttons: "Submit" and "Reset". A "Home" link is located to the right of the form. The page header includes the "GURU99 Demo Site" logo and navigation links: "Selenium", "Insurance Project", "Agile Project", "Bank Project", "Security Project", "Telecom Project", "Payment Gateway Project", and "New Tours". The footer shows system information: "34°C مشمس", "2:05 PM", and "2023-08-16".