

BANK LOAN REPORT | SUMMARY



Total Loan Applications

38.6K

MTD 4.3K MoM 6.9%

Total Funded Amount

\$435.8M

MTD \$54.0M MoM 13.0%

Total Amount Received

\$473.1M

MTD \$58.1M MoM 15.8%

Average Interest Rate

12.0%

MTD 12.4% MoM 3.5%

Average DTI

13.3%

MTD 13.7% MoM 2.7%

Summary

Overview

Details

State

All

Grade

All

Purpose

All

GOOD LOAN ISSUED

86.2%

Good Loan Applications

33.2K

Good Loan Funded Amount

\$370.2M

Good Loan Recieved Amount

\$435.8M

BAD LOAN ISSUED

13.8%

Bad Loan Applications

5.3K

Bad Loan Funded Amount

\$65.5M

Bad Loan Recieved Amount

\$37.3M

LOAN STATUS							
Loan Status	Total Loan Applications	Total Funded Amount	Total Amount Received	MTD Funded Amount	MTD Total Amount Received	Avg Interest Rate	Avg DTI
Fully Paid	32145	\$351,358,350	\$411,586,256	\$41,302,025	\$47,815,851	11.64%	13.17%
Charged Off	5333	\$65,532,225	\$37,284,763	\$8,732,775	\$5,324,211	13.88%	14.00%
Current	1098	\$18,866,500	\$24,199,914	\$3,946,625	\$4,934,318	15.10%	14.72%
Grand Total	38576	\$435,757,075	\$473,070,933	\$53,981,425	\$58,074,380	12.05%	13.33%

BANK LOAN REPORT | Overview



Summary

Overview

Details

Select Measure

Total Loan Applications

State

All

Grade

All

Good Vs Bad Loan

All

Total Loan Applications

38.6K

MTD

4.3K

MoM

6.9%

Total Funded Amount

\$435.8M

MTD

\$54.0M

MoM

13.0%

Total Amount Received

\$473.1M

MTD

\$58.1M

MoM

15.8%

Average Interest Rate

12.0%

MTD

12.4%

MoM

3.5%

Average DTI

13.3%

MTD

13.7%

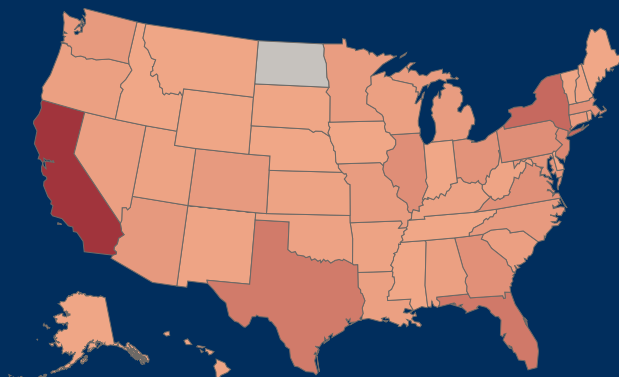
MoM

2.7%

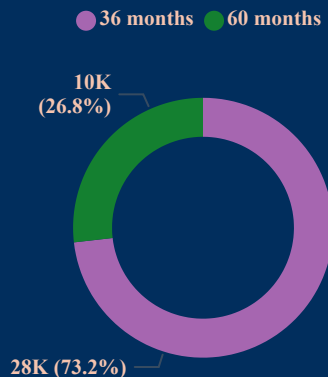
Total Loan Applications by Month



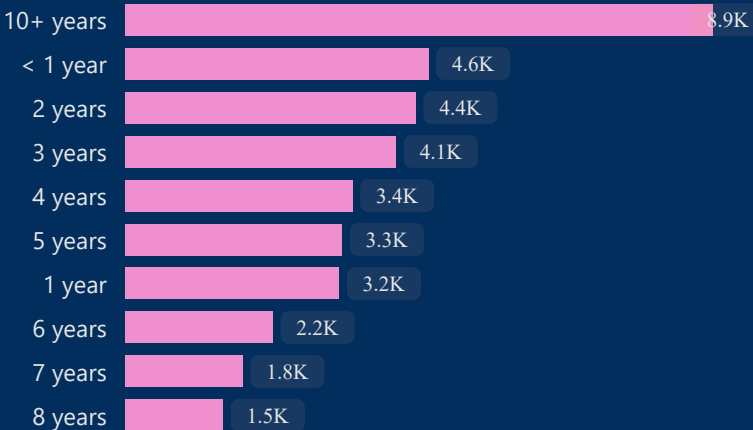
Total Loan Applications by state



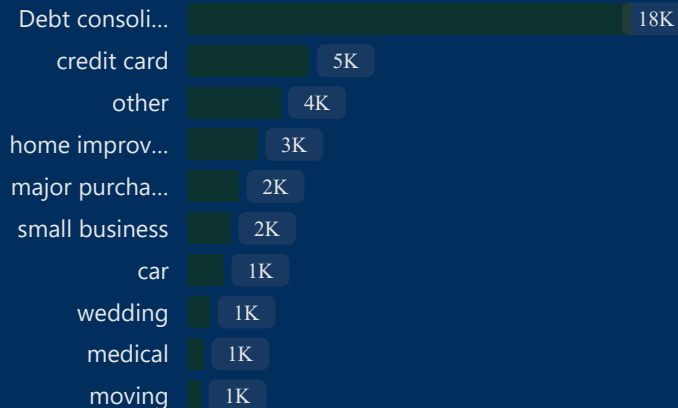
Total Loan Applications by Term



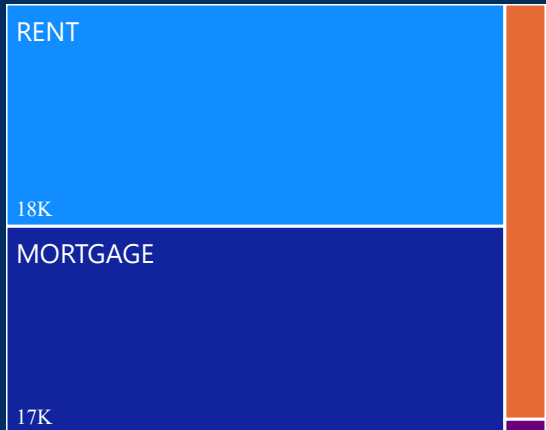
Total Loan Applications by employee Length




Total Loan Applications by purpose



Total Loan Applications by Home Ownership



	BANK LOAN REPORT Details									
	Total Loan Applications		Total Funded Amount		Total Amount Received		Average Interest Rate		Average DTI	
	38.6K		\$435.8M		\$473.1M		12.0%		13.3%	
Summary	MTD	MoM	MTD	MoM	MTD	MoM	MTD	MoM	MTD	MoM
	4.3K	6.9%	\$54.0M	13.0%	\$58.1M	15.8%	12.4%	3.5%	13.7%	2.7%
Overview	Id	purpose	Home Ownership	Grade	Sub Grade	Issue Date	Funded Amount	Interest Rate	Installment	Amount Received
	989285	Debt consolidation	RENT	G	G1	11 October 2021	\$35,000	0.23	981.45	\$58
	812976	Debt consolidation	MORTGAGE	G	G2	11 August 2021	\$35,000	0.22	976.24	\$58
	972576	credit card	MORTGAGE	F	F5	11 October 2021	\$35,000	0.22	973.64	\$57
Details	874599	Debt consolidation	MORTGAGE	G	G3	11 September 2021	\$35,000	0.23	983.66	\$56
	768930	small business	MORTGAGE	F	F3	11 June 2021	\$35,000	0.21	946.68	\$56
	674448	Debt consolidation	MORTGAGE	G	G2	11 February 2021	\$35,000	0.20	936.66	\$56
State	914211	Debt consolidation	MORTGAGE	F	F1	11 October 2021	\$35,000	0.21	944.71	\$55
	772157	small business	RENT	G	G1	11 June 2021	\$35,000	0.22	968.86	\$55
	1057770	Debt consolidation	MORTGAGE	E	E5	11 December 2021	\$35,000	0.20	933.14	\$55
	833224	Debt consolidation	MORTGAGE	F	F2	11 August 2021	\$35,000	0.21	939.41	\$55
Grade	698163	home improvement	MORTGAGE	G	G2	11 March 2021	\$35,000	0.20	936.66	\$54
	762870	Debt consolidation	OWN	E	E4	11 May 2021	\$35,000	0.19	913.52	\$54
	768153	home improvement	MORTGAGE	F	F2	11 June 2021	\$35,000	0.21	939.41	\$54
	1057239	Debt consolidation	RENT	E	E3	11 December 2021	\$35,000	0.19	916.03	\$54
Good Vs Bad Loan	1034299	credit card	MORTGAGE	E	E3	11 December 2021	\$35,000	0.19	916.03	\$54
	1008529	Debt consolidation	MORTGAGE	E	E5	11 November 2021	\$35,000	0.20	933.14	\$54
	733401	credit card	RENT	G	G4	11 April 2021	\$35,000	0.21	951.21	\$54
	821705	Debt consolidation	MORTGAGE	E	E4	11 July 2021	\$35,000	0.19	913.52	\$54
	970684	Debt consolidation	RENT	E	E4	11 October 2021	\$35,000	0.20	925.54	\$54
	1011985	Debt consolidation	MORTGAGE	E	E3	11 November 2021	\$35,000	0.19	916.03	\$53
	674426	Debt consolidation	MORTGAGE	F	F1	11 March 2021	\$35,000	0.18	893.54	\$53