

# E-commerce

InvoiceDate

12/1/2010



12/9/2011



11.56M

Sum of Total Sales

2.53M

Sum of UnitPrice

6M

Sum of Quantity

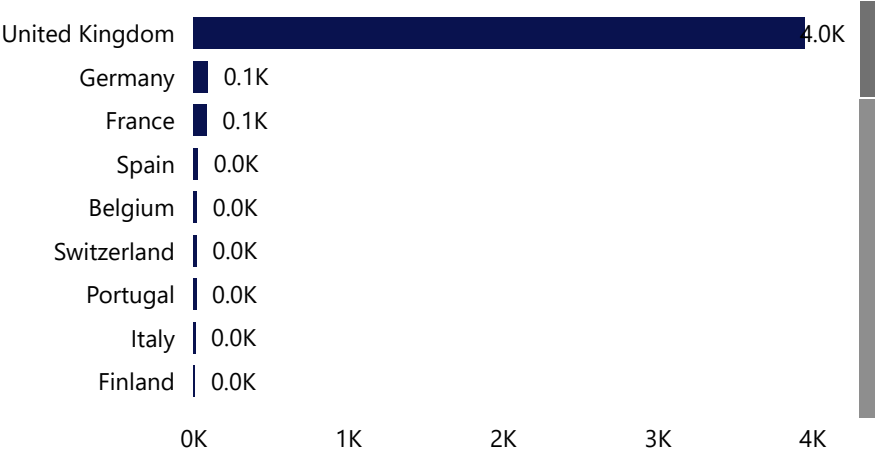
4373

Total customers

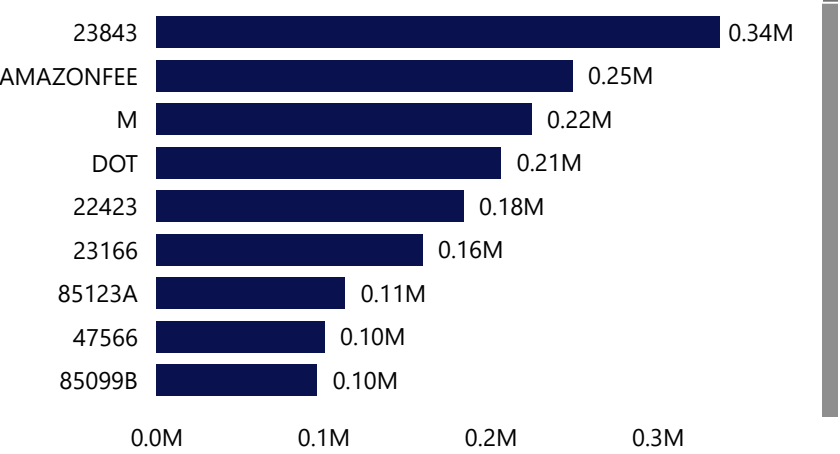
Sales Trend Over Time



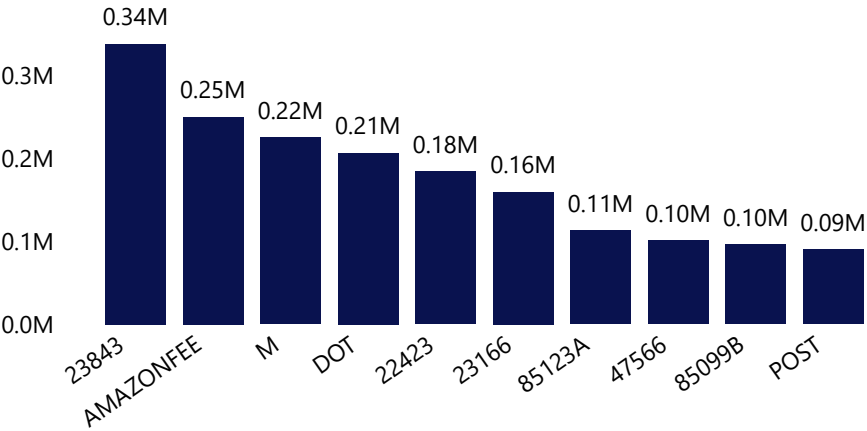
Customer by Country



Sales by product (StockCode)



Top 10 Product



Country	Sales
United Kingdom	9,836,360.00
Ireland	303,287.66
Netherlands	286,231.14
Germany	235,847.33
France	221,933.63
Australia	139,897.85
Spain	68,361.09
Switzerland	57,772.15
Belgium	41,481.72
Sweden	40,150.25
Japan	39,492.12
Portugal	38,063.13
Norway	37,167.42
Singapore	33,438.19
Finland	22,765.42
Hong Kong	21,057.76
Channel Islands	20,804.69
Denmark	19,142.54
Italy	18,075.97
Cyprus	14,146.94
Austria	10,243.04
Israel	8,356.85
Switzerland	7,456.16
Total	11,558,214.65

## Build visuals with your data

Select or drag fields from the **Data** pane onto the report canvas.

