



# Global Superstore Report

## Category

- ☐ Accessories
- ☐ Appliances
- ☐ Art
- ☐ Binders
- ☐ Bookcases
- ☐ Chairs
- ☐ Copiers

## State-Wise

- ☐ Abia
- ☐ Abruzzi
- ☐ Abuja Capital Territ...
- ☐ Aceh
- ☐ Acre
- ☐ Ad Dawhah
- ☐ Adamaoua
- ☐ Adamawa
- ☐ Adana
- ☐ Adiyaman
- ☐ Afyonkarahisar

Sum of sales

**\$12.6M**

Sum of Quantity

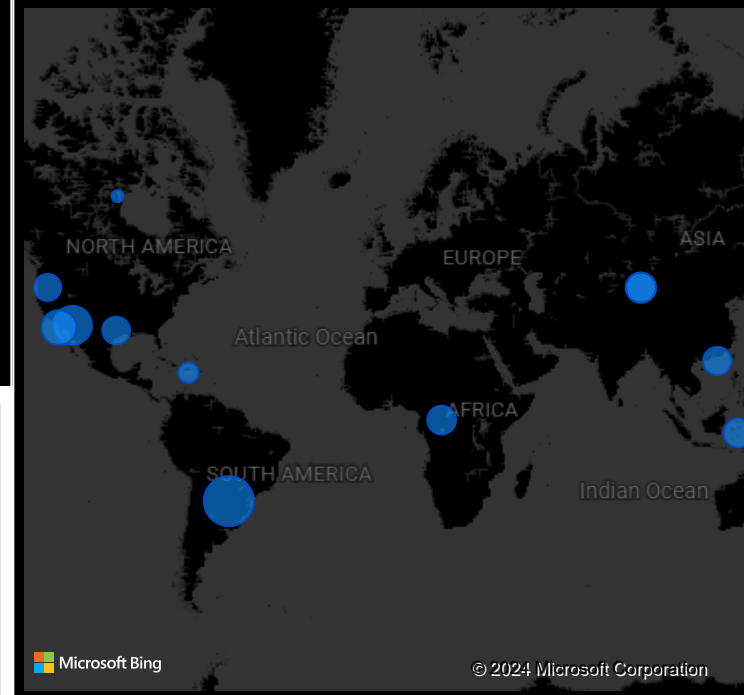
178.3K

## Profit

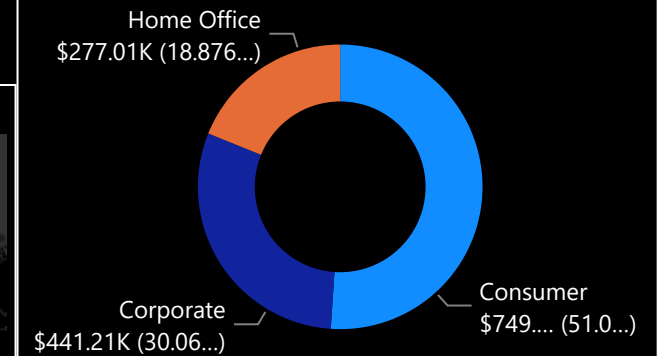
**\$1.5M**

Sub-Category	Africa	Canada	Caribbean	Central	Central Asia	East
Accessories	\$42,172.1	\$4,473.2	\$20,291.5	\$174,093.4	\$43,614.8	\$45,033.4
Appliances	\$62,186.4	\$7,940.4	\$30,064.6	\$214,858.1	\$55,619.3	\$34,188.5
Art	\$38,435.8	\$4,119.5	\$6,083.8	\$112,192.1	\$10,825.9	\$7,485.8
Binders	\$22,312.9	\$3,089.3	\$8,463.6	\$130,254.4	\$12,291.3	\$53,498.0
Bookcases	\$83,457.4	\$5,734.0	\$39,358.4	\$315,419.4	\$120,160.7	\$43,819.3
Chairs	\$56,038.4	\$3,203.4	\$45,187.1	\$328,571.4	\$90,672.1	\$96,260.7
Copiers	\$96,257.7	\$7,465.5	\$50,000.3	\$322,961.9	\$91,405.2	\$53,219.5
Envelopes	\$9,688.0	\$567.2	\$6,341.3	\$37,333.1	\$10,910.6	\$4,375.9
Fasteners	\$5,815.2	\$479.5	\$3,344.1	\$18,320.2	\$5,701.7	\$819.7
Furnishings	\$20,622.3	\$808.5	\$10,165.6	\$83,296.7	\$22,018.2	\$29,071.4
Total	\$783,773.2	\$66,928.2	\$324,280.9	\$2,822,302.5	\$752,826.6	\$678,781.2

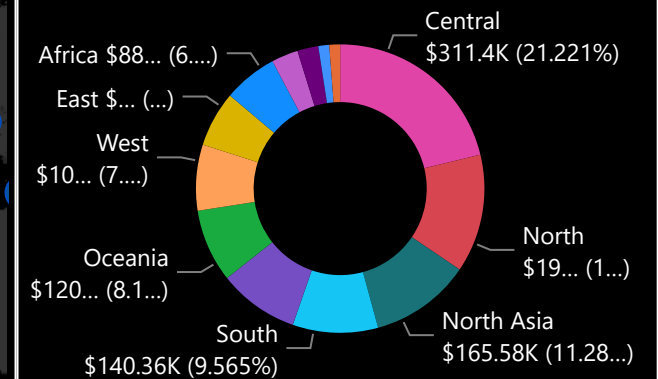
### Sum of Sales and Sum of Profit by Region



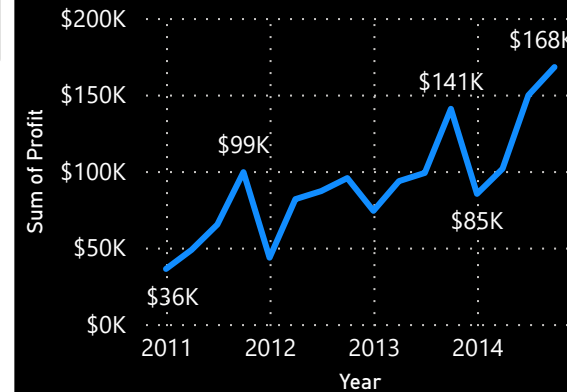
### Sum of Profit by Segment



### Sum of Profit by Region



### Sum of Profit by Year and Quarter



### Sum of Profit by Region

