

MOBILE SALES
DATA ANALYSIS

Total Sales Price

769M



total sales qty

19K



avg sales

201K



total transactions

4K



January

February

March

April

May

June

July

August

September

October

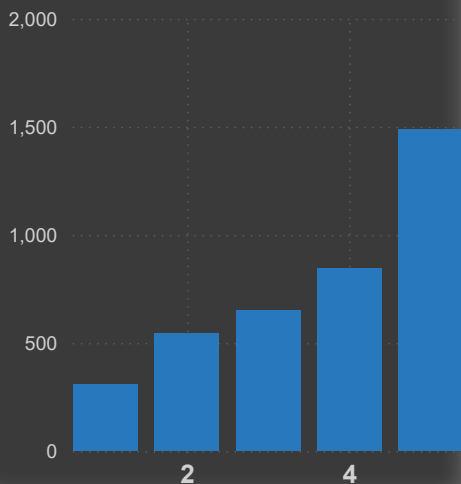
November

December

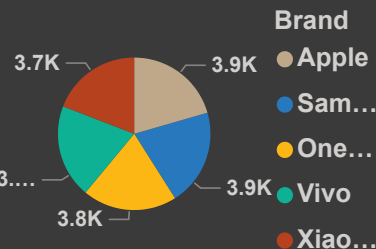
Quantity sold in each City



Customer Ratings



Quantity sold for each Brand



Brand	Sum of Price F
Xiaomi	29,510
Vivo	30,207
Samsung	31,266
OnePlus	30,752
Apple	32,100
Total	153,837

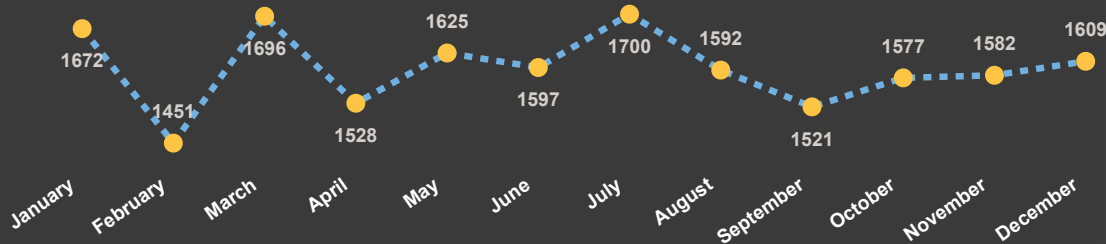
Mobile Model

All

Day Name

All

Total sales qty by Month/Day



Count of each Payment Method

