

## TRANSACTIONAL

### SUMMARY OF ANALYSIS:

CONNECTION: SQLServer\_

RUN TIME: 2022-06-14 18:16:39 ICT

CATALOG:

AN. AUTHOR: fentri@ntt.com

SCHEMA: dbo

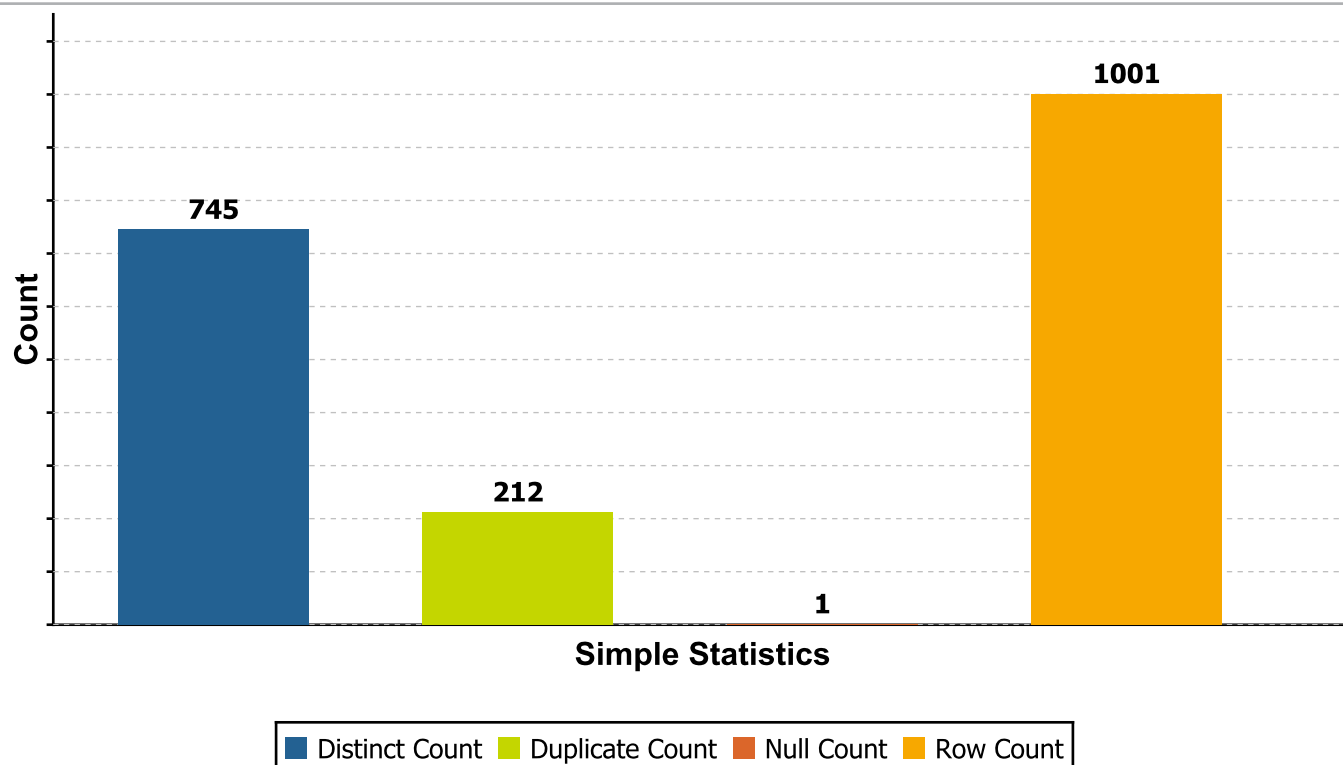
PROJECT NAME: POC\_PTBC\_NEW

ANALYSIS: TRANSACTIONAL [Simple Statistics]

DURATION: 0

TABLE.COLUMN: DTL\_TRANSACTION.BUSS\_DT

INDICATOR	COUNT	PERCENTAGE(%)	INDICATOR OK	INDICATOR PERC OK
Distinct Count	745	74.43	N/A	N/A
Duplicate Count	212	21.18	N/A	N/A
Null Count	1	0.10	N/A	N/A
Row Count	1001	100.00	N/A	N/A



# TRANSACTIONAL

## SUMMARY OF ANALYSIS:

CONNECTION: SQLServer\_

RUN TIME: 2022-06-14 18:16:39 ICT

CATALOG:

AN. AUTHOR: fentri@ntt.com

SCHEMA: dbo

PROJECT NAME: POC\_PTBC\_NEW

ANALYSIS: TRANSACTIONAL [Pattern Frequency Statistics]

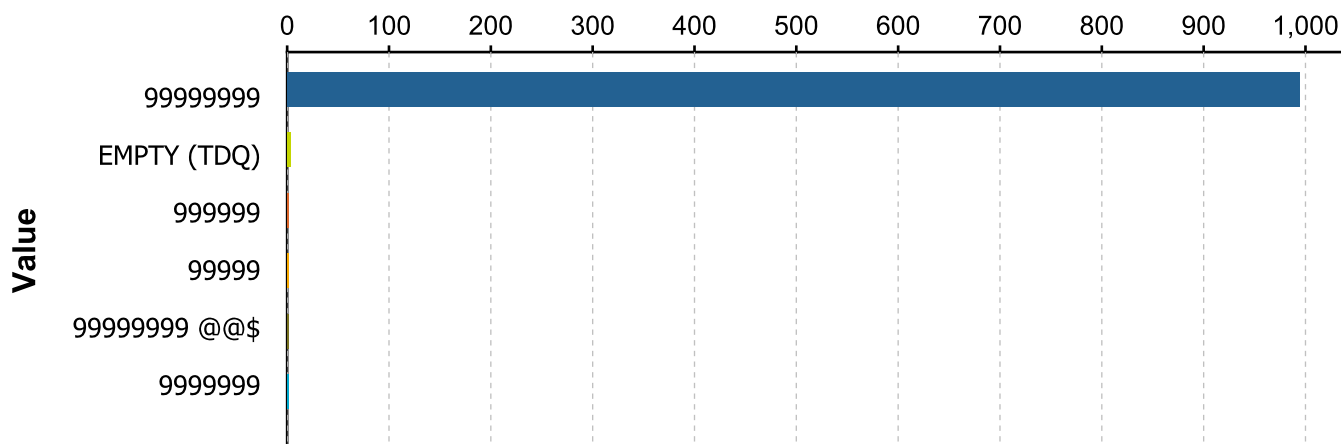
DURATION: 0

TABLE.COLUMN: DTL\_TRANSACTION.ACCT\_NUM

VALUE	COUNT	FREQUENCY(%)	INDICATOR OK	INDICATOR PERC OK
99999999	994	99.30		
EMPTY (TDQ)	3	0.30		
999999	1	0.10		
99999	1	0.10		
99999999 @@ \$	1	0.10		
9999999	1	0.10		

## Pattern Frequency

Count



# TRANSACTIONAL

## SUMMARY OF ANALYSIS:

CONNECTION: SQLServer\_

RUN TIME: 2022-06-14 18:16:39 ICT

CATALOG:

AN. AUTHOR: fentri@ntt.com

SCHEMA: dbo

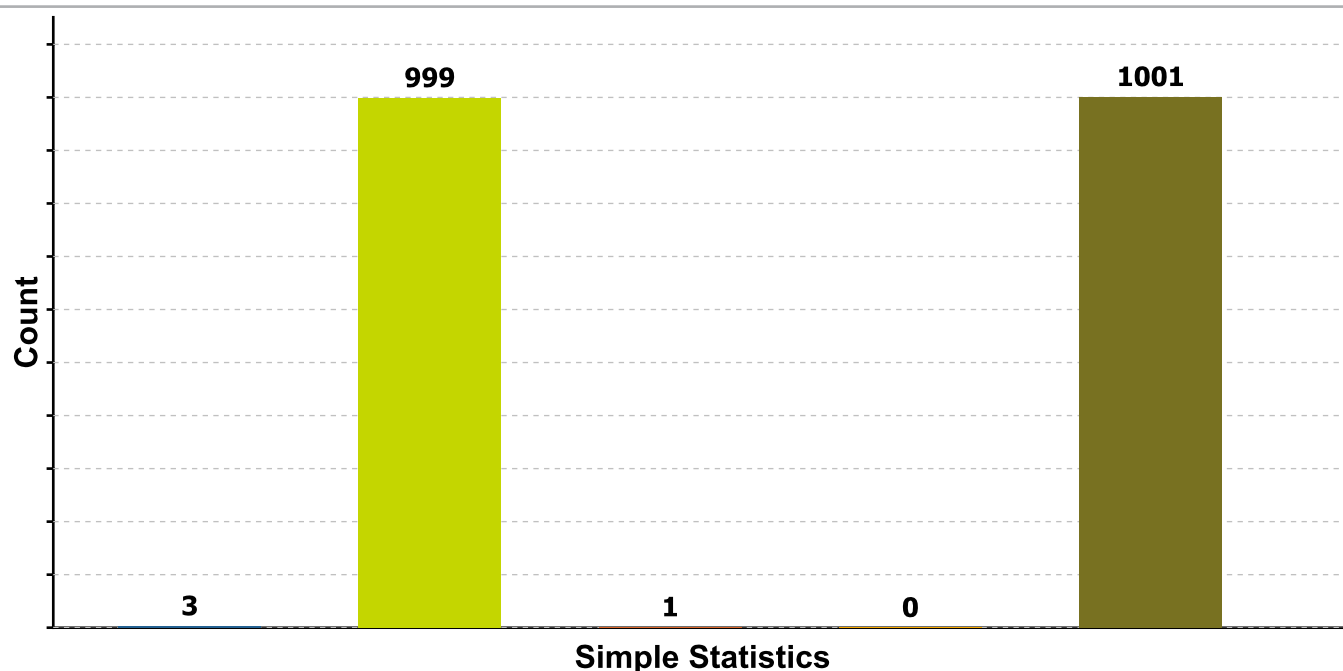
PROJECT NAME: POC\_PTBC\_NEW

ANALYSIS: TRANSACTIONAL [Simple Statistics]

DURATION: 0

TABLE.COLUMN: DTL\_TRANSACTION.ACCT\_NUM

INDICATOR	COUNT	PERCENTAGE(%)	INDICATOR OK	INDICATOR PERC OK
Blank Count	3	0.30	N/A	N/A
Distinct Count	999	99.80	N/A	N/A
Duplicate Count	1	0.10	N/A	N/A
Null Count	0	0.00	N/A	N/A
Row Count	1001	100.00	N/A	N/A



Blank Count Distinct Count Duplicate Count Null Count Row Count

# TRANSACTIONAL

## SUMMARY OF ANALYSIS:

CONNECTION: SQLServer\_

RUN TIME: 2022-06-14 18:16:39 ICT

CATALOG:

AN. AUTHOR: fentri@ntt.com

SCHEMA: dbo

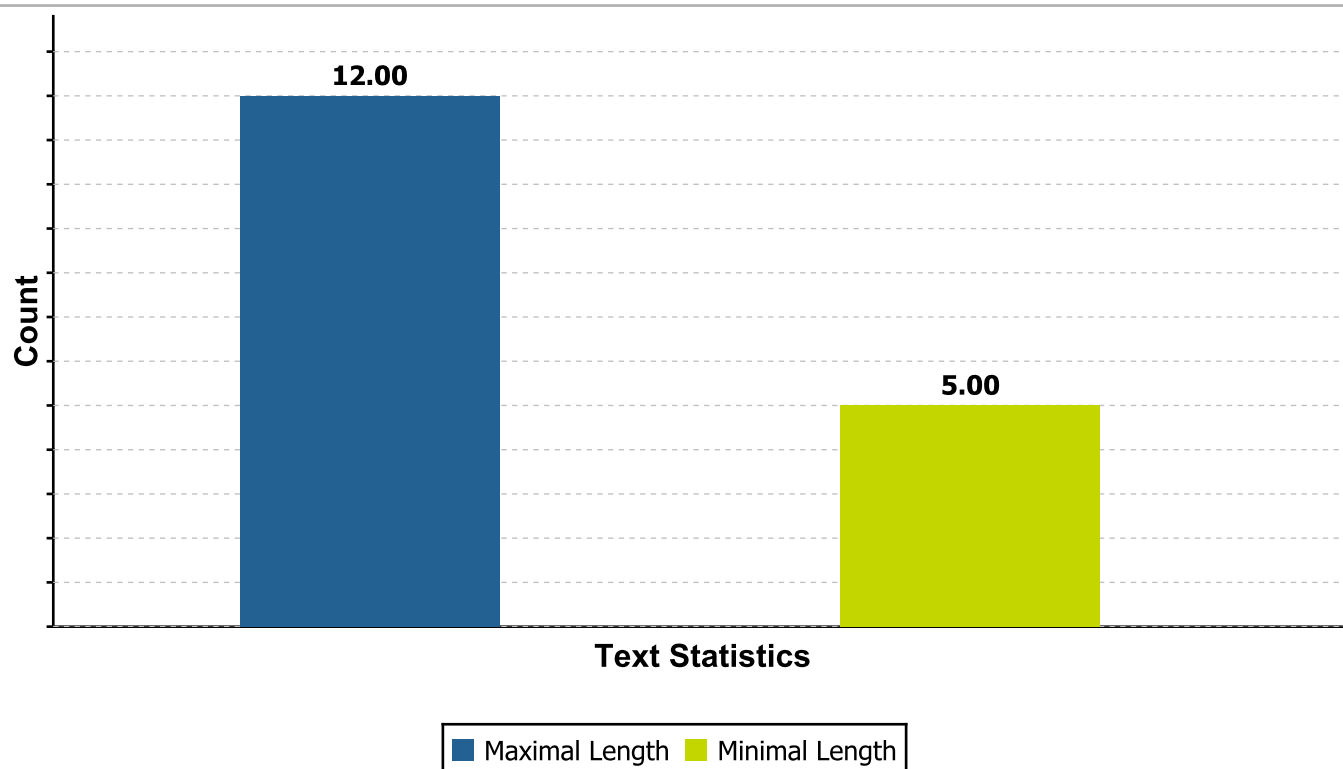
PROJECT NAME: POC\_PTBC\_NEW

ANALYSIS: TRANSACTIONAL [Text Statistics]

DURATION: 0

TABLE.COLUMN: DTL\_TRANSACTION.ACCT\_NUM

INDICATOR	VALUE	PERCENTAGE(%)	INDICATOR OK	INDICATOR PERC OK
Maximal Length	12.00		N/A	N/A
Minimal Length	5.00		N/A	N/A



# TRANSACTIONAL

## SUMMARY OF ANALYSIS:

CONNECTION: SQLServer\_

RUN TIME: 2022-06-14 18:16:39 ICT

CATALOG:

AN. AUTHOR: fentri@ntt.com

SCHEMA: dbo

PROJECT NAME: POC\_PTBC\_NEW

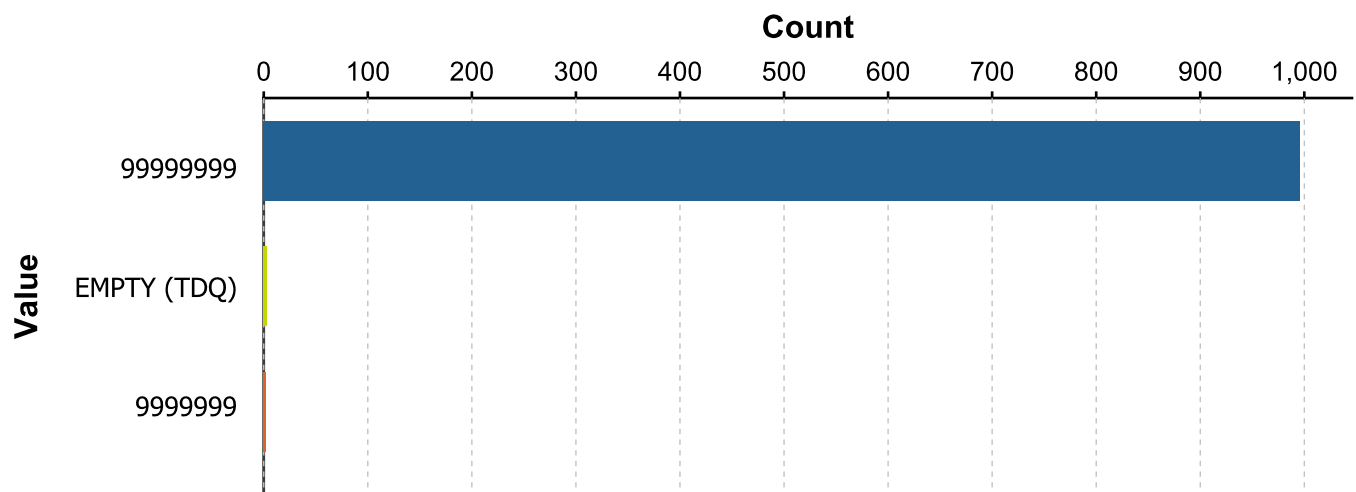
ANALYSIS: TRANSACTIONAL [Pattern Frequency Statistics]

DURATION: 0

TABLE.COLUMN: DTL\_TRANSACTION.CIF

VALUE	COUNT	FREQUENCY(%)	INDICATOR OK	INDICATOR PERC OK
99999999	996	99.50		
EMPTY (TDQ)	3	0.30		
9999999	2	0.20		

### Pattern Frequency



# TRANSACTIONAL

## SUMMARY OF ANALYSIS:

CONNECTION: SQLServer\_

RUN TIME: 2022-06-14 18:16:39 ICT

CATALOG:

AN. AUTHOR: fentri@ntt.com

SCHEMA: dbo

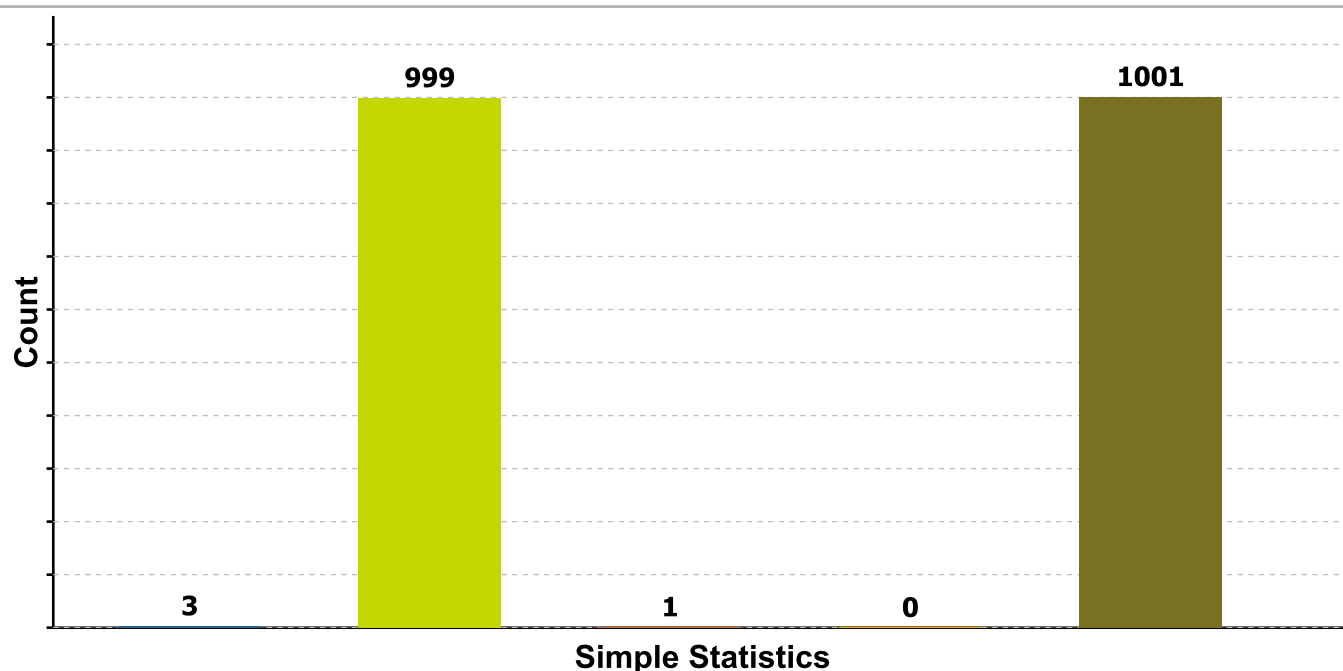
PROJECT NAME: POC\_PTBC\_NEW

ANALYSIS: TRANSACTIONAL [Simple Statistics]

DURATION: 0

TABLE.COLUMN: DTL\_TRANSACTION.CIF

INDICATOR	COUNT	PERCENTAGE(%)	INDICATOR OK	INDICATOR PERC OK
Blank Count	3	0.30	N/A	N/A
Distinct Count	999	99.80	N/A	N/A
Duplicate Count	1	0.10	N/A	N/A
Null Count	0	0.00	N/A	N/A
Row Count	1001	100.00	N/A	N/A



Blank Count Distinct Count Duplicate Count Null Count Row Count

# TRANSACTIONAL

## SUMMARY OF ANALYSIS:

CONNECTION: SQLServer\_

RUN TIME: 2022-06-14 18:16:39 ICT

CATALOG:

AN. AUTHOR: fentri@ntt.com

SCHEMA: dbo

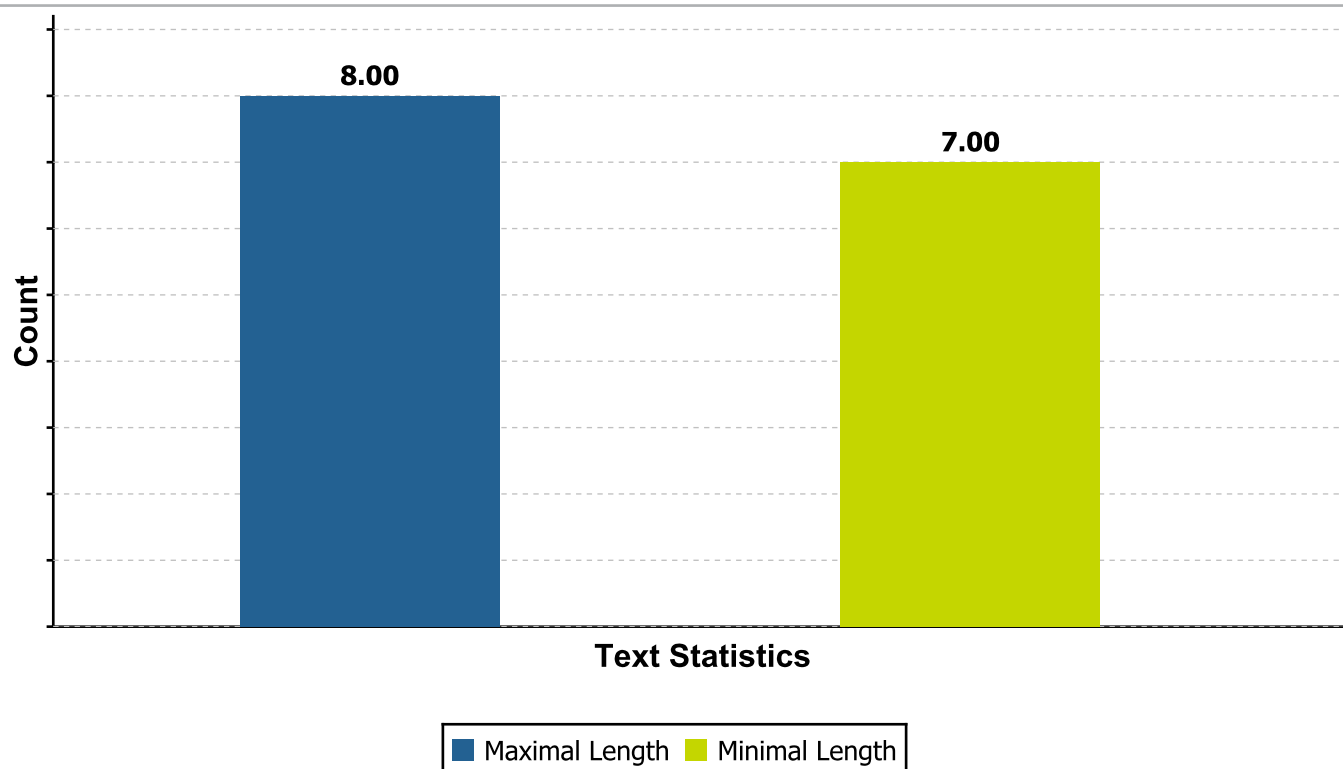
PROJECT NAME: POC\_PTBC\_NEW

ANALYSIS: TRANSACTIONAL [Text Statistics]

DURATION: 0

TABLE.COLUMN: DTL\_TRANSACTION.CIF

INDICATOR	VALUE	PERCENTAGE(%)	INDICATOR OK	INDICATOR PERC OK
Maximal Length	8.00		N/A	N/A
Minimal Length	7.00		N/A	N/A



# TRANSACTIONAL

## SUMMARY OF ANALYSIS:

CONNECTION: SQLServer\_

RUN TIME: 2022-06-14 18:16:39 ICT

CATALOG:

AN. AUTHOR: fentri@ntt.com

SCHEMA: dbo

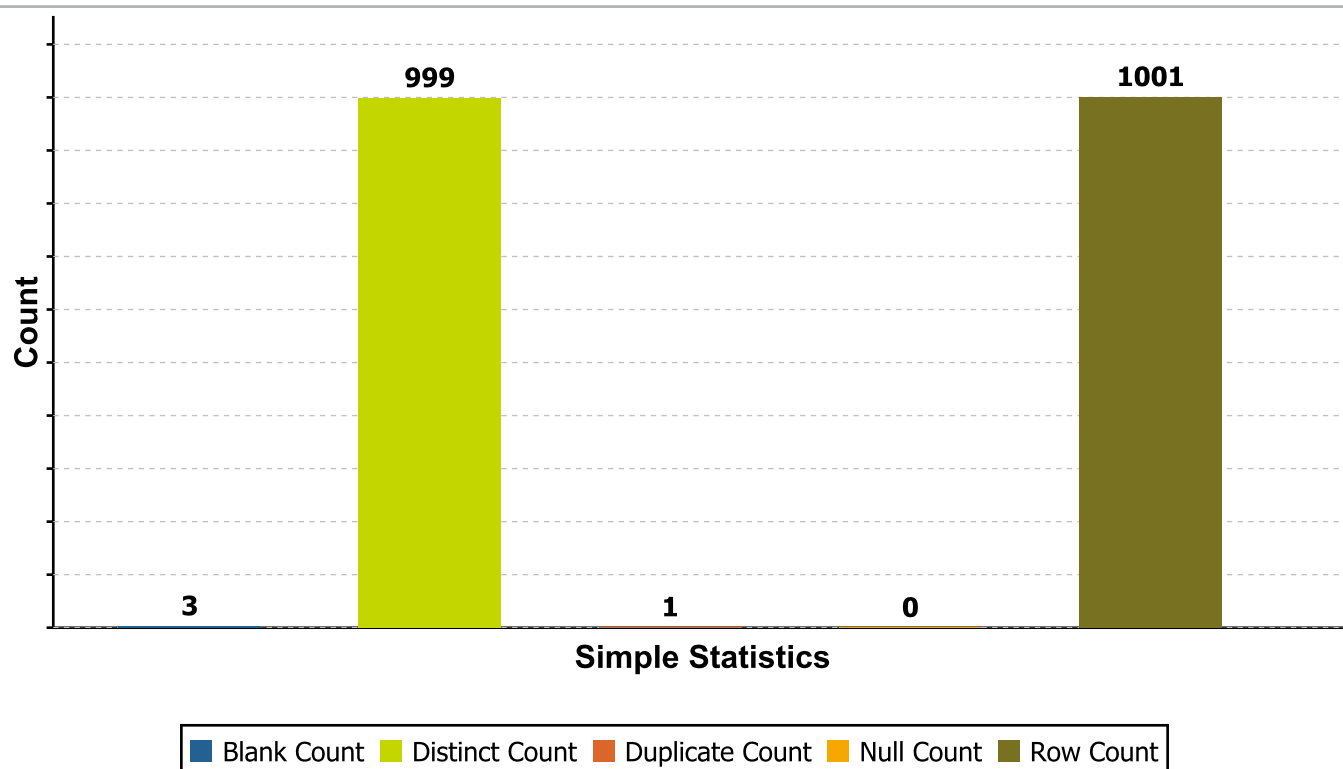
PROJECT NAME: POC\_PTBC\_NEW

ANALYSIS: TRANSACTIONAL [Simple Statistics]

DURATION: 0

TABLE.COLUMN: DTL\_TRANSACTION.TRX\_REFF\_NUM

INDICATOR	COUNT	PERCENTAGE(%)	INDICATOR OK	INDICATOR PERC OK
Blank Count	3	0.30	N/A	N/A
Distinct Count	999	99.80	N/A	N/A
Duplicate Count	1	0.10	N/A	N/A
Null Count	0	0.00	N/A	N/A
Row Count	1001	100.00	N/A	N/A





# TRANSACTIONAL

## SUMMARY OF ANALYSIS:

CONNECTION: SQLServer\_

RUN TIME: 2022-06-14 18:16:39 ICT

CATALOG:

AN. AUTHOR: fentri@ntt.com

SCHEMA: dbo

PROJECT NAME: POC\_PTBC\_NEW

ANALYSIS: TRANSACTIONAL [Pattern Frequency Statistics]

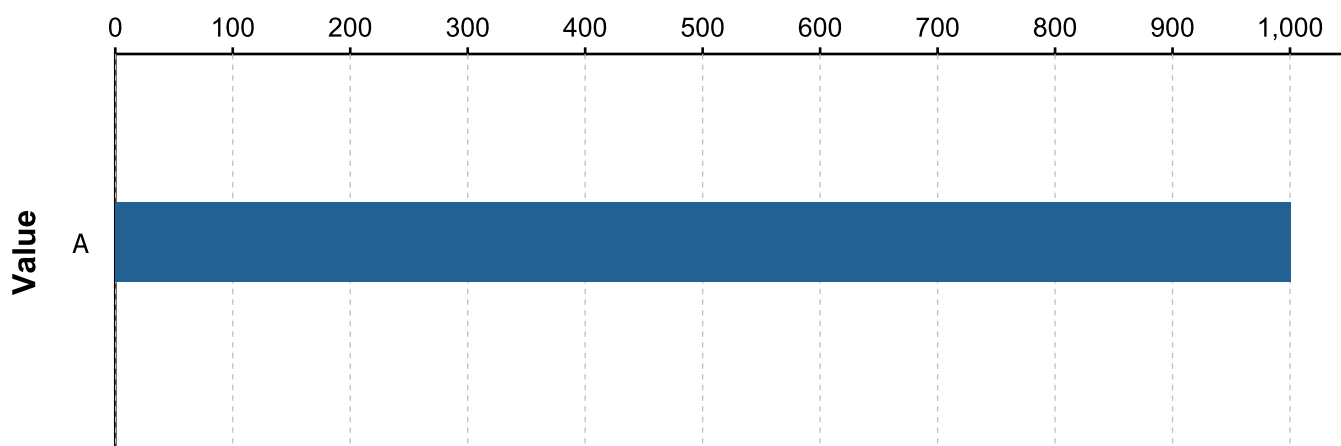
DURATION: 0

TABLE.COLUMN: DTL\_TRANSACTION.DC\_IND

VALUE	COUNT	FREQUENCY(%)	INDICATOR OK	INDICATOR PERC OK
A	1001	100.00		

### Pattern Frequency

Count



# TRANSACTIONAL

## SUMMARY OF ANALYSIS:

CONNECTION: SQLServer\_

RUN TIME: 2022-06-14 18:16:39 ICT

CATALOG:

AN. AUTHOR: fentri@ntt.com

SCHEMA: dbo

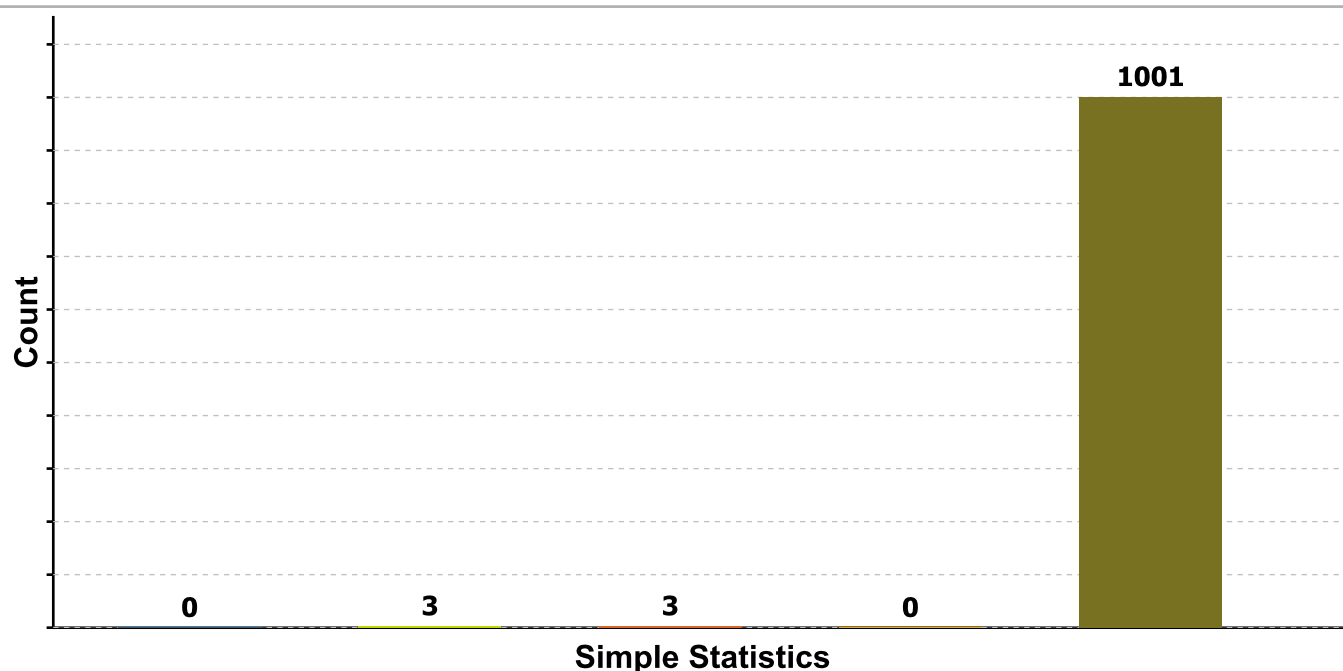
PROJECT NAME: POC\_PTBC\_NEW

ANALYSIS: TRANSACTIONAL [Simple Statistics]

DURATION: 0

TABLE.COLUMN: DTL\_TRANSACTION.DC\_IND

INDICATOR	COUNT	PERCENTAGE(%)	INDICATOR OK	INDICATOR PERC OK
Blank Count	0	0.00	N/A	N/A
Distinct Count	3	0.30	N/A	N/A
Duplicate Count	3	0.30	N/A	N/A
Null Count	0	0.00	N/A	N/A
Row Count	1001	100.00	N/A	N/A



Blank Count Distinct Count Duplicate Count Null Count Row Count

# TRANSACTIONAL

## SUMMARY OF ANALYSIS:

CONNECTION: SQLServer\_

RUN TIME: 2022-06-14 18:16:39 ICT

CATALOG:

AN. AUTHOR: fentri@ntt.com

SCHEMA: dbo

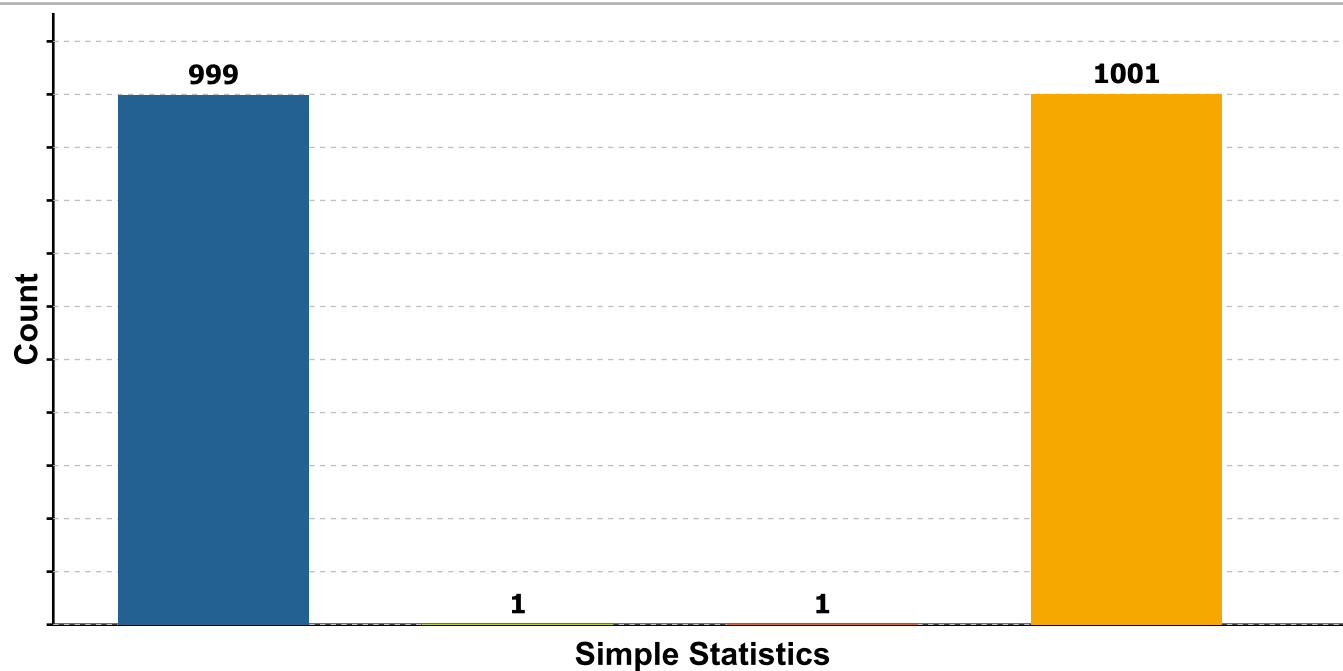
PROJECT NAME: POC\_PTBC\_NEW

ANALYSIS: TRANSACTIONAL [Simple Statistics]

DURATION: 0

TABLE.COLUMN: DTL\_TRANSACTION.TRX\_BASE\_AMT

INDICATOR	COUNT	PERCENTAGE(%)	INDICATOR OK	INDICATOR PERC OK
Distinct Count	999	99.80	N/A	N/A
Duplicate Count	1	0.10	N/A	N/A
Null Count	1	0.10	N/A	N/A
Row Count	1001	100.00	N/A	N/A



■ Distinct Count ■ Duplicate Count ■ Null Count ■ Row Count

# TRANSACTIONAL

## SUMMARY OF ANALYSIS:

CONNECTION: SQLServer\_

RUN TIME: 2022-06-14 18:16:39 ICT

CATALOG:

AN. AUTHOR: fentri@ntt.com

SCHEMA: dbo

PROJECT NAME: POC\_PTBC\_NEW

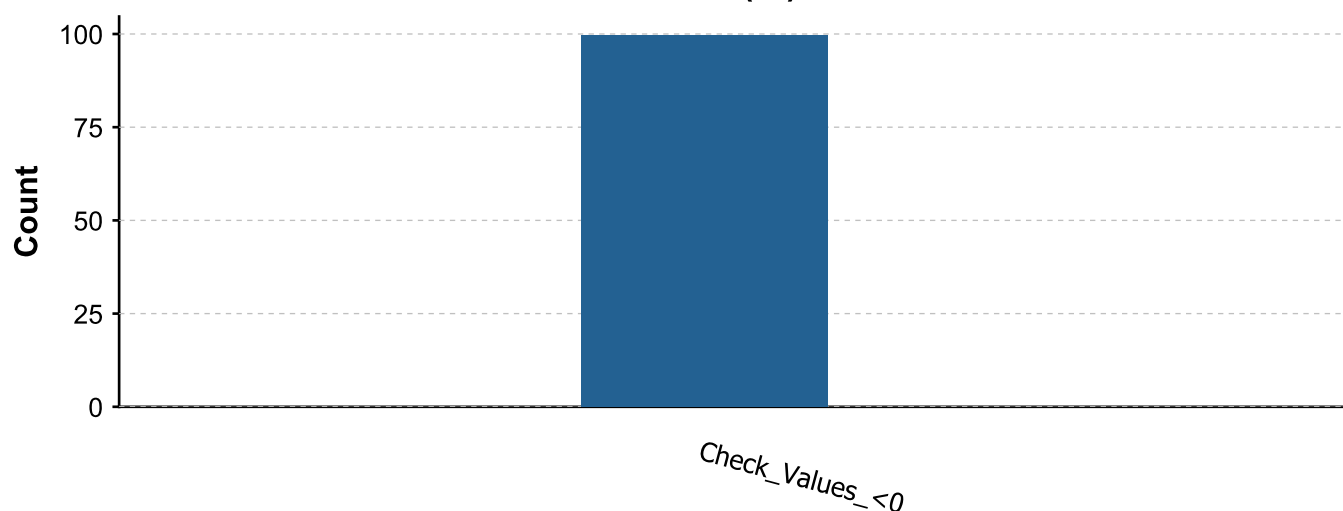
ANALYSIS: TRANSACTIONAL [User Defined Match]

DURATION: 0

TABLE.COLUMN: DTL\_TRANSACTION.TRX\_BASE\_AMT

INDICATOR	NOT MATCH	NOT MATCH(%)	INDICATOR OK	INDICATOR PERC OK
Check_Values_<0	998	99.70	N/A	N/A

**Not Match (%)**



# TRANSACTIONAL

## SUMMARY OF ANALYSIS:

CONNECTION: SQLServer\_

RUN TIME: 2022-06-14 18:16:39 ICT

CATALOG:

AN. AUTHOR: fentri@ntt.com

SCHEMA: dbo

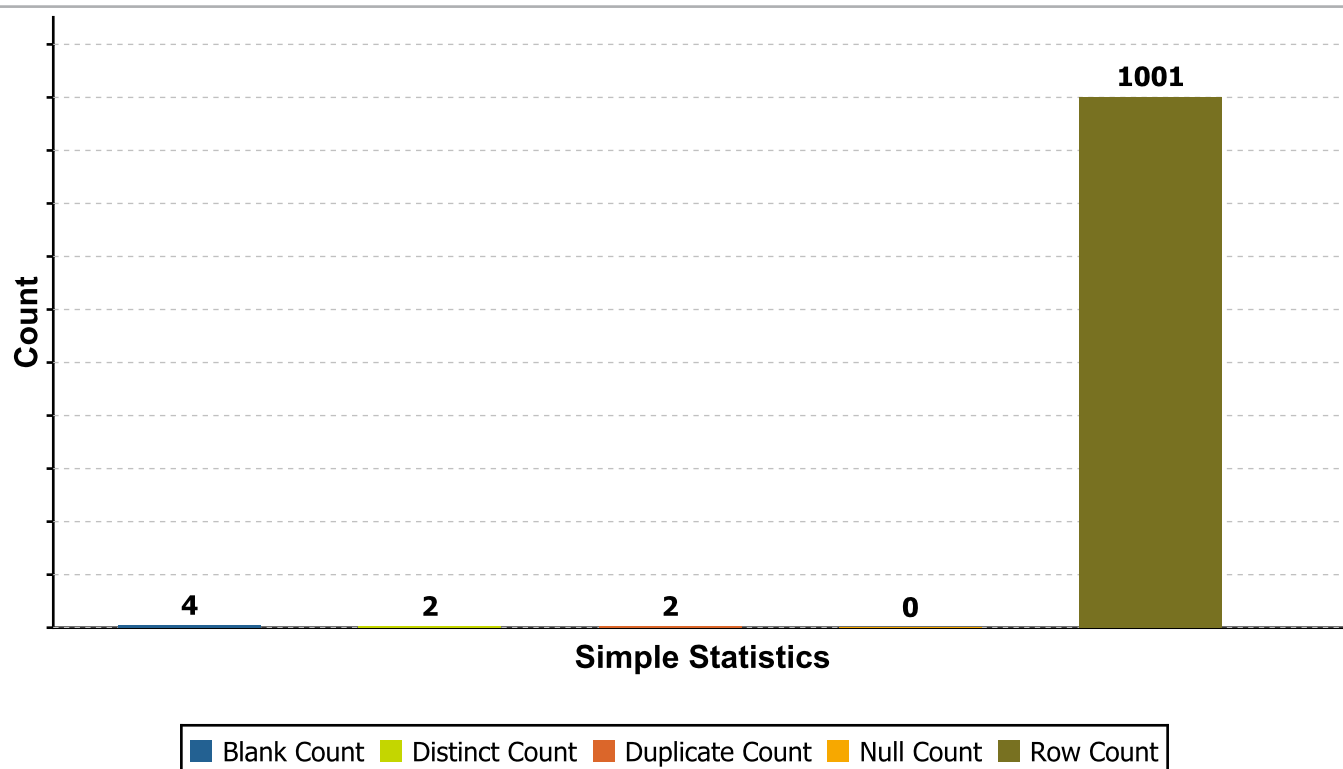
PROJECT NAME: POC\_PTBC\_NEW

ANALYSIS: TRANSACTIONAL [Simple Statistics]

DURATION: 0

TABLE.COLUMN: DTL\_TRANSACTION.TRX\_CCY

INDICATOR	COUNT	PERCENTAGE(%)	INDICATOR OK	INDICATOR PERC OK
Blank Count	4	0.40	N/A	N/A
Distinct Count	2	0.20	N/A	N/A
Duplicate Count	2	0.20	N/A	N/A
Null Count	0	0.00	N/A	N/A
Row Count	1001	100.00	N/A	N/A



# TRANSACTIONAL

## SUMMARY OF ANALYSIS:

CONNECTION: SQLServer\_

RUN TIME: 2022-06-14 18:16:39 ICT

CATALOG:

AN. AUTHOR: fentri@ntt.com

SCHEMA: dbo

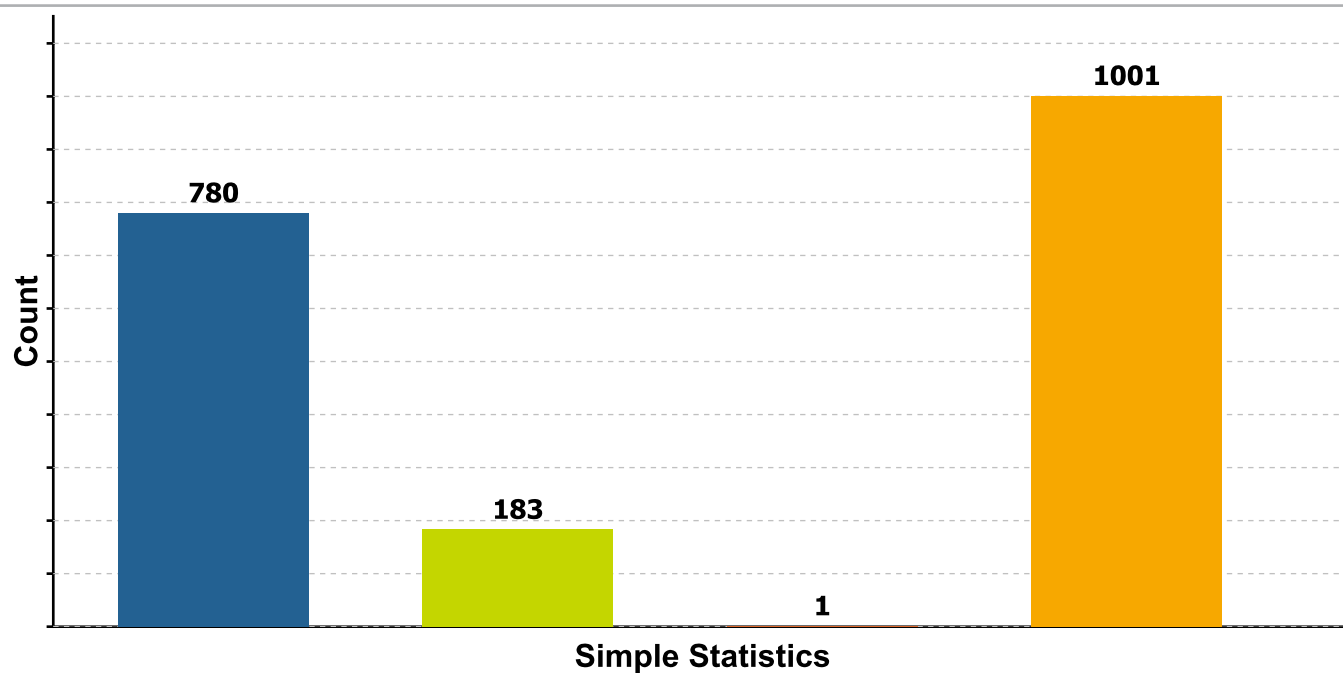
PROJECT NAME: POC\_PTBC\_NEW

ANALYSIS: TRANSACTIONAL [Simple Statistics]

DURATION: 0

TABLE.COLUMN: DTL\_TRANSACTION.VALUE\_DT

INDICATOR	COUNT	PERCENTAGE(%)	INDICATOR OK	INDICATOR PERC OK
Distinct Count	780	77.92	N/A	N/A
Duplicate Count	183	18.28	N/A	N/A
Null Count	1	0.10	N/A	N/A
Row Count	1001	100.00	N/A	N/A



■ Distinct Count ■ Duplicate Count ■ Null Count ■ Row Count