



CARS SALES DASHBOARD | OVERVIEW

Year

All

Month

All

Color

All

Body Style

All

Transmission

All

Engine

All

YTD Sales

\$70.8M

23.6%

\$371.2M

MTD Sales

\$54.3M

YTD Average Price

(\$223)

-0.79%

\$28.0K

MTD Sales

\$28.3K

YTD Cars Sold

2616

24.6%

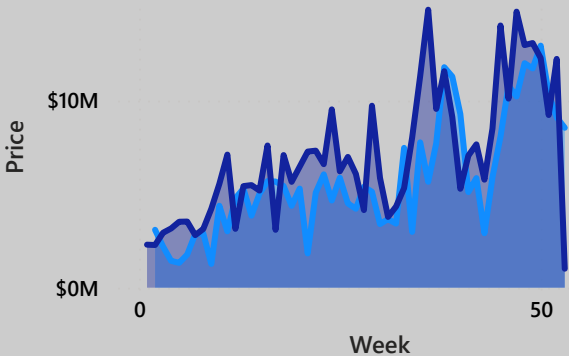
13.3K

MTD Sales

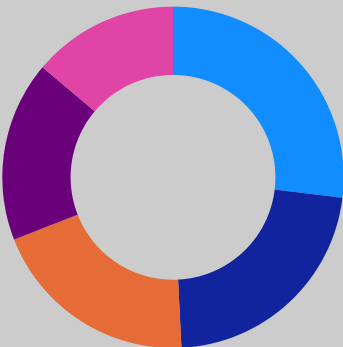
1921

Sales Weekly Trend

Year ● 2022 ● 2023



YTD Sales by Body Style



Body Style

● SUV

● Hatchback

● Sedan

● Passenger

● Hardtop

YTD Sales by Color



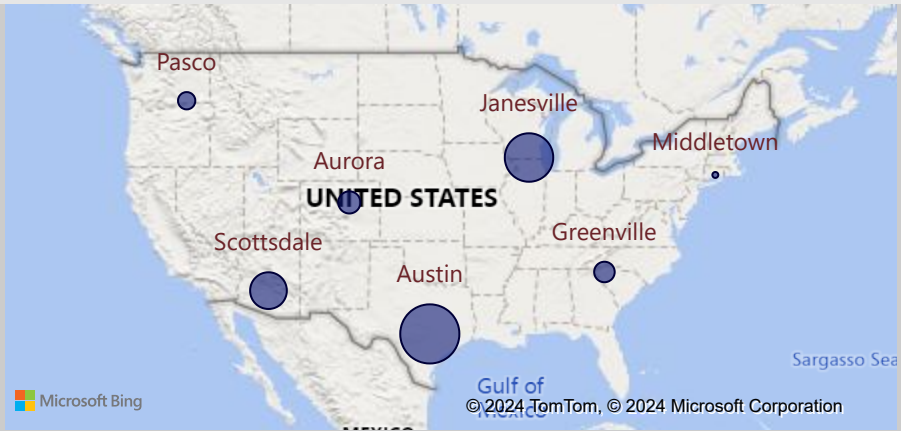
Color

● Pale White

● Black

● Red

Map View on Region



Company	YTD Average Price	YTD Cars Sold	YTD Sales	%GT YTD Sales
Acura	\$24,856.1	376.0	\$9,345,893.0	2.52%
Audi	\$22,245.2	259.0	\$5,761,502.0	1.55%
BMW	\$25,680.4	445.0	\$11,427,780.0	3.08%
Buick	\$32,185.0	243.0	\$7,820,952.0	2.11%
Cadillac	\$42,236.0	363.0	\$15,331,669.0	4.13%
Chevrolet	\$25,994.7	1043.0	\$27,112,493.0	7.30%
Chrysler	\$25,911.4	618.0	\$16,013,252.0	4.31%
Dodge	\$26,361.9	949.0	\$25,017,441.0	6.74%
Ford	\$28,701.2	886.0	\$25,429,240.0	6.85%
Honda	\$27,567.2	392.0	\$10,806,330.0	2.91%



CARS SALES DASHBOARD | DETAILS

Year

All

Month

All

Color

All

Body Style

All

Transmission

All

Engine

All

YTD Sales

\$70.8M

23.6%

\$371.2M

MTD Sales

\$54.3M

YTD Average Price

(\$223)

-0.79%

\$28.0K

MTD Sales

\$28.3K

YTD Cars Sold

2616

24.6%

13.3K

MTD Sales

1921

Car_id	Date	Dealer_Name	Company	Color	Model	Total Price (\$)
C_CND_000001	02 January 2022	Buddy Storbeck's Diesel Service Inc	Ford	Black	Expedition	\$26,000
C_CND_000002	02 January 2022	C & M Motors Inc	Dodge	Black	Durango	\$19,000
C_CND_000013	02 January 2022	Saab-Belle Dodge	Mercury	Black	Grand Marquis	\$9,000
C_CND_000017	02 January 2022	Capitol KIA	Hyundai	Black	Accent	\$18,000
C_CND_000021	02 January 2022	Clay Johnson Auto Sales	Toyota	Black	4Runner	\$25,000
C_CND_000022	02 January 2022	Classic Chevy	Infiniti	Black	I30	\$21,000
C_CND_000027	02 January 2022	U-Haul CO	Buick	Black	Regal	\$19,000
C_CND_000034	02 January 2022	Tri-State Mack Inc	Honda	Black	Civic	\$43,000
C_CND_000035	02 January 2022	U-Haul CO	Jaguar	Black	S-Type	\$16,000
C_CND_000038	03 January 2022	Gartner Buick Hyundai Saab	Buick	Black	Park Avenue	\$61,000
C_CND_000040	03 January 2022	Star Enterprises Inc	Nissan	Black	Sentra	\$16,000
C_CND_000043	03 January 2022	U-Haul CO	Chevrolet	Black	Lumina	\$42,500
C_CND_000044	03 January 2022	Diehl Motor CO Inc	Mitsubishi	Black	Montero Sport	\$45,001
C_CND_000045	03 January 2022	Enterprise Rent A Car	Pontiac	Black	Bonneville	\$36,001
C_CND_000052	03 January 2022	Progressive Shippers Cooperative Association No	Audi	Black	A4	\$27,000
C_CND_000053	03 January 2022	C & M Motors Inc	Mercury	Black	Cougar	\$33,000
C_CND_000057	04 January 2022	McKinney Dodge Chrysler Jeep	Volvo	Black	C70	\$17,000
C_CND_000061	04 January 2022	Ryder Truck Rental and Leasing	Toyota	Black	Tacoma	\$36,000
C_CND_000064	04 January 2022	Nebo Chevrolet	Audi	Black	A6	\$14,000
C_CND_000066	04 January 2022	Star Enterprises Inc	Buick	Black	Park Avenue	\$61,000
C_CND_000067	04 January 2022	Suburban Ford	Dodge	Black	Viper	\$26,000
C_CND_000068	04 January 2022	Chrysler Plymouth	Toyota	Black	Sienna	\$12,000