

Car Sales Dashboard

Filters

Body Style

- ☐ Hardtop
- ☐ Hatchback
- ☐ Passenger
- ☐ Sedan
- ☐ SUV

Engine

- ☐ Double Ove...
- ☐ Overhead C...

Transmissi...

- ☐ Auto
- ☐ Manual

Dealer_Na...

All

YTD Total Sales

\$70.8M

23.6%

\$371M

MTD Total Sales :\$54.28M

YTD Avg Price

(\$0.22K)

-0.8%

\$28.0K

MTD Avg Price :\$28.26K

YTD Car Sold

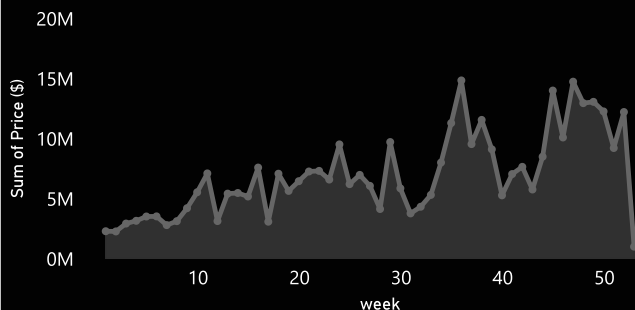
2.6K

19.7%

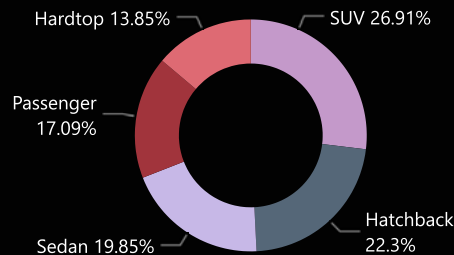
13.3K

MTD Car Sold :1.92K

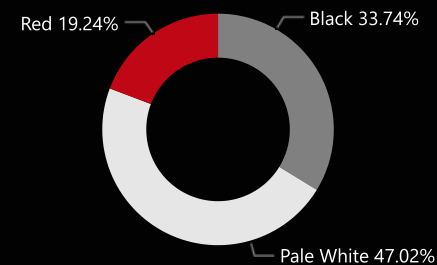
YTD Sales Weekly Trend



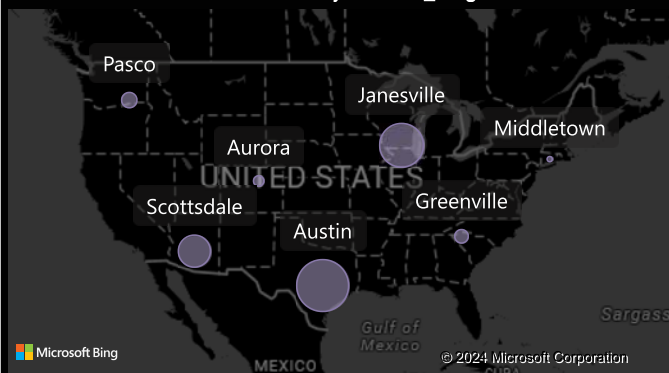
YTD Total sales by Body Style



YTD Total sales by Color



YTD Car Sold by Dealer_Region



Company wise Sales Trend

Company	YTD avg price	YTD Car Sold	YTD sales	%GT YTD sales
Chevrolet	\$26.0K	1043.0	\$27.1M	7.30%
Dodge	\$26.4K	949.0	\$25.0M	6.74%
Ford	\$28.7K	886.0	\$25.4M	6.85%
Volkswagen	\$25.4K	718.0	\$18.2M	4.91%
Mercedes-B	\$26.7K	714.0	\$19.0M	5.13%
Mitsubishi	\$26.6K	705.0	\$18.7M	5.04%
Oldsmobile	\$31.6K	622.0	\$19.6M	5.29%
Chrysler	\$25.9K	618.0	\$16.0M	4.31%
Toyota	\$29.5K	593.0	\$17.5M	4.72%
Mercury	\$29.0K	487.0	\$14.1M	3.81%