

HR ANALYTICS- EMPLOYEE ATTRITION DASHBOARD

Age

18

60

No. of Job Roles

9

No. of Employees

1470

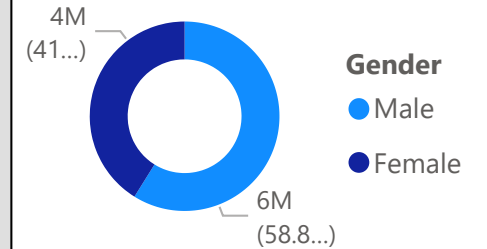
Average Age

36.92

Average Monthly Income

6.50K

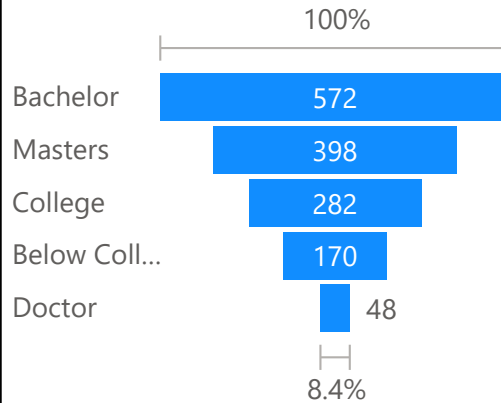
Monthly Income by Gender



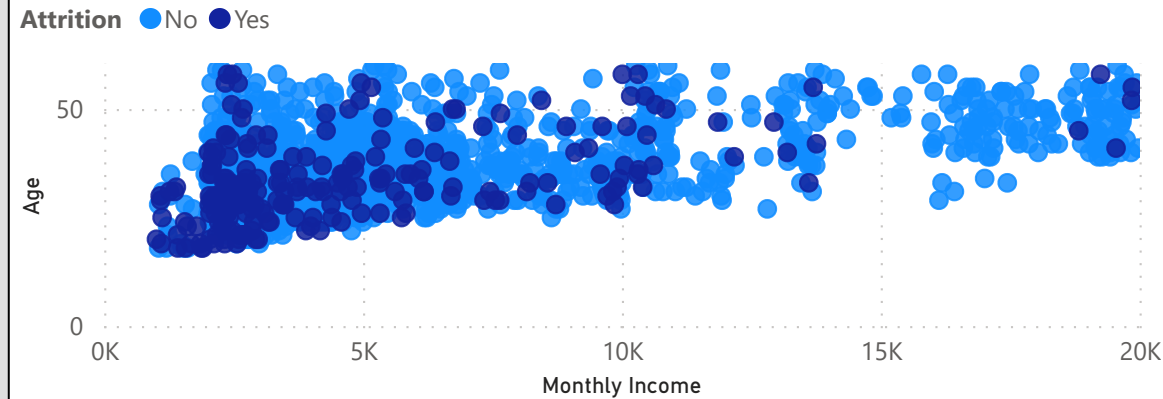
Department

- ☐ Human Resour...
- ☐ Research & De...
- ☐ Sales

Education level of Employees



Attrition by Monthly Income and Age



Job Role

Job Role	Daily Rate
Sales Executive	261484
Research Scientist	233705
Laboratory Technician	206324
Manufacturing Director	115423
Healthcare Representative	111907
Manager	79861
Sales Representative	67342
Total	1179654

Low

284

Employee Cou...

Medium

287

Employee Cou...

Very High

446


Employee Cou...

High

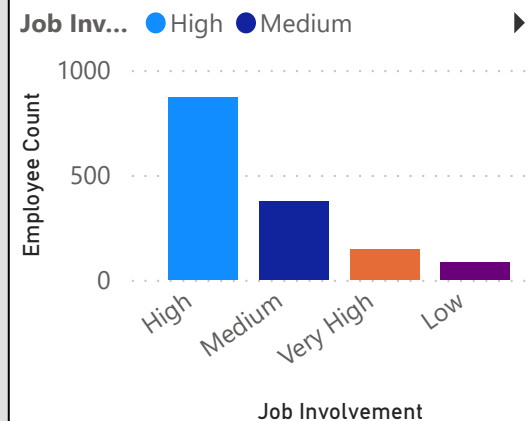
453

Employee Cou...

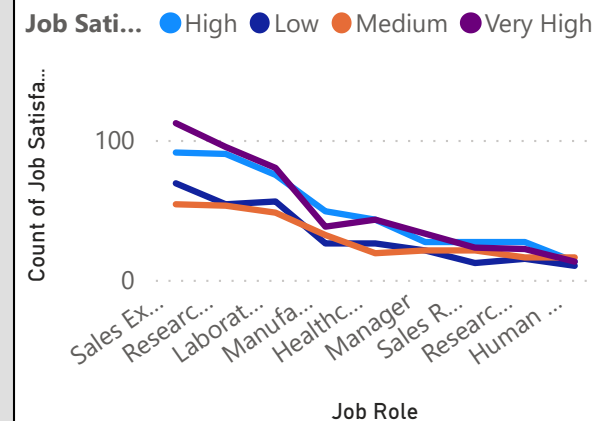
Employees and Business Travel



Employee Job Involvement



Job Satisfaction



Departments and Marital Status

