



# 127.41M

Total Revenue

# 39.04K

Average Revenue

# 3264

Total Country

# 3264

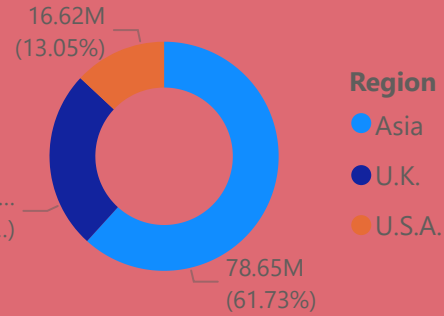
Total Transaction

Years

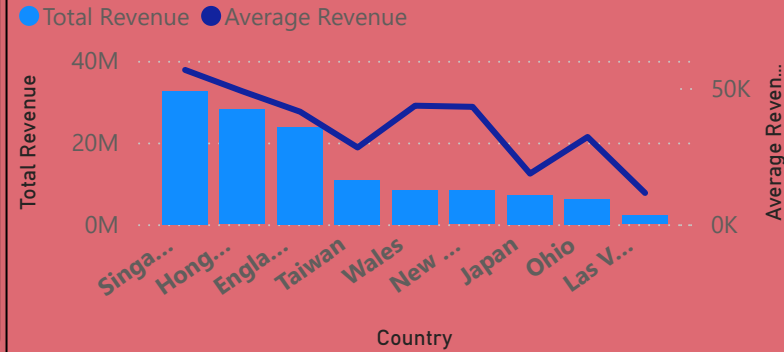
2019

2020

### Total Revenue by Region

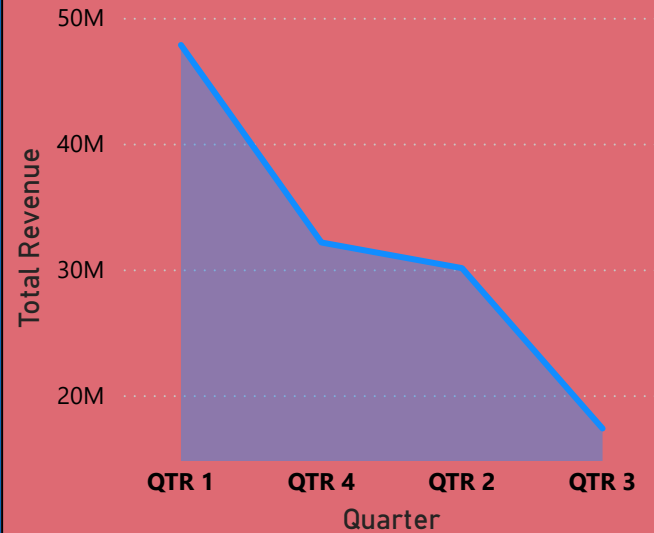


### Total Revenue and Average Revenue by Country

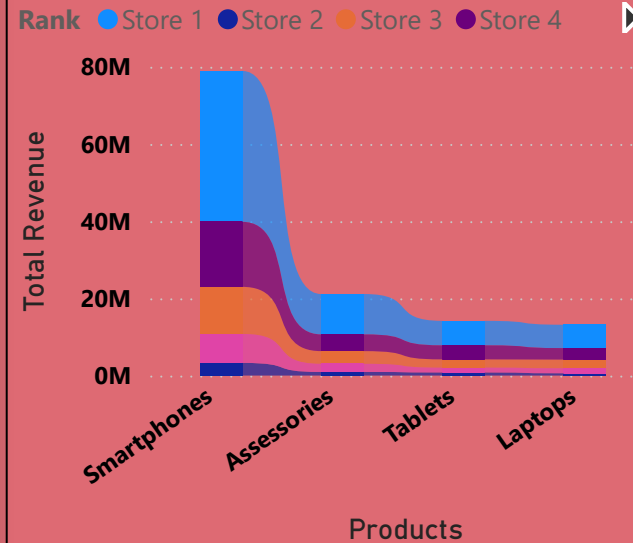


Sales Reps	Average Revenue	Total Transaction
Aaron C.	11,267.35	192
Andrew T.	1,08,961.91	192
Bryan K.	43,089.52	192
Claire P.	36,098.68	192
Dennis C.	45,049.42	192
Edson L.	17,985.94	192
Emma J.	11,463.49	192
George C.	32,020.01	192
Jansen B.	71,582.15	192
Jason W.	43,301.96	192
Louis N.	99,003.18	192
Total	39,036.17	3264

### Total Revenue by Quarter



### Total Revenue by Products and Rank



### Total Revenue by Country

