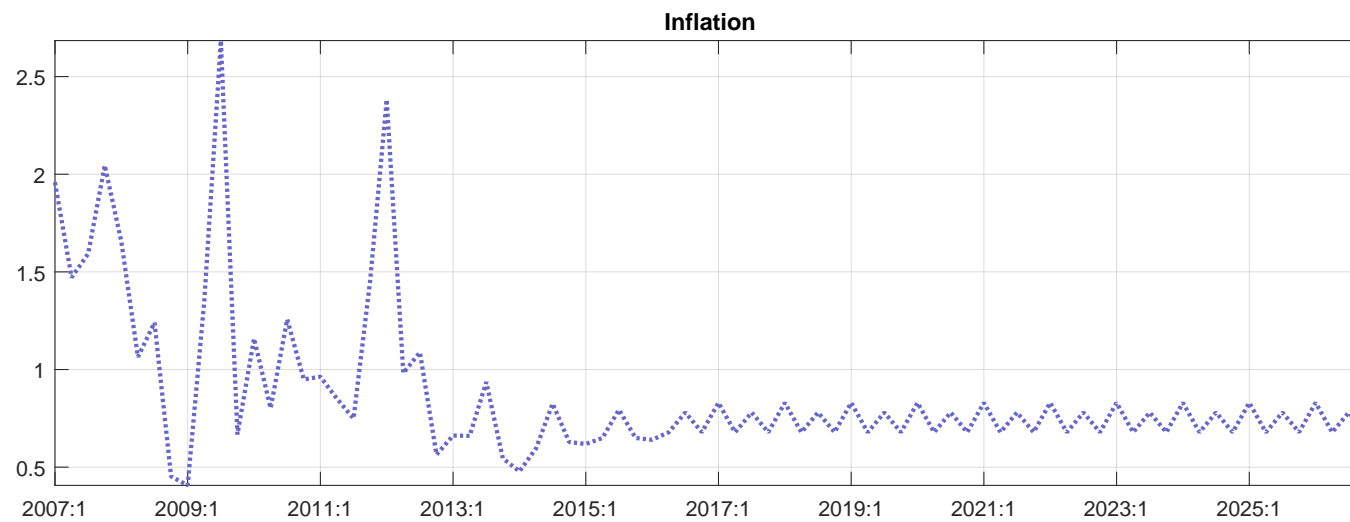
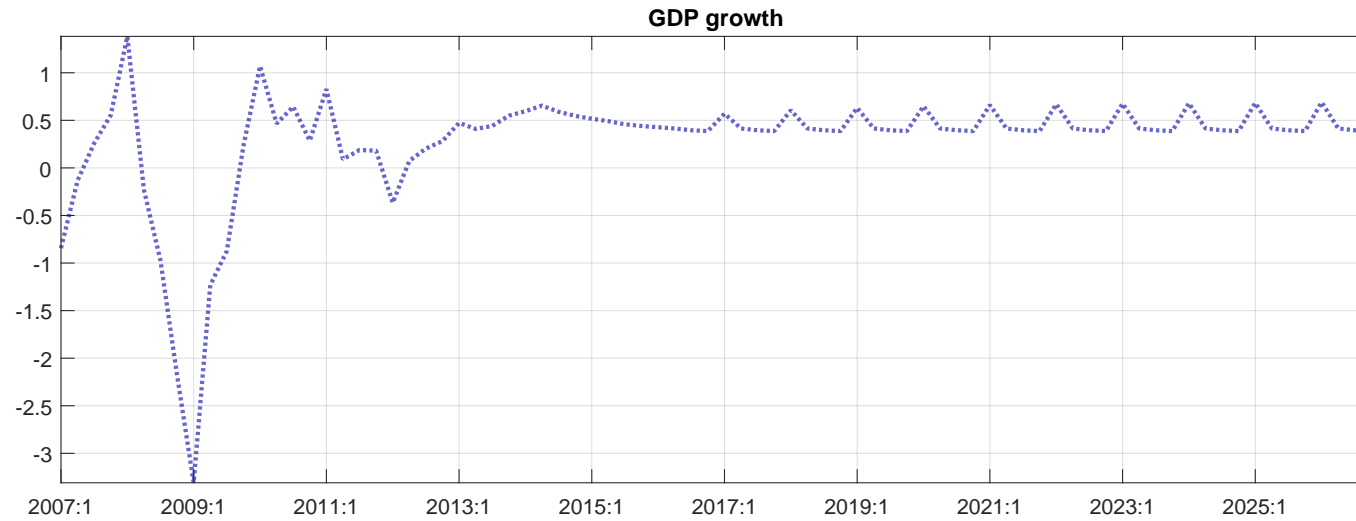


## **First report**

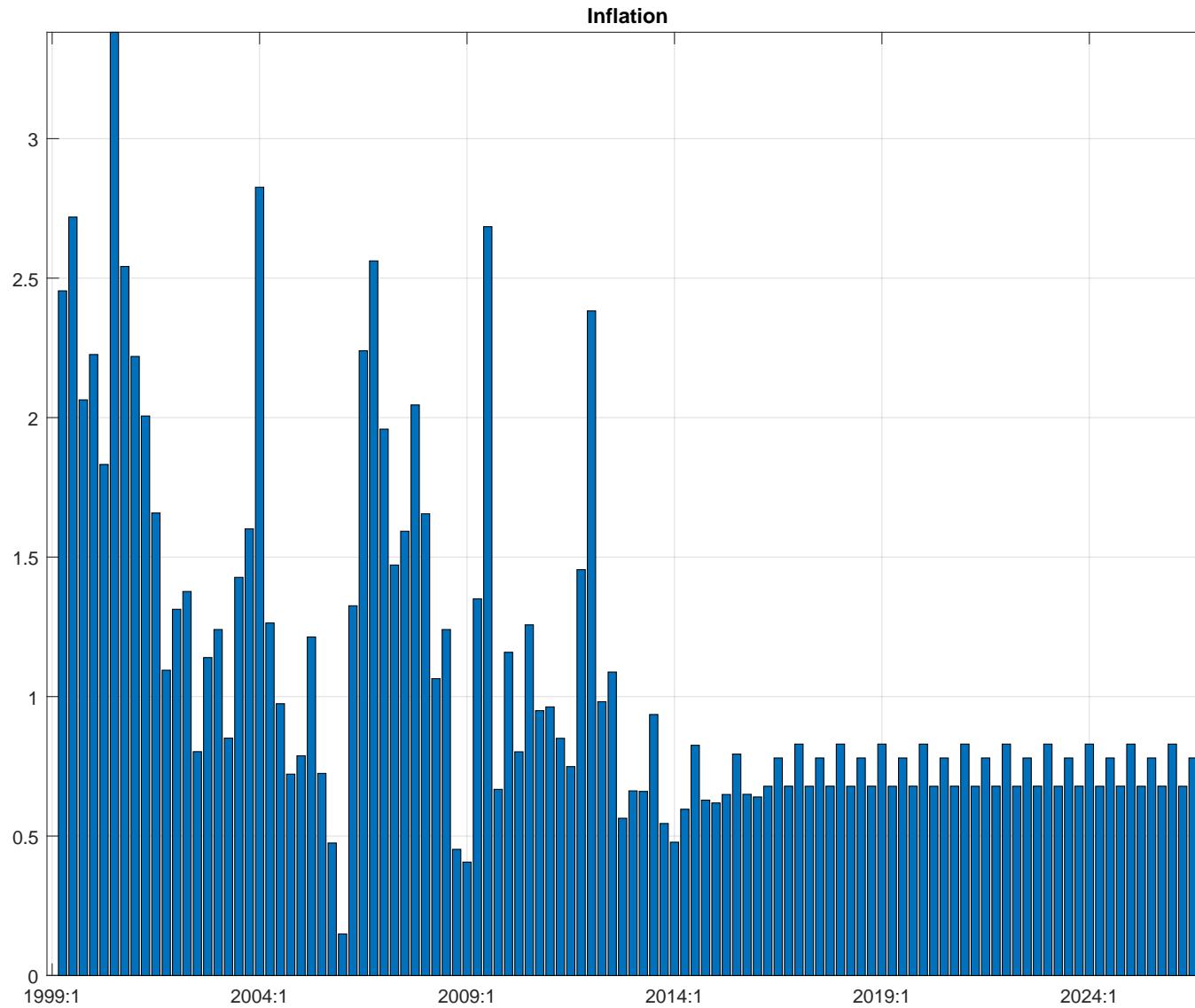
18-Nov-2021 12:41:27

## 1 Figures

First figure



Second figure



## 2 Tables

First table

	2023Q1	2023Q2	2023Q3	2023Q4	2024Q1	2024Q2	2024Q3	2024Q4	2025Q1	2025Q2	2025Q3	2025Q4	2026Q1	2026Q2	2026Q3	2026Q4
Profit, level	511.9	511.9	511.9	511.9	511.9	511.9	511.9	511.9	511.9	511.9	511.9	511.9	511.9	511.9	511.9	511.9
Profit, % change <sup>1</sup>	0.0	0.0	0.0	0.0	0.0	0.0	0.0	0.0	0.0	0.0	0.0	0.0	0.0	0.0	0.0	0.0

<sup>1</sup>Footnote

Second table

	2021Y	2022Y	2023Y	2024Y	2025Y	2026Y
Profit, level	511.94	511.94	511.94	511.94	511.94	511.94
Profit, % change	0.00	0.00	0.00	0.00	0.00	0.00