



SWEETTOOTH AND CORNERSTORE SALES REPORT



SWEETTOOTH PRODUCT SALES

OCT.: 21,158,513
NOV.: 19,362,908

CORNERSTORE PRODUCT SALES

OCT.: 16,101,514
NOV.: 17,937,457

SWEETTOOTH TOTAL QUANTITY SOLD

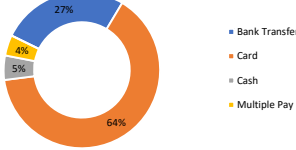
OCT.: 20,215
NOV.: 11,265

SWEETTOOTH TOTAL QUANTITY SOLD

OCT.: 6,013
NOV.: 6,262



Payment Method by product unit at Corner Store

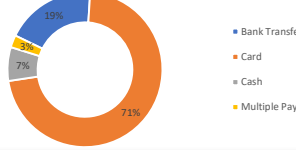


Sales of newly introduced products at cornerstore

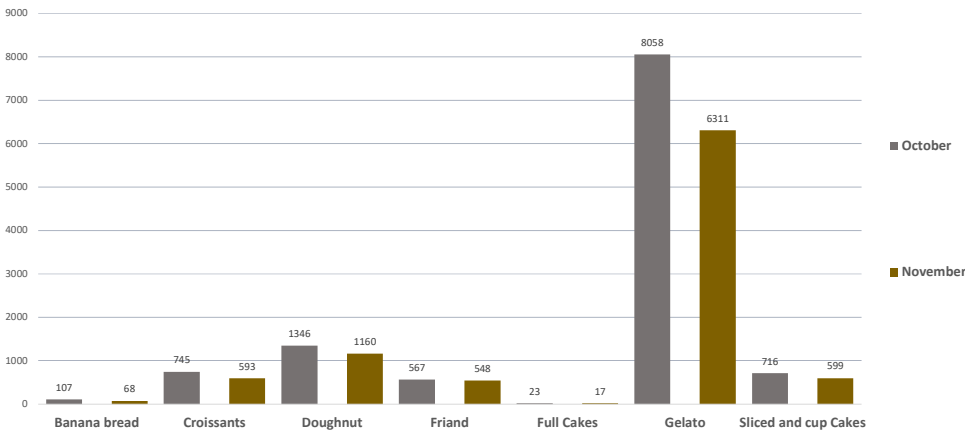
PRODUCTS

	QUANTITY SOLD
BREAKFAST FOR CHAMPS	28
CORNERSTORE MIXED GRILL PLATTER	11
CREPE WITH CHICKEN STRIPS AND MUSHROOMS	11
CREPE WITH CHOCOLATE SAUCE	6
CREPE WITH HAM AND CHEESE	1

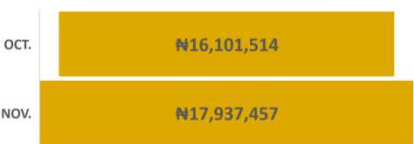
Payment Method by product unit at Sweettooth




Unit sales of Categories of Sweettooth products by month



Cornerstore sales revenue



Sweettooth sales revenue



AVERAGE REVENUE PER PURCHASE

Sweettooth Cornerstore

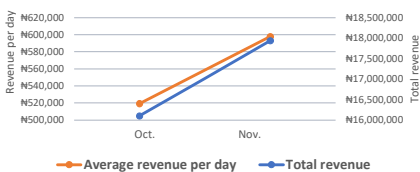
	Sweettooth	Cornerstore
OCT.	₦1,999	₦4,830
NOV.	₦2,330	₦5,597

AVERAGE UNIT PER PURCHASE

Sweettooth Cornerstore

	Sweettooth	Cornerstore
OCT.	1.91	1.80
NOV.	1.36	1.30

Average revenue per day and total revenue
for Cornerstore



Average revenue per day and total revenue
for Sweettooth

