

# Super Store Sales Dashboard

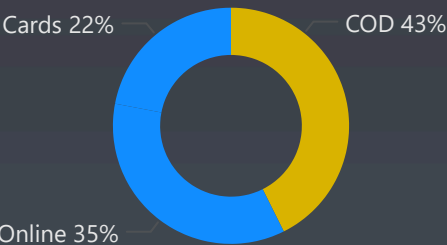
Sales  
1.57M

AVG. Delivery  
4

Quantity  
22K

Profit  
175K

## Sales by Payment Mode



Central

East

South

West

## Monthly Sales by YoY

Year ● 2019 ● 2020

0.2M

0.0M

January

February

March

April

May

June

July

August

September

October

November

December

## Sales by SubCategory

Phones

0.20M

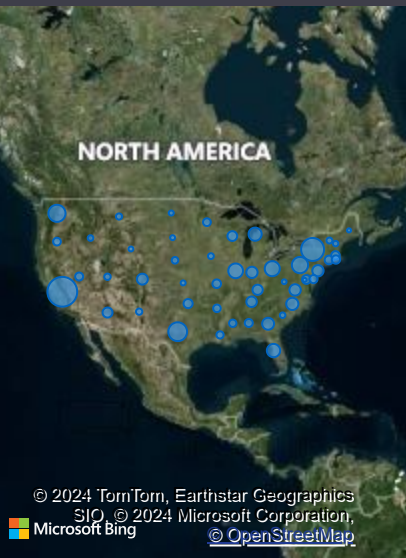
Chairs

0.18M

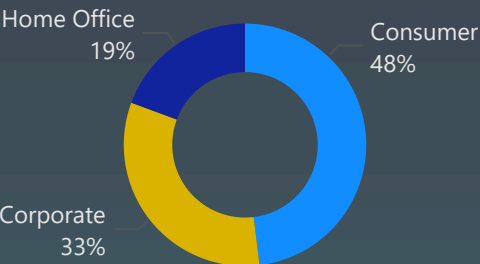
Binders

0.17M

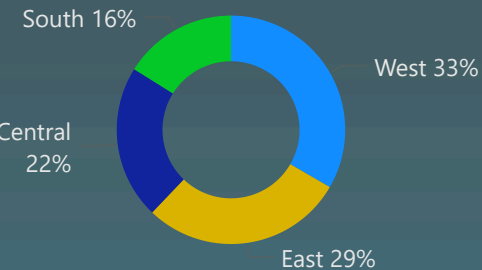
## Sales and Profit by State



## Sales by Segment



## Sales by Region



## Monthly Profit by YoY

Year ● 2019 ● 2020

20K

0K

January

February

March

April

May

June

July

August

September

October

November

December

## Sales by ShipMode

Standard ...

0.33M

Second Cl...

0.11M

First Class

0.08M

Same Day

0.03M

## Sales by Category

Office Su...

0.64M

Technology

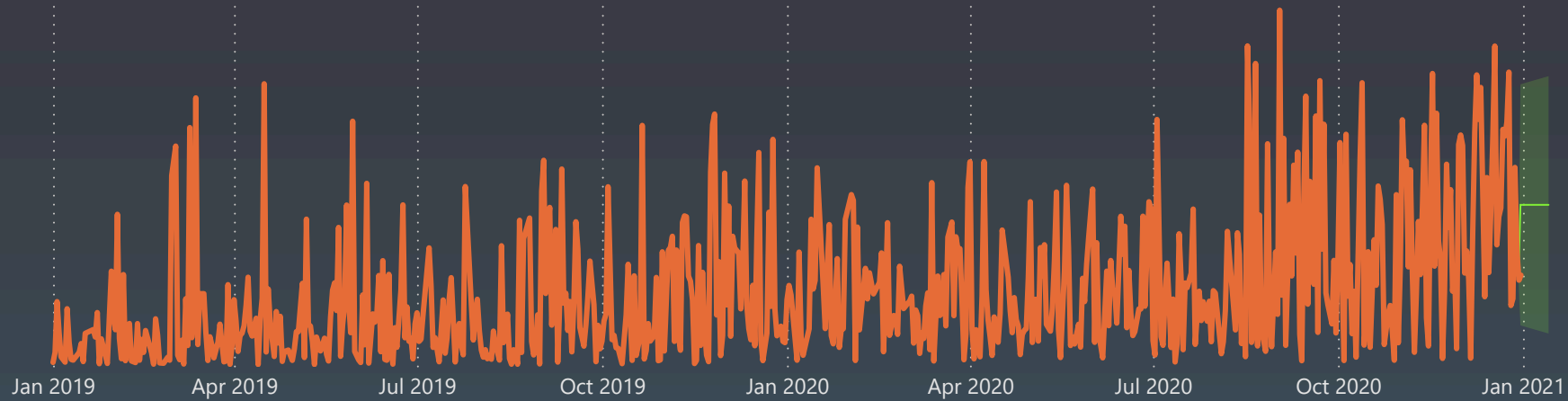
0.47M

Furniture

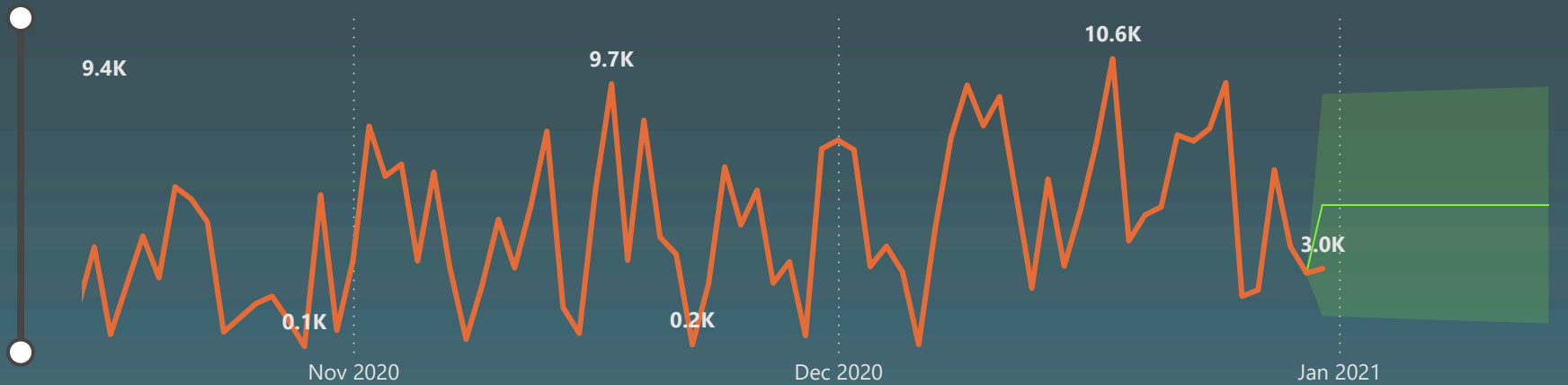
0.45M

# SuperStore Sales Forecast- 15 Days Forecast

Sales Forecast - 15 Days



Sales Forecast - 15 Days



Sales by State

