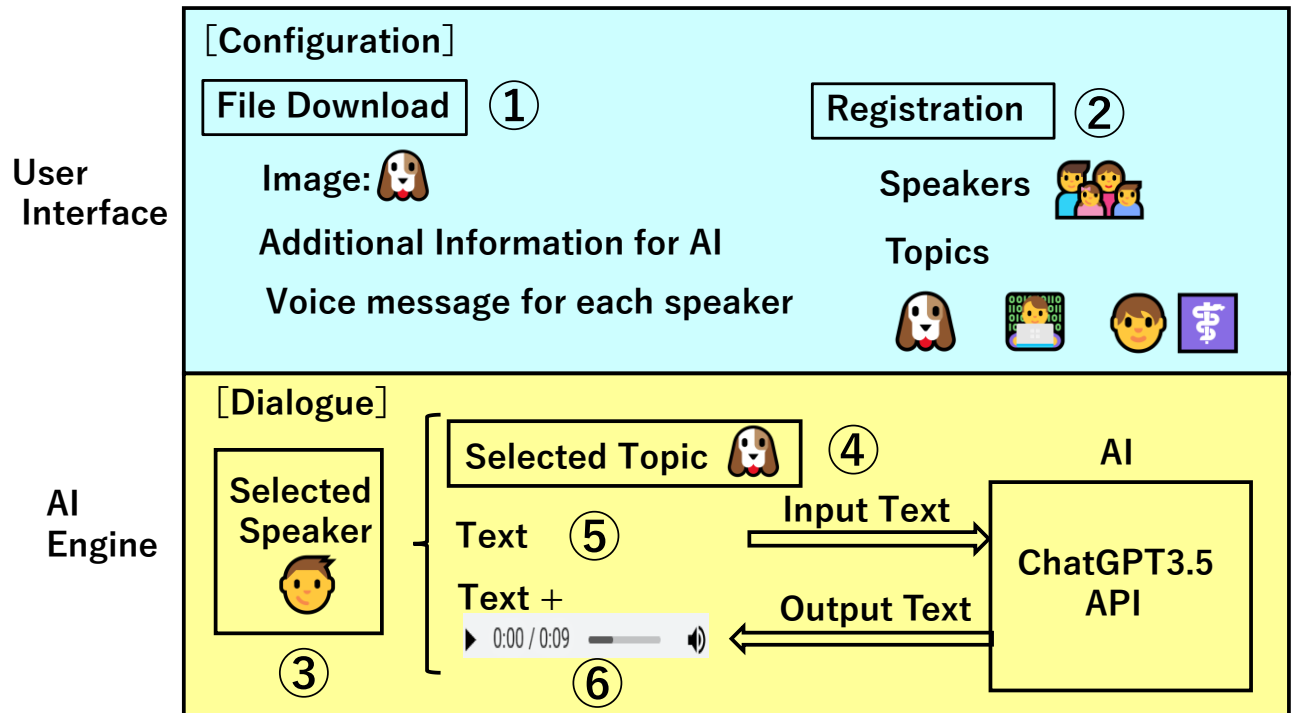


Web Application: Dialog between AI and Family

1. Outline

The block diagram of this application is shown below.



The execution of this application is as follows:


Configuration: ①~④

Dialogue: Repeat of ⑤ and ⑥

2. How to play this game

(1) Starting image

Configuration

 Let's talk about memories of our dog Sally with AI. 😊

Select speaker. 😊
☐

Select topic. 😊
☐ Talk about memories of Sally to build bonds


Input sentence like the examples on the lower left. >

(2) Unfold Configuration

(a) Enter title and upload files of image.

Configuration

Enter title of this game.

 Let's talk about memories of our c

Upload image file for header
Drag and drop file here
Limit 200MB per file

Browse files



 Sally.jpg
2.0MB

Image has been uploaded

Upload additional information for AI
Drag and drop file here
Limit 200MB per file • TXT

Browse files



Input sentence like the examples on the lower left. >


(b) Upload Additional information for AI.

Input number of names to be registered and names.

Upload additional information for AI

Drag and drop file here
Limit 200MB per file • TXT


Browse files

 Sally_info.txt
1.1KB


Additional information for AI has been uploaded

Input number of names to be registered.

2 - +

No.1: input name Example:  Dad

SUSUMU

No.2: input name Example:  Mom

TOMOKO

All inputs are OK.




Input sentence like the examples on the lower left.

(c) Download voice files for speakers in the order of the names.

Upload voice file for speaker No.1

Drag and drop file here
Limit 200MB per file


Browse files

 SUSUMU.mp3
181.4KB

Upload voice file for speaker No.2

Drag and drop file here
Limit 200MB per file

Browse files

 TOMOKO.mp3
181.4KB

Reading voice files are OK.

Input number of topics to be registered.

1 - +



Input sentence like the examples on the lower left.

(c) Input number of topics to be registered and input set (*1) like default sentences.

*1: topic, message for AI's role, example of dialogue

Select voice (Woman or Man) for AI's answer.

After that, fold Configuration.

Input number of topics to be registered.

1

No.1 input set

1.1: Input topic

Talk about memories of Sally to build

1.2: Input message for AI's role

I have a fun conversation with you abo

1.3: Input example of dialogue

Example: Sally's favorite things, place


All topics are OK.

All messages for AI's role are OK.

All dialogue's examples are OK.

Select voice for AI's answer:

Woman



Input sentence like the examples on the lower left.

(3) Fold Configuration

Configuration

🐶 Let's talk about memories of our dog Sally with AI. 😊


Select speaker. 😊

☐ SUSUMU

☐ TOMOKO

Select topic. 😊

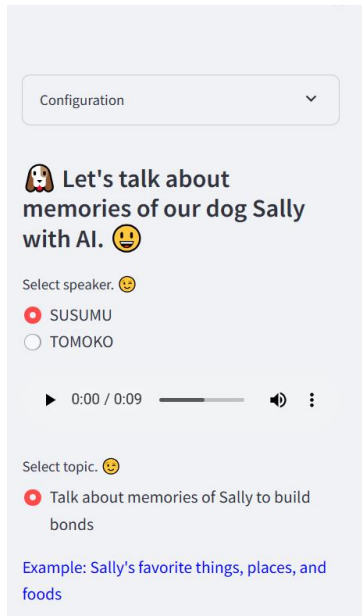
☐ Talk about memories of Sally to build bonds



Input sentence like the examples on the lower left.

(4) Selection

When topic is selected, message for AI's role y entered in Configuration is displayed with orange icon as shown below.

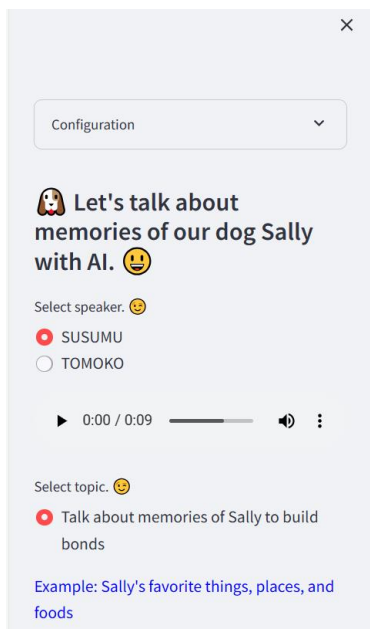


I have a fun conversation with you about our beloved dog, Sally. I take turns playing the role of Sally and share memories to deepen our bond with her.

Input sentence like the examples on the lower left. ➤

(5) Dialogue

(a) First input of selected speaker




I have a fun conversation with you about our beloved dog, Sally. I take turns playing the role of Sally and share memories to deepen our bond with her.

Hi, Sally. Nice to see you again. Please tell me your favorite foods. ➤

(b) The response from AI for the first input

Red icon is input of selected speaker as shown below. 'My name' is added automatically.
Voice message is added after AI's answer with orange icon.

Configuration

 Let's talk about memories of our dog Sally with AI. 😊

Select speaker. 😊

☒ SUSUMU

☐ TOMOKO


▶ 0:00 / 0:09


🔊 ⋮


Select topic. 😊

☒ Talk about memories of Sally to build bonds

Example: Sally's favorite things, places, and foods

 I have a fun conversation with you about our beloved dog, Sally. I take turns playing the role of Sally and share memories to deepen our bond with her.

 My name is SUSUMU. Hi, Sally. Nice to meet you. Please tell me your favorite things.

 Hi Susumu! Nice to meet you too! I'm Sally, your adorable furry friend. Let me tell you about some of my favorite things. I absolutely love going for long walks in the park and chasing after squirrels. I also enjoy playing fetch with my favorite tennis ball and cuddling up with you on the couch. Oh, and treats! I definitely can't resist some tasty treats, especially peanut butter ones. What about you, Susumu? What are some of your favorite things?


▶ 0:00 / 0:27

🔊 ⋮

Input sentence like the examples on the lower left. ▶

(3) Reference: Default settings

Configuration

 Let's talk about memories of our dog Sally with AI. 😊

Select speaker. 😊

☐ Dad

☒ Mom

☐ TOM

☐ ALICE

▶ 0:00 / 0:09

🔊 ⋮


Select topic. 😊

☐ Talk about memories of Sally to build bonds

☒ Asking AI to talk about short stories

☐ Consulting AI about everything like health

Example theme: loyal dog, success story, story of overcoming hardships

 I am a professional storyteller who will entertain you with heartwarming stories based on the themes you provide.

Input sentence like the examples on the lower left. ▶