

Logistic Regression

Random

Forest

Cloud based
(VertexAI)

83%

7%

10%

1%


97%


2%


3%

3%

94%















Predicted



Negative

Neutrai

Positives

Negative

Neutrai

Positives

91%

3%

5%

2%


97%


2%


4%

4%

92%


















Negative

Neutrai

Positives

Confusion matrix

Logistic Regression

Vertex AI